

Джоанна Коста, Мелані Вільямс

Англійська мова

(6-й рік навчання)

Підручник для 6 класу закладів загальної середньої освіти (з аудіосупроводом)



Ukrainian Edition

> Видавництво «Лінгвіст» Київ – 2023





CONTENTS

0	Get started	6
1	Sports and games	10
2	This is my day	14
CUL	TURE The Paralympic Games	
	and the Ukrainian Paralympic Champions	18
3	Great sounds	20
4	It was awesome!	24
LIF	ESKILLS Collaboration: Reaching agreement	28
REV	VIEW 1	30
5	Moments in history	32
6	What a great job!	36
CUL	TURE Saturday jobs	40
7	An exciting trip	42
8	Favourite places	46
LIF	E SKILLS Physical well-being: Safety at home	50
REV	IEW 2	52
9	Clothes and fashion	54
10	Buying things	58
CUL	TURE Shopping	62
11	Eating out	64
12	The latest technology	68
LIF	E SKILLS ICT literacy: Writing a blog	72
REV	VIEW 3	74
13	Healthy bodies	76
14	Getting around town	80
CUL	TURE Ukraine Natural Attractions	84
15	Mysteries in nature	86
16	Amazing animals	90
LIF	E SKILLS Social responsibility: Protecting animals	94
REV	/IEW 4	96
17	What are you watching?	98
18	Magazines and books	102
CUL	TURE British TV around the world	106
19	School can be fun!	108
20	Families	112
LIF	E SKILLS Emotional skills: Being a good friend	116
REV	VIEW 5	118
Ext	tra activities	120
Vo	cabulary list	123
Gra	ammar reference and practice	133
Lis	t of irregular verbs	158


WELCOME TO PREPARE

LEARN ABOUT THE FEATURES IN YOUR NEW STUDENT'S BOOK!

PRONUNCIATION

Practise and improve your pronunciation





PREPARE TO WRITE

Prepare, plan and check your writing

TALKING POINTS

Say what you think about the topic in the unit



teenagers like you



CULTURE

Learn about the culture of English-speaking countries and the wider world


VIDEO


Watch interesting documentaries about the culture topics



LIFE SKILLS

Develop important skills that you can use in your daily life





PROJECT

Work together to create something fun and expand your learning

REVIEW

Check your progress



VOCABULARY

Things in the classroom

1 Match the words in the box to the letters A-P in the photo. Then listen, check and repeat.

board door exercise book bag chair coat computer map pencil case pen poster rubber ruler teacher textbook window

GRAMMAR

Verb be

1 What colour is each thing? In pairs, ask and answer the questions.

A: It's blue and white.

B: *Is it the coat?*

A: Yes, it is.

I am he/she/it is you/we/they are

there is | there are

- **2** Look at the photo and read the sentences. Say *yes* or *no*.
 - 1 There are five students in the classroom.
 - **2** There's a red pencil case on the table.
 - **3** There's a blue bag on a chair.

- 4 There's a computer near the window.
- **5** There's a poster on the wall.
- **6** There's a bag on the floor.

Look at the photo. Listen to and answer the questions. Use the phrases below.

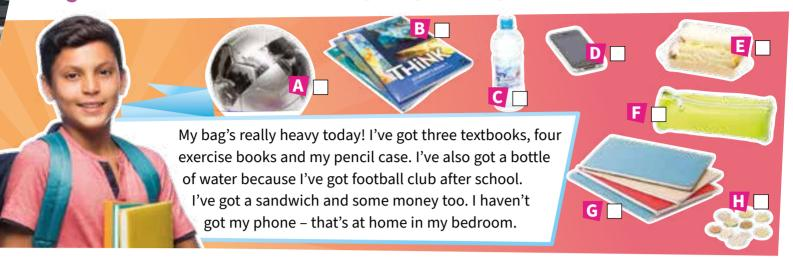
Yes, there is. Yes, there are. No, there isn't. No, there aren't.

4 In pairs, student A, look around your classroom for 60 seconds, and then close your eyes. Student B, ask questions about the classroom.

Is there a green bag under my desk?

Yes, there is. / No, there isn't.

Read what Simon says. Tick (\checkmark) the things he's got in his bag.



6	In pai	s, ask and	d answer the	questions.	Tell the	class about a	partner
~ .		-,		90.000.0			

A: What have you got in your bag today?

A: Have you got a/an/any in your bag today?

B: *I've got* _____...

B: Yes, I have. / No, I haven't.

>>> GRAMMAR REFERENCE AND PRACTICE PAGE 133

SPEAKING

PRONUNCIATION The alphabet

Listen and repeat.

Bb Cc Dd Ee Ff Gg Hh Ii Jj Kk Ll Mm Nn Oo Pp Qq Rr Ss Tt Uu Vv Ww Xx Yy

 $^{(1)}_{04}$ 2 In pairs, read out the names of the letters and complete the table with the letters that sound the same. Two columns have no additional letters! Listen and check.

Α	В	F	I	0	U	R
Н	С					

Complete questions 1–6 with the words in the box. Then match the questions to answers a-f.

borrow	mean	page	repeat	say	spell	
1 I'm sorry, o	can you _	tha	t, please?		a B-E	E-C-A-U-S-E.
2 How do yo	ou	_bonjour ir	n English?		b Sui	re, here you are.
3 What	are w	e on?			c Wit	th your partner.
4 How do yo	ou	'because'	?		d 1 sa	nid, 'please do Exercise 3'.
5 Can I	your r	uler?			e 19,	I think.
6 What does	in pairs	??			f He	llo.

VOCABULARY

Numbers

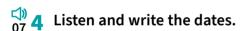
- Listen and repeat.
 - 2 Listen and choose the numbers you hear.

a 25 75 39 **d** 14 16 40 **b** 13 19 30 70 e 17 90 c 41 61 91 **f** 15 50 80

Dates

3 Say the months in the correct order.





When we **say** dates, we **say** the and of: My birthday is on **the** ninth **of** June. When we **write** dates, we don't write the or of: My birthday is on 9th June.

1 1st March

In pairs, compare your answers. Say the dates.

- 5 In small groups, ask and answer the questions.
 - When / your birthday?
 - What / today's date?
 - When / your mum's/dad's birthday?

Write the dates of all the students in your group.







can

Match the photos A-H to the words in the box.

draw a car make a cake play tennis ride a bike run 5 km speak three languages stand on your head swim underwater

In pairs, ask and answer about the activities in Ex. 1.

A: Can you play tennis? B: Yes, I can.

A: Can you swim underwater? B: No, I can't.

Now ask around the class. How many people can ... swim underwater? speak three languages? ride a bike? play tennis? draw a car?

Present simple

- 3 Read about the students and answer the questions. Use complete sentences.
 - 1 Does Bohdan like music?
 - 2 How many brothers has Jason got?
 - 3 What sport does Millie like?
 - 4 Where does Bohdan want to go?
 - 5 What does Jason do every day?
 - **6** When does Millie go shopping?
- 4 Work with a partner. Ask and answer the questions. Then tell the class.
 - **0** / do sports every day?
 - A: Do you do sports every day?
 - **B:** Yes, I do. I play tennis after school every day.
 - 1 What kind of music / like?
 - 2 / like travelling?
 - **3** / play football at school?
 - 4 / like swimming?
 - 5 What / favourite food?
- >>> GRAMMAR REFERENCE AND PRACTICE PAGE 134



















Hi, my name's Bohdan.

I've got a brother and a sister. I like music and I love travelling. I want to go to China.



Hello, I'm Jason.

I haven't got any brothers or sisters. I like all sports and I play football every day.



Hello, my name's Millie.

I like swimming and I often go shopping with my sister on Saturday. I love sweets, but I don't like ice cream.

SPEAKING

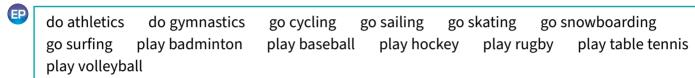
- 1 Write questions to find out about your partner's ...
 - age

address

- phone number
- brothers and sisters
- favourite pop star
- favourite school subject

In pairs, ask and answer the questions. Write sentences about a partner.

SPORTS AND GAMES ABOUT YOU VOCABULARY AND READING Sports ABOUT YOU Do you like basketball, football or tennis? Which sport do you prefer? Do you play any sports?



- **2** In pairs, ask and answer the questions.
 - 1 Which of the sports do you do in teams? Which do you do alone?
 - 2 Which of the sports can you do both in teams and alone?
 - 3 Which of these sports do you do? Which of them do you prefer?
- PRONUNCIATION /ei/ and /ai/
 - Put the words into the correct column. Listen and check. Then repeat.

b<u>a</u>seball b<u>i</u>ke fly pl<u>ay</u> r<u>i</u>ding sk<u>a</u>ting

/eɪ/ s <u>ai</u> ling	/aɪ/ cycling

- 4 Read the blogs on pages 10–11. Who does their sport every week? Who can't do their sport where they live? Then answer the questions.
 - 1 What does Sophie do at the weekend?
 - 2 What does Sophie want to do at the university?
- 3 Where does Ben prefer to be?
- 4 Why does Ben go snowboarding every day?
- 5 What does 'goofy-foot' mean?

TEENBLOG: SPORT

Post about you and your sport here.



It's fun!

My sport is ... rugby! That's me in the photo. People think that rugby is for boys, but that's not true. More than 18,000 women and girls play rugby in England. My team always plays a match on Saturday or Sunday, and I usually go to practice games three times a week. It's hard

work, but it's never boring! I'm 14 and I play for the U15s. That's the team for players under the age of 15. When I'm older, I want to go to the rugby summer camp at Loughborough University. My favourite player, Fran Matthews, went there and now she plays for the England national rugby team.

Posted by Sophie White

GRAMMAR

Adverbs of frequency

We use **the present simple** to talk about things we do often or every day. *I go* snowboarding every day.

1 Look at these examples from the blogs. The adverbs of frequency are in red.

My team **always** plays a match on Saturday or Sunday. It's **never** boring. I **sometimes** go snowboarding with Mum. I **often** go out with my little sister. It's **usually** quiet.

- 2 Answer the questions. Then choose the correct words to complete the rules.
 - 1 Which sentences in Exercise 1 have a present simple verb?
 - 2 Which sentences in Exercise 1 have the verb be?
- 3 Read the examples and choose the correct words to complete the rules.

Dmytro doesn't usually go snowboarding with his dad. Do you sometimes play volleyball with friends? Is rugby often dangerous? Football isn't always boring!

- >>> GRAMMAR REFERENCE AND PRACTICE PAGE 134
- 4 Put the adverbs in the right place to complete the sentences.
 - 1 I play hockey at school on Fridays. (usually)
 - 2 Sophie is tired after rugby matches. (often)
- 3 People don't go sailing in teams. (always)
- 4 Do you go cycling? (often)

the verb be.

- 5 Put the words in order to make sentences and questions.
- **②** 1 welcome / are / in / our / club / always / you
 - 2 Mondays / do / on / athletics / never / we
- 3 skating / she / go / usually / does / ?

Put the words in red in the right place.

In sentences with the verb be, we put

the adverb of frequency before / after the verb.

the adverb of frequency before / after the verb.

In sentences with the **present simple**, we put

In negatives and questions with the **present**

In negatives and questions with the **verb** be,

we put the adverb of frequency before / after

simple, we put the adverb of frequency

before / after the main verb.

0%

- 4 cycling / on / Fridays / sometimes / Tom / goes
- 6 How often do you do the sports in Ex. 1 on page 10?
- 7 In pairs, ask and answer the questions.
 - 1 What sports do you do? How often?
 - 2 How often do you watch sports on TV?
- 3 How often do you go to watch sports?
- 4 Who are your favourite sports stars?

Goofy-foot or regular?

I love the snow and the mountains. I feel at home there. I live in a city and there is no snow here, but in the holidays, I always go to the mountains with my family. I sometimes go snowboarding with mum, but I often go with my little sister and other young people. Mum usually skis with my dad, and my sister and I like spending more time in the snow than they

do. It's usually quiet. When we're in the mountains, I go snowboarding every day and I'm getting really good. I often think about the future – I want to be a famous snowboarder one day, like Max Parrot. Oh, and I'm goofy-foot – that means I put my right foot at the front of the board.

Posted by Ben James

100%

READING

- Look at the photos of the sports and games. What can you see?
- Read the three texts and match them to the photos.



SPORTS!

1 CYCLE-BALL

This sport is like football on bikes. There are two teams. Each team has usually got two players. The bikes don't have any brakes to stop them. Players in each team try to hit the ball into the goal. They can use their bike or their heads to do this. The ball is quite heavy - it weighs half a kilogram. The winning team is the team with the most goals at the end of the game.

2 GILLI-DANDA

This is an ancient sport from India. The players use two things: one long stick, called a danda and a short egg-shaped bat, called a *qilli*. There are two teams. One player puts the *gilli* on the ground inside a small circle and hits it into the air with the danda. Then the player hits the *qilli* again and runs to touch a spot outside the circle to get a point.





3 OCTOPUSH

The sport is also called *underwater hockey*. There are two teams. Each team has got six players. Players swim underwater to play this game. They use small sticks and a puck. The puck is a little like a flat ball. It's heavy and weighs about a kilogram. Players try to push the puck along the bottom of a swimming pool into the other team's goal. The winning team is the team with the most goals at the end of the match.

Read the three texts again. Are the sentences right (\checkmark) or wrong (x)?

- 1 There are always two players in a cycle-ball team.
- 2 Cycle-ball players can't hit the ball with their hands.
- 3 The ball in cycle-ball is small and light.
- 4 Gilli-danda comes from India.
- **5** Players use a small ball in *gilli-danda*.
- **6** Sticks and bats in *gilli-danda* are the same size.
- 7 People play octopush in teams.
- 8 Players in octopush hit the ball, or puck, with their hands.
- 9 Players in octopush swim underwater to play their game.

TALKING POINTS

Which of these sports do you want to try? Do you have any sports like these in your country?

12

VOCABULARY Sports equipment

Match the photos A-E to the words in the box.



bat ball board racket stick



Listen and check. Then repeat.

 $\stackrel{\text{(1)}}{\sim}$ Complete the table with the sports in the box. Some sports can go in more than one column. Listen and check. Then repeat.

> badminton baseball basketball cycle-ball cycling football gilli-danda hockey octopush rugby running sailing skating snowboarding surfing swimming table tennis volleyball tennis



3 Complete the information with the sports words in Ex. 1.

TABLE TENNIS

- 1 One _____ for each player.
- 2 One small, light _____ for the game.

BASEBALL

- **3** One _____ for each team.
- 4 One small, hard _____ for the game.

BADMINTON

5 One for each player.

OCTOPUSH

- 6 One small _____ for each player.
- 7 One heavy puck, like a flat _____ for the game.


LISTENING

- 1 Look at the photo of the sport. Match the words 1-2 to A and B in the photo.
 - 1 handle 2 net
- 2 Listen to an interview with a boy about his unusual sport. What's the name of the sport?
- 1) 3 Listen again, and choose the correct words.
 - 1 There are four / six players in each team.
 - 2 There are six / eight handles on the ball.
- 3 Players throw / give the ball to each other.

4 Players throw / put the ball in the net to score.

SPEAKING

- 1 Think of a sport. Choose one from this unit or another sport that you know. In pairs, take turns to ask and answer the questions.
 - 1 Do people do this sport inside or outside?
 - 2 Is the sport on or under water?
 - 3 Is this sport on snow?
 - **4** What things do people need to do this sport?
- **5** Do people play this sport in your country?
- 6 What do you like about this sport?
- 7 Who are some of the famous players of this sport?
- Try and guess the sport.



THIS IS MY DAY

ABOUT YOU

What time does your alarm go off on a school day? What do you do in the morning before you go to school?







MY MORNING ROUTINE

11,345 views

1k 🖤

Share **☆**



Maddie's mad life FOLLOW

VOCABULARY



LISTENING

Daily routines

15 Match the photos to the phrases in the box. Listen and check.

Then repeat.

brush your hair check your messages have breakfast clean your teeth get dressed leave the house prepare your school bag put on your shoes tidy your room wake up

- 2 Listen to Maddie talking about her morning routine. Number the photos in the order that you hear them.
- Can you remember Maddie's routine? Complete the sentences with the times in the box. You don't need to use all the times. Listen again and check.

6.00	6.30	6.45	6.50	7.00	7.10	7.15
7.30	7.40	8.00	8.10			

- 1 My alarm goes off at _____.
- 2 I get up at ____.
- 3 I clean my teeth at _____.
- 4 I get dressed at _____.
- **5** I prepare my school bag at .
- **6** I put my shoes on and leave home at .
- In pairs or small groups, talk about your morning routine.







GRAMMAR

Present continuous and present simple

1 Look at the examples from the listening. Write *simple* or *continuous*. Complete the rules with the underlined words.

Present	Present				
<u>Today</u> , I'm talking about my morning routine.	I <u>never</u> have a shower in the morning.				
I'm having cereal with fruit today.	I <u>always</u> check my messages in the morning.				
At the moment, I'm wearing my favourite T-shirt.	I <u>sometimes</u> have toast and butter.				
I'm leaving the house <u>now</u> .	I <u>usually</u> <mark>wear</mark> my uniform.				
I'm not wearing my uniform today.	I don't <u>usually</u> have a shower in the morning				
We often use the present simple with words like	and				
We often use the present continuous with words	like , and .				

- >>> GRAMMAR REFERENCE AND PRACTICE PAGE 135
- 2 Complete the sentences with the correct tense of the verbs in brackets.
 - 0 I 'm shopping (shop) at the moment. I can't talk.
 1 My mum always _____ (cook) nice food.
 2 I _____ (stay) at home today. I _____ (not go) to school.
 3 It's five o'clock now and I _____ (watch) TV with my sister.
 4 What time _____ your dad usually _____ (get up) on Sundays?
 5 It's OK, Jack _____ (not sleep) at the moment. You can go and talk to him.
- Correct the mistakes in the sentences.
- **O** My cousin gets married today. is getting
 - 1 How are you? I write to you to give some news.
 - **2** What do you do at the moment?

- 3 My brother are not going swimming every day.
- 4 My mum is only working in the mornings.
- 5 We usually are eating a big lunch on Sunday.
- 4 Make sentences with the present simple and present continuous. Use usually and today or at the moment.
 - 1 have a sandwich for lunch / spaghetti
- 3 get up at seven o'clock / eight o'clock
- 2 play football on Saturday / play tennis
- 4 have a shower / have a bath
- 5 Put the words in order to make questions. Then match the questions to the correct answer. In pairs, ask and answer the questions.
 - 1 your / the / moment / friend / what / doing / is / at /?
 a 10 p.m.
 bed / do / go / you / what / usually / to / time /?
 b I walk.
 - 3 school / do / get / home / how / from / you /? c She's sleeping.
 - 4 day / do / every / get / at / same / up / the / time / you /? d Yes, I do.
- 6 In pairs, Student A, mime an activity in the box. Student B, guess what it is.

catch a bus check your messages do some homework go to sleep paint a picture play football prepare lunch put on your coat take a photo

B: Are you putting on your sunglasses? **A:** No **B:** Are you taking a photo?

Student A, when Student B guesses the activity, give more information:

A: I go to a photography club every Friday. It starts at 7 p.m. I go there by bus.



READING

1 Read the texts. Who starts school the earliest?

Tell us about your day...

Three young people from around the world describe a typical school day

A Onni – Finland

I get up at 8.00 a.m. For breakfast I have cereal and milk, with orange juice. After breakfast, I meet my friend, and we go to school together on the metro. Some days school starts at 9.00 but on other days at 10.00. We don't wear a uniform, and we call our teachers by their first names. We all get a free lunch at school - meat or fish with vegetables for the main course and fruit

> for dessert. School usually finishes at 2.45, and after that, I go to music lessons or drama club. I have a **snack** in the evening before bed.

B Diego – Mexico

I wake up at 6.00 a.m., have a shower and put on my uniform. My breakfast is coffee, with bread and cheese or avocado. At 7.00 a.m., it's time to go to school. Sometimes I walk, but often my mum drives me. Classes begin at 8.00 and finish at 2.30. After that, I have my art class. I have lunch at about 3.00, and then I do my homework. I do it till 6.00 or 7.00. After that, I go on the internet or watch TV with my family. I have dinner at about 8.00.

Aban - Ghana

My mother wakes me and my sister up at 5.00 a.m. I water the plants in the garden, and my sister prepares the food for the evening meal. Then we put on our school uniforms and brush our teeth. We leave the house at 6.30 and buy breakfast on our way to school. Lessons are from 7.30 to 2.30 p.m. Lunch is at school today, it's rice and tomatoes. I like it, but my sister doesn't! After school I have my football class, and in the evening I watch TV before bed.

Read the texts again. For each question, say Onni, Diego or Aban.

- 1 Who says he uses the computer in the evening?
- 2 Who can choose what he wears to school?
- 3 Who doesn't have breakfast at home?
- 4 Who goes to school by car?

- **5** Who does sport after school?
- 6 Who has a hot drink in the morning?

TALKING POINTS

Whose school day is like yours or different? Was any of the information surprising to you?

VOCABULARY

Food

1 Look at the texts and find these words.

- **0** This is the first meal of the day. *breakfast*
- 1 This is sweet food after the main meal.
- 2 You have this when you don't need a big meal.
- 3 You have this meal in the middle of the day.
- 4 This is a drink made from fruit.
- 5 This is the last meal of the day.
- 6 This is the largest or most important part of the meal.



${\stackrel{\triangleleft 0}{18}}$ 2 Match the photos to the words in the box. Listen and check.



avocado bread cabbage cereal cucumber fish fruit hot chocolate iam mango pasta toast tomatoes rice vegetables yoghurt



- 3 Think of ten more food words. In pairs, compare your words. Then ask and answer these questions.
 - 1 What's your favourite food? What don't you like?
 - 2 What do you have for breakfast?

3 What time do you have dinner? What do you eat?

tips to help

4 What snacks do you have every day?



PRONUNCIATION The sound /ə/

Listen and repeat.

breakfast dinner vegetables

Listen and repeat. Circle the /ə/ sound in each word.
One word has two /ə/ sounds. Which word is it?
banana chocolate cucumber pasta
salad tomato yoghurt

LISTENING

- 1 Read the poster. What do you think of these tips?
- Listen to the radio show. You will hear a woman asking six students about getting up in the morning. Match each student to the correct tip. There is an extra tip.

Student 1 – Tip C Student 2 – Tip Student 3 – Tip Student 4 – Tip Student 5 – Tip Student 6 – Tip

Listen again and check. In groups, discuss the questions.

- 1 Which of the tips do you think are /aren't useful?
- 2 Can you think of other tips for getting up in the morning?
- 3 Is getting up in the morning easy or difficult for you?

WRITING



PREPARE TO WRITE

A paragraph about your routine

GET READY Read the texts in Ex. 1 on page 16 again and find all the examples of *and*, *but*, *or*.

Choose the correct words.

- 1 We don't get chocolate *or* / *but* crisps at school.
- 2 I walk to school but / or brother gets the bus.
- 3 I eat lots of fruit and / or drink lots of water.
- 4 I like staying up late *but / and* I can't do that during the week.
- 5 I don't like carrots *or / but* tomatoes.



PLAN Make notes about what you do and eat on a typical school day.

WRITE Write a paragraph about it. Look at your notes and the reading texts for ideas. Use *and*, *but* and *or* in your paragraph.

REVIEW In pairs, read your own text and your partner's. Check for mistakes. Give your partner two ideas to make their text better.

CULTURE

THE PARALYMPIC GAMES AND THE UKRAINIAN PARALYMPIC CHAMPIONS

- 1 In pairs, discuss the questions with your partner.
 - 1 What's the difference between Olympic and Paralympic Games?
 - 2 Did you watch the Winter Paralympic Games 2022? Where was it held?
- 2 Read the text in boxes 1-6 and match them to the sports in the photos. Say sitting volleyball or wheelchair rugby.
- Read the texts again and complete the table.

	Sitting volleyball	Wheelchair rugby
Where do you play?	1	2
What do they need?	a ball and a	wheelchairs and a ⁴
How many players are there in a team?	5	6
How many players from each team are on the court?	7	8

- 4 Find the words highlighted in the text and choose the correct meanings, a or b.
 - 1 medal
 - **a** a type of ball **b** a prize in a sports competition
 - 2 wheelchair
 - a something people use when they can't walk
 - **b** something people use to stand on
 - 3 court
 - **a** a place with seats **b** an area for games
 - 4 player
 - **a** a person in a wheelchair **b** a person playing a game
 - 5 goal line
 - a a line you pass to get points
 - **b** the number of players in a team

FACTFILE The Paralympic Games

The International Paralympic Committee website (www.paralympic.org) tells us these facts:

First official Paralympic Games: 1960. They were held in Rome, Italy and there was a special opening and closing ceremony.

Number of sports: Around 25

Celebrated: Every two years. There are Summer Games and Winter Games.

Paralympic SPORTS

The Paralympic Games take place every two years. There are Winter Games and Summer Games. Athletes with physical disabilities from different countries compete for gold, silver and bronze medals.

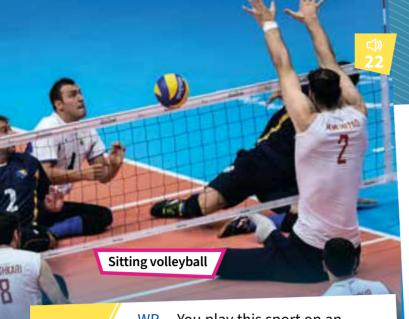
The Paralympic Games have a lot of different competitions for a lot of different sports. There are 22 sports in the Summer Games and five sports in the Winter Games.

Here's a description of two popular sports played in the Paralympic Games.



INTERESTING FACT!

2022 Winter Paralympics medal table
Country Gold Silver Bronze Total
1 China 18 20 23 61



<u>WR</u> You play this sport on an indoor court. Players are in wheelchairs. They need a ball. They pass the ball from one person to another.

You play this sport on a court inside. Players sit on the floor. They need a net and a ball. Teams need to hit the ball over the net in three turns using their arms.

2

Each team has six players on the court. Each team is on a different side of the net.

There are 12 players on a team, but there are only four players on the court for each team at one time. For a goal, the team carries the ball over the opposite team's line and two wheels need to cross the line.



The net is lower than in the Olympic version. In the Olympic version, the players stand.

The indoor court is smaller than in the game played outside. It is the same size as a basketball court. The goal lines are at the far ends of the court.



TALKING POINTS

Which sport do you like best – sitting volleyball or wheelchair rugby. Why?

Listen to an interview with Martha Dirksen about a Paralympic sport. What sport does she do?







- (1) 6 Listen again and answer the questions.
 - 1 How old is Martha?
 - 2 Where is the court?
 - 3 What does she want to be in one day?
 - 4 What has her sports hero got?
 - 5 Where is David Wagner from?
 - 6 Does Martha play tennis on Tuesdays?
 - 7 Does Martha rest at weekends?

PROJECT

An interview

Imagine you work for a radio station. In pairs, write interview questions to ask a Ukrainian Paralympic athlete.

- Find out:
 - · Their name
 - · What sport they do
 - How many medals they have
 - How to succeed in this sport
- Write three questions you can ask the athlete.
- Find information on a Paralympic athlete.

Answer the questions.

· Tell the class what you found out.



(D) 01 NOW WATCH THE CULTURE VIDEO

GREAT SOUNDS



ABOUT YOU

D 02 Watch the video. Ask and answer the questions.

When do you listen to music?

Where do you listen to music?

Do you listen to music alone or with friends?

Can you play any musical instruments? Which one(s)?







LISTENING

Music

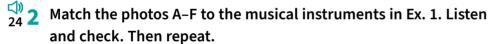
1 Look at the words in the box. Complete the table.



classical music drums electric guitar hip-hop jazz keyboard opera piano pop rap rock saxophone sopilka soul violin

Types of music

Musical instruments



- Listen to the different types of music. Match them to the types of music in Ex. 1.
 - What types of music do you think the people are playing in the photos?
 - 5 Choose the correct word to complete the sentences.
 - 1 You usually need a lot of different instruments for *classical music / pop* and the pieces of music are often quite long.
 - 2 People sometimes use sticks when they play the keyboard / drums.
 - **3** There are different singers in *jazz / an opera*. It's a bit like a play with music and singing.
 - 4 In rap / rock, the artists don't really sing the words; they speak them.
 - **5** You put the *sopilka / violin* to your mouth to play it.
 - **6** A piano / an electric guitar is quite easy to carry around.
- Listen to Jason and Mia talking about music and musical instruments. Who can play:
 - 1 the saxophone?

- 3 the keyboard?
- **2** the electric guitar?
- 4 the piano?









- $\frac{1}{26}$ Listen again. Are the sentences right (\checkmark) or wrong (x)?
 - **0** Mia likes the new album a lot. ✓
 - 1 Mia often listens to jazz at home.
 - 2 Jason likes opera.

- 3 Jason's sister plays in a rock group.
- 4 Jason thinks the violin is easy to play.
- **5** Mia likes the drums.

GRAMMAR

like, don't like, hate, love + -ing

- 1 Put the words in bold on the correct place (a-d).
 - 1 I don't like listening to opera.
 - 2 She likes playing classical music.

- 3 I hate playing the violin.
- 4 I love listening to rap.



- Listen and check. Then repeat.
- >>> GRAMMAR REFERENCE AND PRACTICE PAGE 137
- 2 Look at the examples in the table. How does the verb change in the -ing form?

help → helping	write → writing	run → running

Complete the table with the -ing form of these verbs in the correct columns.

choose	drive	get	learn	make	practise	ride	sing	sit	swim	win

- 3 Choose the correct words to complete the sentences.
 - 1 | like / hate rock. It's too loud.
 - 2 She *doesn't like / loves* playing the piano. She prefers the saxophone.
 - 3 My mum loves / hates listening to opera. She often goes to watch it.
 - 4 Lots of people like / don't like hip-hop, but I think it's great.
- Complete the sentences with the correct form of the verbs.
- **O** On Sundays, I like having lunch with my family. (have)
 - 1 My dad likes _____ the news online. (read)
 - 2 I really love _____ football with my brother. (play)
 - 3 I love _____ to my friends' houses to play computer games. (go)
 - **4** Everyone in our class likes English. (learn)
 - **5** Do you like _____ to music when you are doing your homework? (listen)
- 5 In pairs, ask and answer the questions.
 - 1 Do you listen to music?
 - **2** What's your favourite type of music?
 - **3** Who are your favourite musicians and what instruments do they play?
- 4 What's your favorite instrument?
- **5** Can students learn to play instruments at your school? Which ones?

READING

- 1 Look at the photos. In pairs, ask and answer the questions.
 - 1 Is it easy to become a famous musician?
 - 2 How do people start in the music business?
 - 3 How can the internet help people to become musicians?
- Read the article quickly and match 1-3 to A-C.

STARTING IN THE MUSIC BUSINESS

DO YOU WANT TO PLAY IN A BAND, OR BECOME A FAMOUS SINGER OR SONGWRITER?



- 1 I'm a singer-songwriter. I give concerts at a local club. Everyone likes listening to my music and wants to buy a CD. What can I do next? Pete
- 2 Hi, I play in a band with some friends from school. The others aren't serious about music, but I am. Help! Do I stay with the band or find other musicians to play with? Shona
- 3 I'm 15 and a rapper. I record my songs and put them online. I get lots of hits! But I live in the countryside and there are no gigs here. It's too far for me to travel to the city. What can I do to become famous? Spark

Why not make a music video too? Then it doesn't matter where you live. Ask your parents or someone from school if it's okay, and they can show you how to do it. Then you can upload the video to a social network like YouTube or Instagram. That's how Shawn Mendes became famous!

□ 28

- You already write and perform your own songs. Great! Next step: record an album using computer software and post it online. You don't need a record deal. College courses are a really useful way to learn how to do this and can give you other ideas too. Ask at your school.
- Music is an important part of your life. Stay with your friends for the moment but think about going to a music school. These schools teach music and everything you need to know about becoming a musician. Talk to your parents about it. Good luck!
- ? Are the sentences right (\checkmark) or wrong (x)?
 - 1 Pete sells CDs of his songs at his concerts.
 - 2 Pete needs to make an album with a record company.
 - 3 Shona is more interested in music than her friends are.
 - 4 Shona needs to change schools soon.
 - **5** Spark lives a long way from the city.
 - 6 Spark doesn't need to perform live for people to hear his music.



TALKING POINTS

Are any of your friends musicians? Do any of your friends upload their music to the internet?

Do you like listening to music on the internet? Which sites do you prefer?

22

1 Complete the sentences with the correct form of the words in the box.

-		
4	Е	В
v	5	
_		

become a singer become famous give a concert go on tour make a music video play in a band record an album teach music

- **1** My dad can help me _____. Then I can upload it to Youtube.
- **2** My sister is a famous classical musician. She in our town every summer.
- **3** Amy can't play an instrument, but she has a very good voice. She wants to _____.
- **4** Andy plays the drums well. He _____ with his friends on Saturdays at the music club.
- **5** We've got ten new songs and they're really good. Let's _____.
- **6** I really want to _____ one day and be on TV and play at big festivals.
- **7** My mum plays lots of instruments, and she at our school.
- 8 When bands _____, they play concerts almost every night in lots of different places.
- **2** Read the article again. In pairs, answer the questions in your own words.
 - O Pete: 'What can I do next?'

I think you can record an album and play it to your friends.

- 1 Shona: 'Do I stay with the band or find other musicians to play with?'
- 2 Spark: 'How can I become famous?'

LISTENING



PRONUNCIATION Email addresses, phone numbers and names

For @ we say 'at'. For . we say 'dot'. For two letters (bb) we say 'double (b)'.

For two numbers (77) we say 'double (seven)'. For the number 0 we say 'oh'.

🐧 📘 In pairs, practise. Listen and check. Then repeat.

1 Say this email address: 2 Say this phone number: 0451 256 337

school@musicpopcloud.com

3 Spell this name: Joanna

- 2 In pairs, take it in turns.
 - 1 Say your email address. 3 Spell your mother's or your father's first name.
 - **2** Say your phone number.

Listen to the conversation. Shona is talking to her friend Emma about the music school. Complete the notes. Listen again and check.

SPEAKING

- 1 In pairs, take turns to ask and answer the questions.
 - 1 Do you like different kinds of music? What are they?
 - **2** Do you like different musical instruments? Which ones?
 - **3** Which of these different types of music do you like best?
 - 4 Which instrument would you like to play?

Music lessons are in the ¹
School lessons are in the ²
Name of Music School: 3
Phone number: 4
Head's name: Ms ⁵
Email address: 6





VOCABULARY



Share your ideas with your classmates.

What do you do to have fun with family and friends?

LISTENING

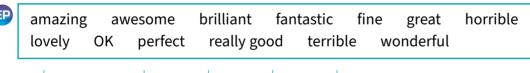
Adjectives

- 1 Look at the photos. Where are the people and what are they doing?
- 2 Listen and match the conversations to the photos.

Conversation 1	Conversation 2	Conversation 3
Conversation 4	Conversation 5	Conversation 6

- Listen again. How did the speakers feel about their experiences?

 Complete row A of the table with the conversation numbers.
- Now complete row B of the table with the adjectives in the box. Listen and check. Then repeat.



			85	
Α	Conversation			1
В	Adjectives	 		amazing
				<u></u>

- 5 Choose the correct words to complete the conversations. In pairs, practise the conversations. Then make some new conversations together.
 - **0** A: I'm not in the basketball team anymore.**B:** Oh no! That's *terrible* / *fantastic*!
 - 1 A: I've got a new mobile phone.B: Wow! That's fine / brilliant!
 - 2 A: My sister's getting married. B: That's great / OK!

- **3 A:** Look at my lunch! **B:** That's *horrible / excellent* don't eat it!
- **4 A:** Are you enjoying the film? **B:** It's *OK | lovely*. It's not great.
- 5 A: I got top marks in my test.B: That's wonderful / terrible, well done.



Past simple of be

Look at the examples.

Positive

I was at my sister's wedding. We were at a barbecue near the beach.

All the bands were fantastic.

Negative

The weather wasn't great. You weren't in class.

Questions and short answers

Where were you last night? How was the food?

Were you at the football match? Yes, I was. Was it fun? No, it wasn't.

Now choose the correct words in the box to complete the rules about the past simple of *be*.

1 We use	with I/he/she/it.
2 We use	with you/we/they.
3 We add	to was/were to make negative sentences.
4 We put	before the subject to make questions.

was were n't

>>> GRAMMAR REFERENCE AND PRACTICE PAGE 138

- **7** Choose the correct words to complete the sentences.
 - 1 My school lunch was / were nice yesterday.
 - 2 My brothers was / were late home this evening.
 - **3** That TV programme wasn't / weren't very good!
- **4** We wasn't / weren't too tired after our walk.
- **5** What was / were the time when you got home?
- 6 How many people was / were on the trip?
- **?** Correct the mistakes in the sentences.
- 1 All my friends was here on Saturday.
 - 2 I like your new shoes! Are they expensive?
- **3** Yesterday I were at a friend's house.
- 4 That is an awesome party last night!
- Complete the conversation with was / wasn't, were / weren't.

Suzy:	Hi, Max. Where	o were	you yester	rday
	afternoon? You	J ¹	at school.	
Max:	Oh hi Suzy. No	, ²	1 ³	at a big
	athletics comp	etition a	at the city :	sports
	club.			
Suzv:	Really? 4	it fun?		

Max:	Yes, it 5	It ⁶	amazing! I ⁷	
	the winner o	f the 800 r	m race!	
Suzy:	Fantastic! 8	your	parents there?	
Max:	No, they ⁹		at work.	
	But my broth	ner 11	there with his	
	video camera	a, so it 12	fine!	

9

PRONUNCIATION was / were

Listen to some sentences from the conversation and repeat them.

Now practise the conversation with your partner. Take turns to close your book and see if you can remember it.

- 6 Complete the questions with the words in the box. Then answer them.
 - 1 _____your dinner like last night?
- **3** _____ you in this class last year?
- 2 _____your friend late this morning?
- **4** your last haircut?

Was Were What was When was

Write three more questions to ask your partner. Tell the rest of the class the answers.

25

READING

1 Read the reviews of the activity days. Three of the reviews have four stars and one has five stars. Which one do you think has five stars?

LATEST

□) 34



Fantastic!

upset about that. **Liam**

I'm really interested in cars, so this was an amazing day for me. I still can't believe that my first driving experience was in a Lamborghini and an Aston Martin! I've got a video of the whole thing. I'm glad about that, because on the day there's no time to look at the cars properly. As soon as you finish, the next driver gets in. I was a bit

I was very surprised to get this activity day for my birthday, but indoor skydiving was awesome! I can't wait to go again. Before the activity, there are lots of hand signals to learn, so you can communicate when you're flying in the wind tunnel. You can't speak in there! At first, I was worried about forgetting them, but it was fine. Jade

- Read the texts again and answer the questions with a phrase or short answer.
 - 1 What does Liam like a lot?
 - 2 What wasn't Liam able to do on his activity day?
 - 3 Was Jade's activity day a present?
 - 4 What was Khrystyna's favourite part of the day?
 - **5** Were the photos cheap?
 - 6 Was Mia nervous after flying in a helicopter?



TALKING POINTS

Would you like to do an activity day? What presents do you get for your birthday? What do you give other people?

Amazing trip!

This was my first time in a helicopter, and I was quite nervous. I wasn't sure I wanted to do it. But there was no need to be afraid in fact. I was sorry when it was over! I was in the front seat and the view was fantastic. The only problem was that we were back on the ground after only ten minutes. **Mia**

Really special!

What a brilliant afternoon! First, there was a talk about the history of chocolate. Then it was time for the best bit – making and decorating our own chocolates! The teachers were lovely and happy to help with any problems. There were photos to buy afterwards, but they were really expensive. I was angry about that. Khrystyna

VOCABULARY

Emotions

1 Look at the texts. Find and <u>underline</u> the words in the box. Match some of them to the emojis.



afraid glad happy interested surprised upset worried angry nervous sorry

- **?** Choose the correct words to complete the sentences.
 - 1 I'm so sorry / afraid you're not feeling well!
 - **2** My little brother's crying. He's upset / glad.
- **3** I'm painting now, and I'm really happy / surprised.
- 4 I'm really glad / angry you're here! I missed.

LISTENING

- 1 Read questions 1–5 and look at the pictures. What can you see in them?
- Listen to five short conversations. Choose the correct picture (A, B or C).
 - 1 What was Bella happy with at the party?



2 Where is Kyle's ticket?



5 Where was the girl on Saturday?





4 How much was the boy's T-shirt?





WRITING



PREPARE TO WRITE

A description of a party

GET READY Read the text and answer these questions. Whose party was it? Where was it? What time was it? What food was at the party?

I was at my best friend's birthday party last month. Her name's Isabella and the party was at her house on 12th May, from 6 p.m. to 9 p.m. It was a really big party. All her friends and family were there, and we were so excited about it. There was lots of food – pizza, salad and, of course, cake! It was all really nice. Isabella was nervous before the party, but she was fine when everyone was there. It was a really brilliant evening!

Now find all the adjectives. Which describe the party and the food, and which describe how the people felt?

Put the adjectives in the correct place.

- 1 There was some food at the party. (nice)
- 2 There were lots of people. (happy)
- 3 This is music! (terrible)
- 4 Jake is a dancer. (brilliant)

PLAN Make notes about a party you were at. Use the questions in *Get ready* to help you.

WRITE Write a paragraph about the party.

IMPROVE In pairs, read each other's stories. Check for mistakes. Give your partner two ideas to make their paragraph better. Use your partner's advice and rewrite your paragraph.

LIFE SKILLS COLLABORATION

LIFE SKILLS

Reaching agreement

USEFUL LANGUAGE

I agree.

I think a CD is a better

idea than a book.

I disagree D

How about a

basketball shirt?

I have a better idea.

REACHING AGREEMENT

A G	READENT Read the sentences. Answer the questions. Let's agree to disagree.	 For two people to agree, you need to: listen carefully give your opinions calmly and clearly try to understand the other person's ideas before you decide what to do.
	We can find a 'win–win' solution.	
	1 What do you think the sentences mean?2 Which sentence do you prefer? Why?	3 When do you need to make decisions? For example, think about doing a class project or going to an event.
2	Do you ever disagree with friends about these an agreement?	things? How do you reach
	What to do at the weekend	What to buy a friend for their birthday
3	Read the problems on Danny's page quickly are the correct replies. Do you have any problems	
4	Read the texts again. Which person/people has	s/have these problems?
	Which person/people1 has/have a problem with a family member?2 has/have a problem at school?	3 hasn't/haven't got a lot of time?4 wants/want to go to the cinema?
5	Complete the sentences with the highlighted v	vords from the texts.
	 1 I don't with the things my friend does in class. She doesn't listen to the teacher. 2 Do you agree or with the idea? 3 I hope you the film. 	 4 Can you give me some? 5 I'm I can't go to the cinema 6 Maybe you don't agree. In that, you can make your own plans.
⁾⁾ 6	Listen to Lola, Oscar and Daisy talking. What a	re they planning?
•	a They are making plans to go to the cinema.b They are making plans for a surprise party.	c They are making plans to study for their maths exam together.
⁾⁾ 7	Listen again and complete the sentences.	
-	1 Lola thinks it's a good idea to get a2 Oscar thinks it's a better idea to get a	3 Michael loves4 Oscar wants to

28

R Are the sentences in the *Useful language*

or making suggestions (S)?

box used for agreeing (A), disagreeing (D)



Send me your problems and I can give my advice.

Dear Danny.

I want to go to see a film tonight, but my best friend wants to play basketball. We always play basketball and I'm bored! What can I do? Regards, **Bored Best Friend**

It's important for you and your sister to agree because you haven't got a lot of time. Make a list of good things about each present to help you decide. Then go shopping and choose the present together. Try to find a win-win solution. Enjoy shopping and happy birthday to your brother! **Danny**

Dear Danny.

I have a problem. My best friend is often not nice to our maths teacher. She doesn't listen, she never does her homework and she says bad things about the teacher. I tell her to stop, but she gets angry with me. What can I do? Thanks for your help.

Unhappy Friend

Dear

This is often a problem with friends and family. You can talk to your friend and ask to do something different, or you can talk to your friend about how you feel. Maybe agree to disagree. In that case, go to the cinema alone or with another friend.

Good luck! **Danny**



Dear Danny,

It's my brother's birthday at the weekend. My sister wants to buy him a T-shirt, but I want to buy him a book. We have only £15 and only one day to go shopping. What do you think? **Birthday Brother**



I think it's a good idea to talk to your friend and tell her to stop. You can tell her that it's important to be good in class and that you don't like what she's doing. Is she finding maths difficult? Does your friend need help studying? Listen carefully to your friend to help her. Enjoy your lessons at school!

Good luck! Danny



Planning a surprise party

In small groups, plan a party to surprise a friend.

- · Think about:
 - · who the party is for
 - when the party is
 - where the party is
 - what food and drink you want
 - what you need to do
 - what you need to buy
 - what music to play
 - what activities you can do at the party
- Design an invitation for your party.
- Present your invitation to the class.



TALKING POINTS

How about YOU? Are you organising a party for someone? Do you normally buy presents for your friends? Do you and your friends always agree? What do you do then?

REVIEW 1 UNITS 1-4

VOCABULARY

1 Match the sports equipment words to the photos. Then match the equipment to the sports in the box.



baseball basketball hockey rugby table tennis tennis volleyball

Put the words into the correct column.

Food	
Music	
Sport	

athletics cheese classical music cold meat cycling dessert cereal fish gymnastics keyboard dinner drums fruit hip-hop jazz juice opera piano rice rock sailing saxophone pop rap snowboarding sopilka soul tomatoes vegetables violin

- 3 Complete the missing word in each sentence.
 - 1 I want to m____ a music video with my dad.
 - 2 He likes cooking a ____. He doesn't like cooking with other people.
 - 3 That's a f____idea. I think it's really good.
 - **4** My sister is u_____ because she is sick.
- **5** Bands go on t____ when they make a new album.
- 6 That's b_____ news about the tennis match. Great!
- 7 I always get d_____ before breakfast.
- 8 My brother doesn't like exams. He gets very n____.

GRAMMAR

- 1 Choose the correct words to complete the sentences 1-4. Then correct
- - 1 I sing / am singing in the school hall on Fridays.
 - **2** The film *was / were* very exciting.
 - **3** I usually *stay / stay* usually at home.
 - **4** That *is / was* a very good barbecue last Sunday.
- **5** I go often with my friends to the cinema.
- **6** How are you? I write to give you some news.
- **7** The weather amazing last month.
- 8 I like go to school because I like my teachers.
- 2 Put the words in order to make questions. Then match the questions to the answers. Complete the answers with the verb in the correct tense.
 - 1 making / what / you / are /?
 - 2 play / you / Tuesday / do / tennis / every /?
 - **a** Yes, I am. I _____ (do) my maths. It's really difficult!
 - **b** No, he's with his friends. They (watch) a film at Tom's house.

- 3 your / you / now / are / doing / homework /?
- 4 your / brother / playing / now / football / is /?
- c Yes, I do, and I often _____ (play) on Saturdays as well. □
- d I _____ (make) my breakfast. Iusually ____ (have) bread, but today I ____ (have) a bowl of cereal with fruit.

LISTENING

- Listen to five short conversations. Choose the correct picture.
 - 1 What time do they agree to meet?







2 Which instrument does Mona need to practise tonight?







3 What is Finley's brother doing?







□ 39

READING

- 1 Read the text and answer the questions.
 - 1 Which country does the game come from?
 - 2 How old is the game?
 - 3 How many players are there in the game?
 - 4 What do the players hit the ball with?
 - **5** What two things in *tamburello* are like the game of tennis?

SPEAKING

- 1 Put the words in order to make questions.
 - 1 name / your / what's /?
 - 2 you / where / live / do /?
 - 3 old / you / how / are /?
 - 4 favourite / what's / sport / your /?
- 2 In pairs, talk about music. Take turns to speak.
 - What kind of music do you listen to?
 - When do you listen to music?
 - Who is your favourite singer / band?
 - Tell me something about your singer / band.

4 Where were they in the morning?







5 What does the girl want to have for dinner?







Tamburello

Tamburello is a sport from the north of Italy. It is a very old sport. The first games were in the 16th century. Players can play the game inside or outside.

It's a team sport and there are usually three players in each team. Players hit the small tennis ball to players in the other team. But they don't use bats or rackets to hit the ball. They use tambourines. Have a look at the photo. Yes, the players have got tambourines in their hands. The Italian word for tambourine is tamburello. That's how the sport gets its name.

A player in one team hits the ball over the line to players in the other team.

A player in the other team hits it back.

When a player doesn't hit the ball or when the ball goes too far, the other team wins a point. There are four points in each game. That's the same as the points in tennis.

When players play a match, they usually play 13 games.

5

MOMENTS IN HISTORY



ABOUT YOU

VOCABULARY

AND

READING

What famous people do you know from history? Why are they still famous today? When and where were they born?

Historical events

- 1 Look at the photos in the quiz. Can you name any of these people? Do you know, or can you guess, why they are famous?
- 2 Match the photos to the quiz questions. Then complete
- the quiz questions with the words in the box.
- In pairs, do the quiz. Choose A, B or C. Listen and check.

climbed crossed
opened painted played
published received
recorded ruled travelled

4 In pairs, Student A, name a photo. Student B, say what happened.
Student A: Photo J Student B: Princess Olha ruled.

Women in history





A the 9th century.



Marie Curie _____ the Nobel
Prize in chemistry

A in December 1911.

B in December 1995.

C in December 1950.

The first American woman, Sally Ride, _____ into space

A on 12th August 1961.

B on 3rd April 1962.

© on 16th June 1963.

Amelia Earhart _____ the Atlantic Ocean, alone, by plane

A in 1932.

B in 1941.

C in 1950.

Junko Tabei _____ Mount Everest

A on 16th May 1975.

B on 5th April 1977.

C on 12th May 1980.



Frida Kahlo _____ her self-portrait with parrots

A in 1920. **B** in 1935.

C in 1941.

7 Serena Williams

her first match at Wimbledon

A in 1996. **B** in 1998.

C in 2000.

Coco Chanel her first shop in Deauville, France

A in the 18th century.

B in the 19th century.

C in the 20th century.

J. K. Rowling her first Harry Potter book

A in March 1985.

B in June 1997.

C in July 2004.

10 Ella Fitzgerald her first song

A in 1928.

B in 1930.

C in 1936.







Dates with in and on

1 Look at the answers to the quiz again. Complete the rules for in and on.

We use *in / on* for the date and the day. 12th August 1961 / Tuesday.

We use in / on for months, years and centuries. January / _____2004 / ____ the 20th century.

In pairs, test your partner.

A: In 1998

B: Serena Williams played her first match at Wimbledon.

Past simple: regular verbs

Read the sentences. Look at the letters in red. What do we add to the verbs to make the past tense?

Ada Lovelace completed the first computer program in 1842. NASA's Curiosity Mars Rover landed on Mars on 6th August 2012.

Look at the verbs in the table. Write the past simple forms of the verbs in the box in the correct column.

clean	comple	ete co	ok copy
enjoy	finish	help	invite
join	paint	phone	plan
play	prefer	study	want

	change →	_	_	_
cleaned				

- GRAMMAR REFERENCE AND PRACTICE PAGE 139
- 5 Complete the sentences with the past simple form of the verbs and in / on.

1 I _____ (cook) dinner ____ Sunday.

3 My dad _____ (play) tennis ____ June 1988.

2 My mum _____ (study) history _____ 2001.

4 She (invite) us to her party 8th May.



PRONUNCIATION Past simple -ed

- ${}^{())}_{41}$ 6 Listen to the -ed sounds. Sometimes we add another syllable when we say the -ed and sometimes we don't.
 - Put the verbs from the box in Ex. 4 into the correct column. Listen, check and repeat.

finished: ed is NOT an extra syllable

waited: ed IS an extra syllable

- 7 Choose the correct verb forms.
- **1** She watches / watched TV and likes playing on the computer.
 - 2 We really want / wanted to go to skiing last week, but there wasn't any snow.
- Make six sentences about you using the past simple and in or on. Use the words in the box to help you.

- 3 I really enjoy / enjoyed the weekend. I don't want to go home tomorrow.
- 4 I need / needed a new coat. Can we go shopping this afternoon?

climb dance finish complete cross visit join open paint record reveal

READING

- 1 Look at the photos.
 - What do you know about London today? How was it different in the 17th century? Discuss your ideas with your partner.
- Read the article and check your ideas from Exercise 1. Match the four photos A-D to paragraphs 1-4.
- 3 Choose the correct word to complete the sentences about the Great Fire of London.
 - 1 London is bigger / smaller today than it was in the 17th century.
 - 2 The fire started in a bread shop early on Saturday morning / Sunday morning.
 - 3 A lot of people lived in houses made of wood / stone.
 - 4 The houses burned quickly / slowly.
 - **5** 5th September was the *first | last* day of the fire.
 - 6 The Tower of London is more than / less than 350 years old.
 - 7 St Paul's Cathedral is a(n) new / old stone building.

Great Fire

Saturday 1st September 1666 was a normal day in London. The city was smaller than it is today, but the little shops were busy and there were lots of people in the streets.

Just after midnight that night, something happened in a bread shop in Pudding Lane to change everything. A small fire started in the building. Most people lived in small houses in those days. These houses were very close to each other. The floors at the bottom of the houses were made of stone, but the rest of the houses were made of wood. The fire moved first to the houses and shops on each side of the bread shop, jumping from roof to roof. The buildings started to burn, and the fire travelled quickly from house to house, from shop to shop and from street to street. The fire moved very fast through the buildings and burned for three days, from Sunday 2nd until Wednesday 5th September.

3 After the fire, the buildings made of wood were not there anymore, but many churches and the famous castle, the Tower of London, were still there because they were made of stone.

So the people of London decided to make new buildings of stone. You can still see many of those stone buildings from after the fire in London today. One of the most famous is a church. It's called St Paul's Cathedral.







Match the words in the box to the meanings.



castle	cathedr	al ceili	ng ch	ıurch	floor
palace	roof	square	stairs	statı	ue

- 1 This is on the top of a building and keeps out the sun and the rain.
- 2 This is a large house where rich or important people can live.
- **3** This is a model of a person / animal, made of wood / stone.
- 4 This is a very large building that Christians use.
- **2** Complete the table with the words from Ex. 1.

Places / things in a city	Parts of buildings

? Add other words that you know to the table.

- **5** These are steps to move up and down in a building.
- 6 This is an open space in the centre of a town.
- 7 We walk on this part of a room.
- 8 This old stone building has large walls and towers.
- **9** This part of a room is above our heads.

made of stone or wood? Why?



TALKING POINTS

Which of the places or things in a city in Ex. 1 are in your town?
Which buildings are made of stone / wood?
Which do you think is better, a building

LISTENING



Dave Brown is talking to Janet about a moment in history she remembers. What moment does Janet remember?

- Listen again. Are the sentences right (\checkmark) or wrong (x)?
 - 1 Janet lived with her family in a house in Manchester.
 - 2 There were computers but no mobile phones in the 1960s.
 - **3** Black and white televisions only show black and white pictures.
 - 4 Janet's dad telephoned the shop to buy a colour television.
 - **5** The first programme they watched in colour was sport.



SPEAKING

- 1 Work in small groups. The Great Fire of London was an important moment in British history. Think of/find out about an important moment in the history of your country. Talk about it and prepare a presentation.
 - What's the important moment?
 - · When was it?

- · What happened?
- Why was it important?
- **2** Tell the class about your moment in history.

A: Our important moment from history is _____.

B: It happened on (date) in (place).

A: These are some of the things that happened. There was ... **B:** It was an important moment because ...

3 In your groups, draw a timeline and put your events on the timeline.

WHAT A GREAT JOB!



ABOUT YOU

© 03 Watch the video and answer the questions about you.

What job do you want to do when you're older? Why? What job don't you want to do? Why not?



AND

READING

Jobs

45 1 Match the photos A-P to the words in the box. Listen and check. Then repeat.

> actor artist cook dentist engineer factory worker farmer manager mechanic photographer pilot model nurse police officer shop assistant sports coach

Choose five of the jobs and say what the person does. In groups, say your sentences and see if the students can guess the job.

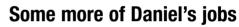
A: This person helps you when you want to buy something.

B: *Is it a shop assistant?*

weeks, states, different jobs

When Daniel Seddiqui was 26, he travelled around the USA for a year. He visited all 50 states and worked for a week in each one. He didn't use buses or planes – he travelled by car from job to job. He earned money for every job he did, but hotels were too expensive for him. He usually stayed in his boss's home, or with one of the other workers. 'People were very good to me,' says Daniel. 'They looked after me really well.'

But why did Daniel do this? And did he enjoy it? 'Yes, I did! I wanted to travel and learn about my country, he says. 'And I wanted to try lots of different jobs.'



📜 Wedding planner, Las Vegas

Mechanic, Detroit

Factory worker, Pennsylvania

Oil engineer, Texas

Cheesemaker, Wisconsin

Sugar maker, Vermont

Fisherman, Maine

⊲) 47

Things weren't always easy for Daniel. In week 7, he worked as a farmer in Nebraska. 'The days were long, and I got really dirty,' he says. In week 38, he was a cook in a fish restaurant in Maryland. 'That was really hard! Often I didn't even have time to get a drink of water.'

Other jobs were fun. He worked at a theme park in Florida and as a model in North Carolina. He was a football coach in Alabama. In Alaska, he was a photographer. 'That was great. Alaska is a very beautiful place,' says Daniel.



In groups, look at the adjectives in the box. Say which jobs they apply to.

boring difficult easy fun interesting

PRONUNCIATION Three-syllable words

4 Listen and repeat the words. Then put them into the correct column.

afternoon	assistant	difficult	engineer	expensive
interesting	manager	mechanic	underst	and

000 000 000 assistant afternoon

5 Look at the title of the article and the photo. What do you think the article is about? Read it once to check your ideas. In pairs, answer the questions.

Which jobs from Exercise 1 did Daniel do? Where did he do them?

Why do you think he chose those jobs? Would you like to do any of these jobs?

GRAMMAR

Past simple: negatives and questions

Look at the examples in the table and complete the rules with did / didn't.

Negatives	Questions	Short answers
He didn't use buses or planes. I didn't even have time to get a drink of water.	Why did Daniel do this? Did he enjoy it?	Yes, he did. No, he didn't.

We use	and th	e main verb in the infinitive in negative sentences.
We use	and th	e main verb in the infinitive in questions.
We use	or	and leave out the main verb in short answers.

GRAMMAR REFERENCE AND PRACTICE PAGE 140

- Match the questions to the answers.
 - 1 How did Daniel travel from job to job?
 - 2 Did Daniel like being a farmer in Nebraska?
 - 3 Did Daniel work at a theme park in Florida?
 - 4 What did Daniel do in Alaska?

- **a** He worked as a photographer.
- **b** By car.
- c No, he didn't.
- **d** Yes, he did.
- **3** Tick (✓) the sentences that are true for you.
 - 1 I finished my homework at 6 p.m. last night.
 - 2 I cooked the dinner on Saturday.

- 3 I climbed a mountain during my last holiday.
- 4 I watched a film on TV last night.
- Find and correct the mistakes with the past simple.
- **O** 1 Did you enjoyed yourself on holiday?
 - 2 Tom don't talk to me for very long at the party.
- **3** I don't want to go to my class yesterday.
- **4** Did you remembered my birthday?
- Make questions. Then ask and answer with a partner.
 - 1 / play any sport last week?
 - 2 / visit anywhere interesting last month?
 - 3 Which school clubs / join last year?

- 4 / answer a question in your last lesson?
- 5 What date / start school this year?
- 6 When / last travel to another country?

READING

1 Read the article quickly. Where did Nina and Julia do work experience?

STUDENTS AT WORK!

Nina and Julia are 14 years old and go to school in London. But they weren't at school last week – they were doing work experience. This is when young people spend a few days doing a job. They don't earn money, but they work hard and learn about the world of work. Nina's job was in a café and Julia worked for a TV company. We asked them to tell us all about it.



Nina: I was really happy about working in a café, because I'd like to be a cook one day. But I didn't do any cooking at all. Instead I served food and drinks to the customers, cleaned the tables and washed the floor. The café opened at 7 a.m. and closed at 6 p.m., but my working hours were 6 a.m. to 2 p.m. The staff were friendly, but we didn't have much time for talking. We were all really busy!

Julia: I worked in the office of a TV company. At first, I was upset about that. My plan was to work in a TV studio, not in an office. But the staff were all very nice to me, and I learned a lot about the business. I started at 10 a.m. and finished at 6 p.m. In the morning, I opened all the letters. Then I helped my boss with different jobs. Sometimes I answered the phone. Other times he asked me to use the computer to look for information he needed. I was often so busy that I only had ten minutes for lunch!

4 Why was Julia upset in the beginning?

5 Julia often didn't have much time to

A eat her midday meal.

B answer the phone.

C speak to her boss.

A She didn't want to work in an office.

B She didn't like the people she worked with.

C She knows nothing about the TV business.

2 For each question, choose the correct answer.

- 1 From the introduction we learn that the girlsA enjoyed their jobs.
 - **B** worked in different places.
 - **C** were sorry to go back to school.
- 2 What work did Nina want to do at the café?
 - A cleaning
- B cooking
- **C** serving food
- 3 What does Nina say about her working day?
 - A It was very long.
 - **B** It started too early.

busy

C There was a lot for her to do.

TALKING POINTS

What do you think about students doing work experience? Is it a good idea? Why? / Why not? What sort of work experience would you like to do?

VOCABULARY

Work

1 Look at the article and find the words in the

box. Then match them to sentences 1–6.

customers

·

- 1 This means you work hard and have lots to do.
- 2 These people buy things in shops or cafés.
- **3** This person tells you what to do at work.
- 4 These people work for a business.
- **5** This is a place where people work on laptops.
- 6 This means 'get money for doing work'.

38

boss

staff

office

earn

Write sentences about Julia and Nina using the words in Ex. 1. In pairs, read them. Say Right, Wrong or We don't know! to your partner's sentences.

LISTENING

- 1 Listen to Joe talking about the job he did last week. Tick (✓) the correct picture (A, B or C).
 - 0 Where did he work?



1 What did he do?



2 Listen and repeat. Work with a partner. One of you is Joe and the other is Joe's friend. Use phrases in Ex. 2 to make a conversation. 2 What time did he start?





3 How did he travel to work?



4 How did he get the job?







That's brilliant! Congratulations! Wow! Oh no! That sounds boring. Really?

A: Where did you work?

B: I worked in the museum.

A: Wow! That's brilliant.



Full stops – These are at the end of a sentence

Capital letters - Use these after a full stop. Also use them for names, days of the week and months, and for the word 'I'.

Apostrophes – These are for contractions (*I've qot*) and for possessives (*Jane's dog*).



PREPARE TO WRITE

A paragraph about work

GET READY Look at the article about Nina and Julia's work experience on page 38. Find full stops (.), capital letters (A, B, C) and apostrophes (').

Read the paragraph. Add full stops, capital letters and apostrophes.

PLAN Talk to someone you know who has a job. Ask them about what they did one day last week. Make notes using some or all of these verbs:

My friend sarahs got a job in a café in the centre of town the cafés called the silver fish on saturday, sarah started at 9.00 a.m. she cleaned the floors and served customers after that she helped the cook make soup it was really busy but sarah enjoyed the day

close enjoy finish travel open start stop use work

WRITE Write a paragraph about the person's day. Write about 50 words.

IMPROVE In pairs, read your paragraph and your partner's. Check for mistakes with punctuation.

GULTURE SATURDAY

1 Look at the photos. In pairs, discuss the questions.

- 1 What are the two jobs in the photos?
- 2 Do teenagers work for pocket money where you live? What jobs do they do?
- 3 What are some good things about being a dog-walker or doing a paper round?

FACTFILE Saturday jobs

In English-speaking countries, many teenagers have Saturday jobs.

Having a Saturday job helps teenagers:

- 🛨 plan their time
- meet new people
- ★ make some pocket money
- ★ learn new skills
- ★ learn the value of money

JOB OFFER – Saturday mornings

Do you like animals? Do you like nature? Do you like walking? Do you want to earn some pocket money? Well, dog-walking is your dream job. And we pay well.

A small, family company is looking for young people to help walk dogs.

When: 2 hours on Saturday mornings

The job: Walk 2-3 small dogs

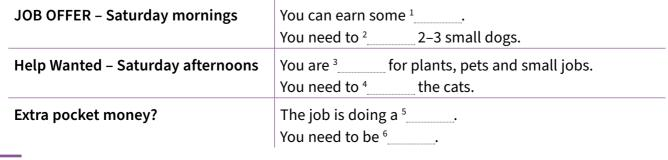
Where: Local parks

For more information,

visit our Doggie Walks website.



- Match the photos A and B to two of the job offers 1–3.
- Read the job offers in Exercise 2 again. Answer the questions.
 - 1 How many hours a week is the dog-walking job?
 - 2 Is the dog-walking job for a company?
 - **3** Where is the Saturday afternoon job?
 - 4 How can you get more information about the Saturday afternoon job?
 - 5 When is the paper round job?
 - 6 Where do you take the newspapers on the paper round?
- Complete the sentences with the **highlighted** words in the job offers in Ex. 2.





Saturday HELP afternoons

Are you free on Saturday afternoons over the school holidays? Do you want to earn some pocket money?

We are looking for a responsible person to help us at home on Saturday afternoons.

WHEN: 3–4 hours on Saturday afternoons

THE JOB:

- water house plants
- do simple garden jobs
- feed two cats
- clean bird cage
- help with small jobs around the house



For more information, send an email and tell us about you.

- $\frac{5}{52}$ 6 Listen to Olivia and her dad talking about Saturday jobs. Tick the correct answers.
 - 1 Olivia has experience doing





 $\frac{50}{52}$ Listen again. Are the sentences right (\checkmark) or wrong (x)?

- 1 Olivia wants a job on Saturday mornings.
- 2 Mrs Wilson hasn't got a garden.
- 3 Olivia sees a job offer in the newspaper.
- 4 The paper round job is in the centre of the town.
- 5 Mrs Wilson's son is a dog-walker.
- 6 Olivia walks the family dog.



TALKING POINTS

Which job would you prefer? Why?

EXTRA POCKET MONEY? DO A PAPER ROUND!

A small company is looking for young people aged 13-14 to do paper rounds.

WHEN: Monday to Saturday. 1–2 hours in the morning.

THE JOB:

- you need to take newspapers to people's homes and offices
- you need to be healthy
- it helps to have a bicycle
- you need to get up early in the morning
- you need to be responsible and leave newspapers on time

For more information about the job and the pay, send us an email and tell us about you and your experience.

2 Olivia has a on Saturday mornings.





PROJECT

A job offer

In small groups, think of Saturday jobs. Write an offer for a job on Saturday mornings or afternoons.

- Think about the following:
 - what the job is
- · number of hours
- experience
- times
- morning or afternoon
 what you need to do
- Ask other groups questions about their job offers.
- Try to find someone from the other group for your Saturday job. Is anyone in the group a good person for the job? Why? / Why not?
- Tell the class about your job and who is/are a good person.

AN EXCITING TRIP



VOCABULARY

AND

LISTENING



ABOUT YOU

Where do people in your country like to go on holiday?

Do you like busy holidays or quiet ones?

Holidays

1 Look at the photos. Match the activities to the words in the box.



buy presents do water sports lie on the beach ride a bike

go camping go sightseeing stay at a hotel take photos

- Listen and check. Then repeat.
- Listen to Callum and Lottie talking about their holidays.

 Answer the questions.
 - 1 Where did Lottie go?2 Where did Callum go?
- **3** Did they enjoy their holidays?
- Listen again and look at the photos in Ex. 1. What activities did Callum and Lottie do?
 - ▲ In groups, say what you like / don't like doing on holiday.

GRAMMAR

Past simple: irregular verbs

- 1 Read the sentences from Callum and Lottie's conversation and look at the irregular past simple forms. What verbs do they come from?
 - 1 My friend Annabel came with us. come
 - 2 We swam in the sea every day.
 - 3 We lay on the beach.
 - 4 We did lots of water sports.
 - 5 We rode our bikes.
 - 6 We got up late every day.
 - 7 We had a really good time.
 - 8 My parents gave me a new phone.
 - 9 I took hundreds of photos.
 - 10 I went to Istanbul, in Turkey.
 - 11 I saw some interesting places.
 - 12 I bought you a present.
 - 13 I only ate one sweet.
 - 14 We could walk to the beach in five minutes.



















- Close your book and listen. You will hear the irregular past tense. Say the verb it comes from.
 - 3 Complete Callum and Lottie's conversation. Use the words and phrases in the box.

	Did (x2)	didn't	get up	take	Yes, I dio	d got ı	up went		
		low was you was brillian		•		Lottie:	Of course no		late and we
	Callum:	you	early	every da	y?		you I too	-	•
4	1 A:	yersations. l	to the mo	untains f	or your ho	liday? (g	go)		
		re W you)			
		ve, aı		_	=	,			
		you But			•				
		you! A							
		you	_						Q
	B: Yes, w	ve W	'ea	great tim	ie.	Fro	m: Lee		

- Write a holiday conversation. Use the conversations in Ex. 3 and 4 for ideas.
- **6** Correct the mistakes with the past simple.
- 1 Yesterday, I go with my dad to a football competition.
 - 2 I went shopping and bough lots of presents.
 - **3** I had a party and all my friends come to my house.
 - 4 I was happy because I get a bag and a T-shirt for only £10!
 - **5** My friend gaves me some money to buy an ice cream.
- **7** Complete the email. Use the verbs in the box in the correct form.

be	buy	can	eat	go	have
love	see	stay	take	vis	sit

8 Write an email to a friend about your last holiday. Look at the text in Ex. 7 for ideas.

	2 🚹
From: Lee Subject: Holiday Plans	
Hi guys!	
I hope your holidays owere good.	
I 1a great time in New York. It was	
a special holiday for my dad's 50th birthday.	
We ² at a nice hotel called Alberto's. We	
see lots of famous places from our	
bedroom window.	
The food in New York was great. We 4	
in a different restaurant every night. My	
favourite restaurant was Chinese.	į.
We did lots of sightseeing and 5some	
interesting museums. We ⁶ to the Statue	1000
of Liberty and the Empire State Building. We	
also ⁷ a show on Broadway. Of course,	3
my mum ⁸ the large shops. She ⁹ new clothes for all of us. I ¹⁰ lots of	
photos. They're all online now – have a look!	33101
photos. They re att offine flow flave a took.	

CROSSING THE WORLD

ON A RICKSHAW TO SEE THE OLYMPICS

When Chen Guan Ming was a young man, he never travelled far from his farm in a small village in China. But now he is famous for following the Olympic Games around the world in his three-wheeled rickshaw. The story began in 2001, when he heard that the games were coming to Beijing. He left his village and cycled 90,000 km all over China, visiting 1,764 cities before finally arriving at the famous Bird's Nest Stadium. Then, he decided to travel to London for the 2012 Olympics. In 2010, he packed his things into his rickshaw and began his journey. He slept in his rickshaw and sometimes worked for food and money. Finally, he got to France, and caught a ferry to Britain. He only travels by boat or plane when there's no other choice. When he arrived in London, he met lots of tourists and told them his story. Some people didn't believe him. Then he showed them the stamps in his passport, and the photos of himself at places like the Eiffel Tower in Paris and Petronas Towers in Kuala Lumpur.

After the London Olympics, Chen left his rickshaw in the UK and caught a flight home to plan his next trip – to the Rio Olympics. In 2013, he flew back to London. He put his rickshaw on a ship to Canada, and he took a plane there. A friend paid for his flight ticket. Then, he got on his rickshaw and rode to Brazil through the US, Mexico and Central America. The journey took three years. He had an amazing time in Rio and made lots more friends.





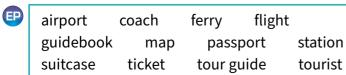
READING

- 1 Look at the title of the article and the photos.
 Which countries do you think the man visited?
 Read the article about Chen Guan Ming and answer the questions.
- 1 What was Chen's job when he was young?
- 2 How far did he cycle to get to Beijing?
- 3 When did Chen leave home to go to London?
- **4** Where did Chen go after the London Olympics?
- **2** Look at the irregular past tenses in red in the article. Write the infinitives.
- 3 Do you know about any other long journeys? Would you like to do a journey like this?

VOCABULARY

Holidays

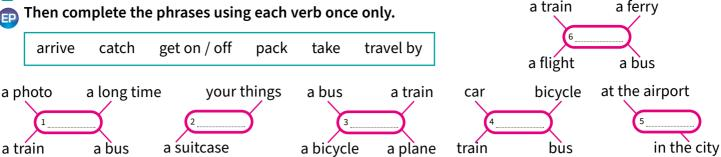
1 Match the photos A-I to the words in the box.



Listen and check. Then repeat.



- Look at the verbs in the box and find them in the article.
- Then complete the phrases using each verb once only.



- In small groups, ask and answer the questions.
 - 1 Do you have a passport?
 - 2 What do you always pack when you go on holiday?
 - 3 Are guidebooks useful?

4 How do you travel to school/the shops?

a train

5 When did you last travel on a coach/plane/ train?

PRONUNCIATION Sounds and spelling

Match the words with the same vowel sound. Listen and check. met caught plane flew coach map jou<u>r</u>ney p<u>a</u>ssport catch work phone station bought slept group

LISTENING

- $\frac{4}{59}$ Listen to Marion talking about a journey. How did she travel? Number the photos in the order you hear them. There is one extra photo that you don't need.
- Work in pairs, compare your answers. Then listen again and check. Why does Marion say It's funny ... at the end of her story?















TALKING POINTS

(D) 05 Watch the video. Ask and answer the questions with a partner.

Where did you go on your last holiday? What did you see? What did you do there? What did you eat?

SPEAKING

- Work in pairs. Tell your partner a travel story. Include this information in your story:
 - When you went
 - Where you went
 - Who you went with
 - How you travelled
 - How long your journey took

Useful words

This happened ... months/years ago.

First, we ...

Then we ...

We took a ... / We caught a ... /

We went by bus/car.

Anyway ...

FAVOURITE PLACES



ABOUT YOU

What is your bedroom like? What do you do there?



AND

READING

Bedroom furniture



 $\frac{\mathbf{a}_{0}^{"}}{60}$ **1** Match the photos A-K to the words in the box.



Listen and check. Then repeat.

armchair blanket bookshelf carpet chest of drawers cupboard curtains cushion mirror photographs lamp



PRONUNCIATION /3x/ and /ox/

Listen to the sounds /3 \mathbb{I} / and /5 \mathbb{I} /.

Look at the words in the box. Put them in the correct column in the table. Listen and check. Then repeat.

bought drawers first curtains floor furniture saw wall were work

> /31/bird /ɔː/ board curtains bought

B

- What do you have in your bedroom?
- Read. Which of the things from Ex.1 are NOT mentioned in the text.

Everyone needs a

FAVOURITE PLACE

by Rebecca Grant

oday, I want to write about my favourite place. It's by the window in my bedroom. I've got a dark red armchair and a blanket. My grandma made the blanket for me when I was little. Next to the chair is a bookshelf with my favourite books, and there's also a little chest of drawers. On top of it, there are some stones I collected from the beach. I've got a few photographs on one side of the window and a mirror on the other side. I've got curtains on my window, too. Do you have a favourite place at home? Is it in your bedroom, or in the sitting room, or somewhere else? Maybe you don't have one, but you want to make somewhere you like special. Then here are a few ideas to help you create your special place.

- Light is important in a room. Is there natural light or do you need a lamp?
- 💋 You don't need a lot of furniture. A chair or an armchair is enough. Or you can put a few large cushions on the carpet in a corner. You don't really need anything else.
- R What colours do you like around you? Use something like cushions to give colour to vour bed. Posters and blankets work well for colour too.
- Now you can collect some favourite things to put in your special place.

Remember, no one is the same, so everyone's favourite place is different. Anyone can make their place special.



- 5 Read the article again. Are the sentences right (✓) or wrong (x)?
 - **1** Rebecca has got three pieces of furniture in her favourite place.
 - 2 Rebecca's photographs are next to the mirror.
- **3** She says it's nicer to have light from a window.
- **4** She has ideas for a favourite corner without any furniture.

GRAMMAR

someone, anyone, etc.

1 Look at the table. Match the words in 1-3 to a-c.

1	everyone someone	anyone no one		everywhere somewhere			everything something	
1	hese words ar	e about	а	a place.	b a thing.	(c a person.	

- **SECOND SERVICE AND PRACTICE PAGE 142**
- **2** Look at the article again. Find seven sentences with the words in Ex. 1.
- 3 Complete the sentences 1–5 with the pronouns with *-thing*, *-one* or *-where* and the sentences 6–10 with *anything*, *everything*, *nothing* or *something*.
 - Some _____ gave me this hat. Do you like it?
 Can you think of any _____ to go today?
 I'm hungry, but there's no _____ in the fridge!
 No _____ told me that you wrote stories!
 Every in the class likes the colour blue.
- 6 Do you remember ____ about the film?7 The bookshelf is empty. There is ____ on it.
- 8 It's very dark. I can't see .
- **9** I learn new in English every day.
- **10** I don't need any help thanks. I can carry _____.
- **4** Correct the mistakes in these sentences.
- **②** 1 Please tell me anything about your holiday.
 - 2 I don't have something to do next weekend.
 - 3 You don't need to bring nothing else.
- **4** You can write everything you like.
- 5 I can't see no one.
- **6** I want to buy anything at the supermarket.
- **5** For each question, choose the correct answer.
 - Department
 Store
 NO ONE'S
 CHEAPER.

 get another one free! Today only.
- A One cushion costs the same as two.
- **B** Other shops are more expensive than Bright's.
- **C** The shop is not open today.

To: Tim
From: Jackie

I didn't hear anything from Sally about our bike ride this afternoon. Did she call you? Are we still going? Let me know.

- Why did Jackie write this email?
- A to invite Tim on a bike ride
- B to find out where Tim is today
- C to ask Tim what's happening later

Wanted

Desk lamp, 30–40 cm tall. Phone Jo any time after 6 p.m. 01632 960054

- A Jo doesn't need her desk lamp anymore.
- **B** Jo would like to buy a desk lamp from someone.
- **C** Jo can answer calls about her desk lamp during the day.

READING

- 1 Look at the photos. In pairs, discuss the questions. What do you think these three people do? What do you think their favourite places are?
- **2** Read the article. Match the photos A–C to the artists in the article. What is each artist's favourite place?





Gemma Blake, painter

Last summer, I spent four weeks on the north-west coast of Scotland in a little house by the sea. In the evenings, I sat by the open window and listened to the sound of the wind and the waves. It was wonderful. After breakfast, when I went out to paint and draw, I always had lots of ideas for pictures. Most days, I didn't see anyone except my neighbour. He was a fisherman. He really liked my work, and I sold him a drawing for his wall.

- Read the article again and answer the questions.
 - 1 What did the fisherman buy from her?
 - 2 What did Daryna learn from her grandma?
 - 3 Why and when did she move away from home?
 - 4 What does she write songs about?
 - 5 Why did Paul travel to so many countries?
 - 6 What does he do when he gets home?



TALKING POINTS

Where is your favourite place? Why? Describe it.

VOCABULARY

Free-time activities

- 1 Match the verbs in box A to the words and phrases in box B. The verbs can be used more than once.
 - A draw listen to paint play read write
 - a blog computer games a diary the drums the guitar magazines music pictures songs stories

2 Daryna Vasyliv, singer-songwriter

В

I grew up in a small town in Ukraine. My grandma took me for walks and told me everything about the animals and plants there. When I was 19, I went to music school in Dnipro. At first, I loved the big city. Then I started writing my own songs about, guess what, nature in and around my home town. So, five years ago, I moved back, and now I don't want to live anywhere else.

Paul Davidson, dancer

I started dancing when I was very young. It was hard work, but I was good, and I danced with famous companies in the USA and Europe. I didn't really have a home, so when I had enough money I bought a tiny flat in London. I love it there. The world of dance is busy and tiring, and it's great to be able to get back to my flat. I close the door, lie on my bed and listen to music.

Write eight sentences using words from box A and box B in Ex. 1.

Give your sentences to your partner and check each other's.

Everyone came to my place last night and we played computer.

LISTENING

- Listen to three teenagers, George, Abby and Jo, talking about their favourite places. Look at the photos A-C. Match the teenagers to their favourite places. Write the letters in column 1 of the table.
- Listen again. What do they like doing in their special places? Write the answers in column 2 of the table.

Geor	rge	Abby Jo
	1 Place	2 What they like doing there
George		
Abby	<u></u>	
Jo		







WRITING



PREPARE TO WRITE

A description of a favourite place

GET READY Read about Tom's favourite place. Where is it? What does he like doing there? Read again and underline *because* and *so*. Think about how Tom uses these words to join ideas in a sentence.

My favourite place is the beach. I like going there in the afternoons because all my friends go there then. I like feeling the sand under my feet, so I take off my shoes and walk along the beach. I love the sound of the birds and the sound of the sea. It's amazing!



Now join these sentences using so or because.

- 1 I'm wearing my coat it's very cold.
- 2 The bus didn't come on time, _____ we were late for school.
- 3 I was tired, I went to bed.
- 4 Sorry, I can't come this evening _____ I've got lots of homework.

PLAN Make notes about your favourite place. Where is it? Why is it special for you? What do you have there? What do you like doing there?

WRITE Write a paragraph of about 50 words about your favourite place. Use *because* and *so*.

IMPROVE In pairs, read your own paragraph and your partner's. Check for mistakes. Give your partner two ideas to make their text better. Use your partner's advice and rewrite your paragraph.

LIFE SKILLS PHYSICAL WELL-BEING

SAFETY AT HOME



LIFE SKILLS

Safety at home

What is safety at home?

- · Being careful with hot drinks or hot food
- · Taking care with broken glass
- Never leaving things on stairs
- 1 Look at the signs and answer the questions.









- 1 What do you think each sign means?
- 2 Where can you see each sign?
- 3 What does a fire extinguisher do?
- Match the photos A-G to the words 1-7.

1 lighter

4 heater


6 stairs

2 rug

5 iron

7 matches

3 knives



Talk about the things you have in your home. How can these things be dangerous?

Read the text quickly. Match the words in the box to the paragraphs. Do you follow these tips at home?

Burns Cuts Falls

SAFE



AT HOME

Homes are wonderful places. We can rest, study, play games and spend time with our friends and family in our homes, but there are dangers there too. Here are some ideas to help keep safe and happy at home.



- > Be careful in the kitchen hot food and hot drinks can burn you.
- > Cookers can be dangerous take care.
- Don't touch a hot iron or heater.
- > Be careful with matches and lighters.
- It is a good idea to keep a fire extinguisher at home.



- Don't leave books, bags, shoes or other things on the stairs.
- > Turn the light on when you use the stairs.
- **)** Don't run upstairs or downstairs.
- > Make sure rugs don't move.
- > Be careful when the floor is wet.
- > Don't stand on chairs or tables.





- Use scissors and knives carefully.
- > Be careful with broken glass or mirrors.
- **>** Don't touch sharp, metal objects.

WHAT TO DO IN AN EMERGENCY

Keep a list of emergency telephone numbers in a special place at home or on your mobile phone. Are you hurt? Ask a parent or teacher for help, or call the emergency services.



Look at the text and choose the correct answers to complete the sentences.

1	It's dangerous	to	lighters and matches	
	wrongly.			
	a touch	b use	c have	
2	Cookers get	. You	can burn yourself.	
	a cold	b hot	c fire	
3	It's a good ide	a to keep	a at home for	
	emergencies.			
	a lighter	b heater	c fire extinguishe	r

4	It's not a good ide	ea to leave	on the stairs.
	a a rug	b shoes and bo	ooks c a desk
5	Be careful! You ca	andown tl	ne stairs.
	a burn yourself	b cut yourself	c fall
6	It's dangerous to	play with	and scissors.
	a knives	b rugs	c glasses

Do you think safety is important at home

and at school? How can you make schools

Match the highlighted words in the text to the meanings.

- 1 iron
 2 heater
 b you use this on clothes
 3 rug
 c this warms the air
- **4** sharp **d** you can see yourself in this
- **5** mirror **e** this stops fires
- 6 fire extinguisher f a soft piece of material that covers the floor

676 Listen to someone talking to a class at school. Choose the correct answers.

1 Who is visiting the class?a a police officer b a firefighter

2 What are the students learning to use?a the internetb a fire extinguisher

TALKING POINTS

and homes safer?

- 7 In pairs, try to remember the answers to these questions.
 - 1 Why is it dangerous to use matches and lighters?
 - 2 What can you do with a fire extinguisher?
 - 3 Can hot soup be dangerous?
 - 4 Why do you need to be careful with cookers, irons and heaters?
 - 5 Is it a good idea to dry your clothes on heaters? Why / Why not?
 - 6 What can you leave next to the phone or on your smartphone?
- (1) Listen again and check.
- 8 Now listen again and choose the correct words.

USEFUL LANGUAGE

- 1 It's not a *good / bad* idea to use lighters and matches without adults around.
- 2 You need to *use wrongly / be careful with* hot irons.
- 3 Some heaters and cookers can burn you / put out fires.
- 4 *It's good to have | Don't keep* emergency numbers next to the phone.



In small groups, write a leaflet about safety at home.

- Choose a title for your leaflet.
- Think of some ways to stay safe at home.
- Find some pictures.
- Choose a good design.
- Put it all together.
- Present your leaflet to another group. Take turns.

REVIEW 1 UNITS 5–8

VOCABULARY

- 1 Choose the correct word to complete the sentences.
 - 1 Don't walk on the ceiling / floor. The paint is wet.
 - 2 My dad's a mechanic / farmer. He keeps sheep.
 - 3 That's a beautiful palace / statue of two children.
 - 4 I keep my diary / passport in my bag. I like to write in it every day.
 - 5 There are lots of bosses / customers in the shop today. It's very busy.
 - 6 We usually travel to London by staff / coach. It's cheaper than the train.
- 2 Match the verbs to the nouns.

cross draw join play ride stay write

a bike a blog a club a match pictures a river at a hotel

3 Match the words in the box to the sentences.

blanket building cook cupboard map office square stairs suitcase	tourists
--	----------

- 1 You can keep things in here.
- 2 You can find places in a city on this.
- 3 These are people on holiday.
- 4 Schools and houses are examples of this.
- **5** People work in this place.

- **6** This person does a job preparing food.
- 7 You can go up and down these.
- 8 You can pack your clothes in this.
- **9** This keeps you warm.
- **10** This is an open space in a town or city.

GRAMMAR

- 1 Choose the correct words to complete the sentences.
- **1** Your birthday party was great. *Do / Did* everyone have a good time?
 - 2 I went with my friends to the mountains and we *climb / climbed* the hill.
 - **3** Yesterday was my birthday and I *had | got* a computer.
 - **4** Please, can you bring *something / somewhere* to the picnic?
- Say the past simple of the verbs.
 - 1 begin 3 catch 5 give 2 buy 4 fly 6 meet
- 3 Make sentences or questions about the past.
 - 1 I / not / see / that film / last night.
 - 2 They / can / cycle / 50 km / in a day.
 - 3 you / get / an email / this morning?

- O Correct the mistakes in the sentences.
 - **5** Last summer, I went to the United States. Some days it was hot, but on others it rain.
 - **6** Today, we watched a football game, but my sister don't like it very much.
 - 7 At my party, I danced, singed and ate and drank a lot of things.
 - 8 I didn't do nothing special.
 - 7 sleep 9 ride 8 swim 10 take
 - 4 He / travel / to India / last winter.
 - 5 We / not / stay / in a hotel / in London.
 - 6 she / have / a computer / in her room?

READING

1 For each question, choose the correct answer.

1

Petra

Munich's great! Yesterday, we did some shopping after we finished sightseeing. Today, we went to a lake to do water sports. How's your holiday going?
Bella

What did Bella do first?

- A sightseeing
- **B** water sports
- C shopping
- 2 School trip to London, 26th June.
 Put your names here if you want to come.
 £25, including coach tickets and lunch.
 Please pay Miss James by 28th May.
 - A Students need to ask Miss James for information about the trip.
 - **B** Students don't need to bring anything for lunch on 26th June.
 - **C** Students don't need to pay for the school trip until 28th May.

3

Stella

Dad says there are no buses to the park today, and he can't drive me there. Can I come in your car?

Vicky

Why did Vicky write this message?

- A to say where Stella can catch the bus
- B to ask Stella for some help
- C to tell Stella how to get to the park

Hilltop Hotel. Swimming pool free for hotel guests – £5.00 for everyone else.

- A Everyone who wants to swim needs to pay £5.00.
- **B** Only hotel guests can use the swimming pool.
- C People staying here don't need to pay to swim.

Meeting – Tuesday 12.15 p.m.
Information for everyone doing work
experience next term (see school website
for a list of possible places to work)

This notice tells students

- A when they can find out about doing work experience.
- **B** about a change in the time of an important meeting.
- **C** to let the school know about their work experience plans.

6

Ethan

I'm so excited about coming camping with you and your family this weekend! Let me know if there's anything special I need to pack.

Liam

What does Liam want to know?

- A what he should bring.
- **B** where they are going.
- **C** who is coming camping.

SPEAKING

- 1 Put the words in order to make questions. In pairs, ask and answer.
 - 1 live / you / flat / house / or / a / do / in / a /?
 - 2 rooms / home / how / your / there / many / are / in /?
 - 3 big / bedroom / or / your / is / small /?
- **2** In pairs, talk about your room. Take turns to speak.

Tell me about your room.

The walls are white and the carpet is blue. There are some shelves with ...

CLOTHES AND FASHION



ABOUT YOU

What clothes do you like wearing in summer and in winter? What are your favourite clothes? Why? What colour are they?

VOCABULARY

AND

READING

Clothes

1 Match the photos of clothes A-L to the words in the box.

boots cap gloves jumper scarf socks sunglasses swimming costume swimming shorts



suit

trainers

tie

- Listen and check. Then repeat.
- 2 Look at the photos. Who is wearing pale yellow clothes
- and who is wearing bright yellow clothes?
- 3 Which clothes in Ex. 1 are:

bright red? bright blue? black and purple? pink? pale blue? pale grey? black? pale green?

- 4 Find pale and bright things in the classroom. Tell your partner.
- 5 Read the blog and match the clothes A-L in Ex. 1 to the people.
- 6 What are their best buys? Who doesn't have a best buy?
- 7 Read the blog again and answer the questions.
 - 1 When did Samuel get his boots?
 - 2 Did Megan need the jumper for her holiday?
 - 3 Why did Ed get a suit and tie?

- 4 How is Isaac's holiday different from Megan's?
- **5** Amelia bought a swimming costume. Who else got one?
- R Think back over the last months. What was your best buy? Tell a partner.



WHAT'S YOUR BEST BUY?

⊲» 70 600

Tell us about your cool clothes!

Samuel08 March 22 at 11.06

I just love clothes! My best buy last year was a pair of bright red boots. Cool! I wanted to get some like my brother's. His are green, but now I like mine best. I'm wearing them right now.

Ed14 March 22 at 13.13

Your clothes sound amazing! Mine are all so boring! Dad takes me shopping, and he buys me what *he* likes. Yuk. Last week he bought me a pale grey suit and a pale green tie for my cousin's wedding! They're just like his! Can you believe it! You're both so lucky.

Megan33 March 22 at 12.30

I got my best buy yesterday! My parents bought me warm things for my skiing holiday – socks, gloves and a scarf. Then I saw an amazing black and purple jumper with pockets. I don't really need it, but I bought it anyway.

Isaac60 March 22 at 13.25

Tell your dad it's great he wants to buy your clothes for you, but say *you* want to choose them sometimes. I got things for a holiday. I got pale blue swimming shorts and sunglasses. Oh, and black trainers – the best thing is a bright blue cap!

Amelia55 March 22 at 14.20

What great clothes – except the suit (sorry, Ed!). My sister and I always like the same clothes and our best buys last summer were swimming costumes!

Mine is pink and hers is green. They look great!

GRAMMAR

Pronouns and determiners

Complete the sentences with the pronouns be	low
---	-----

hers	his	mine	ours	theirs	yours
					<i>j</i> = 0

GRAMMAR REFERENCE AND PRACTICE PAGE 143

- **7** Find all the pronouns in the blog in Ex. 5.
- Complete the sentences with pronouns.
 - 1 Hey you two, are these caps _____? I found them under the table.
 - 2 I hate going shopping for jackets with Ed. He doesn't like pockets on _____.
 - **3** Samuel bought red boots not green ones, so I don't think those green boots are .
 - **4** Are all these ? We've got so many clothes!

Correct the mistakes in the sentences.

- 1 I think you can buy a pair of trainers like my.I like it because it colour is bright blue.
- 5 Work in small groups. Ask and answer questions about the things you have on your desk. Use these words to help you.

Determiners	Pronouns
They're my trainers.	They're <u>mine</u> .
Are they your shorts?	Are they?
It's <mark>his</mark> jumper.	It's
Are they her gloves?	Are they
It's <mark>its</mark> blanket.	-
It's our clothes blog.	It's
They're their costumes.	They're

- **5** Are these sunglasses _____? You dropped them.
- 6 Megan and Isaac both love the colour grey, so I'm sure those grey scarves are _____.
- **3** The cap isn't my. It's my brother's.
- 4 The clothes on the bed are all your.

Is this yours? Yes, it's mine. No, it isn't mine. It's his / hers / theirs. It's long and thin and it's bright green. It's a crayon and you use it to draw.

READING

- 1 Look at the photos A-E. Which item of clothing do you like? Why?
- **2** Read the article and match the photos A–E to the paragraphs 1–5.



THEY'RE MADE OF ... ?

Are you wearing a pair of leather boots? Is your jumper made of wool? Are your shorts made of cotton? Sorry, that's not cool! You need to wear clothes made of something else.

What do you do with your old tin cans? Do you recycle them? What happens to them next? Well, some people use them to make clothes. This dress is made of metal from old food cans. It looks good, but maybe it's a bit noisy when you move.

Cork comes from the outside of some trees in countries like Portugal and Spain. We usually find corks in the top of bottles, but you can use cork for other things too. Did you know you can use it to make clothes, handbags, hats and shoes? It's very popular in the big fashion houses.



What do you do with your plastic knives and forks after your picnic? Do you recycle them? Do you collect them? Some people do. In fact, they make jewellery out of them. Can you believe it? This designer has made hers into an amazing hat.

This dress won a prize in the yearly Toilet Paper Wedding Dress contest! You need a lot of toilet paper and, of course, you don't want to go out in the rain when you're wearing it.

Everyone needs shoes and lots of people drive cars. When you change your car tyres, why not use the old ones to make ... shoes! They are easy and cheap to make, and they don't look bad.

Read the article again and choose the correct answer.

The article is about:

- a what to do with old clothes and jewellery.
- **b** making things to wear out of unusual things.
- **c** how to make cheap clothes and jewellery.

Mow answer these questions.

- 1 What is the dress in photo B made of?
- 2 What can you make with cork?
- **3** What is the hat in photo A made of?
- 4 Why should you be careful when you wear the dress in photo C?
- **5** What are tyres usually used for?



TALKING POINTS

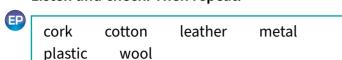
Would you like to wear any of the clothes and jewellery from the article? Why? / Why not?

What do you do with your old clothes when you don't wear them anymore?

VOCABULARY

Materials

Match the photos A-F to the words in the box.
Listen and check. Then repeat.













- 2 Read the article on page 56 again. Find the words in Ex. 1.
- 3 What other unusual things can we use to make clothes, shoes or jewellery? What are your clothes and shoes made of?

We can make shoes from plastic. My jeans and socks are made of cotton.

G

PRONUNCIATION Words beginning with /s/, /ʃ/, /tʃ/

Look at the words and think about the first sound. Put the words into the correct columns. Listen and check. Then repeat.

change	cheese	chilli	sea	shirt
shoes	shorts	socks	suit	

/s/ sick	/ʃ/ <mark>sh</mark> ower	/tʃ/ <mark>ch</mark> air

5 Now say this!

She sees six socks and seven shirts in the suit shop.

LISTENING

Listen to three people talking about their ideas for unusual things. Complete the table.

	Henry	Molly	Lauren
What is it?			
What is it made of?			

Listen again. Complete the sentence three times: once for Henry, once for Molly and once for Lauren. Choose *clothes* or *jewellery*.

Henry: It's a really good idea to make *clothes / jewellery* out of ______ because you've got when you .

Molly: It's a really good idea to make *clothes / jewellery* out of ______because

you've got _____ when you ____. **Lauren:** It's a really good idea to make *clothes / jewellery* out of _

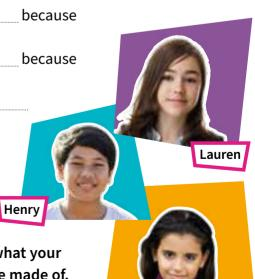
because you've got _____ when you ____.

In pairs, describe your idea for clothes made of unusual things.
It's a really good idea to

SPEAKING

1 Work in pairs. You are at a fashion show. Take turns to describe what your partner is wearing, what colour the clothes are and what they are made of.

And this is Daryna. Today he's wearing dark blue cotton trousers, bright red cotton socks and pale blue sandals made of cork. His shirt is



1 BUYING THINGS





Where do you do most of your shopping: online or in the shops? Which is better? What do you buy online and what do you buy in shops? Why?



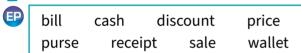
VOCABULARY

AND

READING

Buying and selling

1 Match photos A-H to the words in the box.



- Listen and check. Then repeat.
- 2 Do the shopping quiz. Do you agree with the statements? Choose yes or no for each sentence.
- 3 Now check your answers on page 120.
- 4 In pairs, discuss your answers. Which of you:
 - 1 buys more online than in the shops?
 - 2 sometimes checks the bill?
 - 3 usually shops in the sales?
 - 4 carries cash in their purse or wallet?
 - 5 never asks shop assistants anything?
 - 6 spends more on clothes than their friends?
- 5 Put the words from Ex. 1 into the correct columns.

Countable	Uncountable
nouns (C)	nouns (U)

shopper?

Choose yes or no and find out.

	The state of the s	
1	I look at the price before I buy expensive things, like some shoes.	Yes / No
2	I'm not interested in any discounts. I want to buy the best.	Yes / No
3	I make sure I keep a few receipts from my shopping.	Yes / No
4	I don't buy much in the shops, only a few things a month.	Yes / No
5	I usually buy a lot of T-shirts and tops in the sales.	Yes / No
6	I often ask the shop assistant for some advice on what to buy.	Yes / No
7	I always check the bills when I eat in cafés or restaurants.	Yes / No
8	I never have any cash in my wallet or purse. I spend money quickly.	Yes / No
9	I don't buy CDs, but I share a lot of music with my friends.	Yes / No
10	I spend a bit of time every week looking at clothes online.	Yes / No

some, any, a lot of, a few, a bit of

Read the sentences from the quiz. Then complete the rules with countable, uncountable or countable and uncountable.

I look at the price before I buy expensive things, like some shoes.

I often ask the shop assistant for some advice on what to buy.

I'm not interested in any discounts.

I never have any cash in my wallet or purse.

I usually buy a lot of clothes, like T-shirts and tops, in the sales.

I share a lot of music with my friends.

I make sure I keep a few receipts from my shopping.

I spend a bit of time looking at clothes online.

GRAMMAR REFERENCE AND PRACTICE PAGE 144

- Match the photos A-D to the sentences.
 - 1 He's got a bit of pizza.
 - 2 He's got a few books.
 - 3 He's got a lot of pizza.
 - 4 He's got a lot of books.









3 Look at the photos. Complete the sentences with a bit of, a few or a lot of.









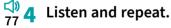




- 1 There are _____ socks on the bed.
- 2 There's ____ cake left.
- **3** There are _____ eggs in the fridge.
- 4 There are _____ books on the shelf.
- **5** He's got ____ money in his wallet.
- **6** I only ate breakfast this morning.



PRONUNCIATION Weak forms: /ə/



1 Can I have <u>a</u> bit <u>o</u>f your burg<u>er</u>?

2 He took <u>a</u> few photos. 3 <u>A</u> lot <u>of</u> people came.

- In pairs, take it in turns to read the answers from Ex. 3.
- 6 Correct the mistakes in the sentences.
- **O** 1 Please can you bring a pencils for drawing.
 - 2 I want to buy a clothes. Can you help me?
 - **3** I'm phoning to tell you a few good news.
- **4** You only need to bring a shorts and a T-shirt.
 - **5** I'm sorry, but I haven't got some cash.
- 7 Write six sentences about your shopping habits using some, any, a lot of, a few or a bit of. In pairs, compare your sentences and check you are using the grammar correctly. Are any of your partner's statements true for you?

READING

- 1 What ideas can you think of for an online business? Discuss your ideas.
- 2 Look at the photos. Read and complete the profiles.

TWO YOUNG ENTREPRENEURS TO WATCH

Cory Nieves, or Mr Cory, is from the United States. He started his business when he was six years old because he was tired of getting the bus to school. He wanted to make some money to help his mum, Lisa, buy a car. First, Mr Cory sold hot chocolate in front of his home in New Jersey. He did well, and he began to sell other things too, like lemonade and cookies. Mr Cory and his mum tried a lot of different recipes for cookies. Then, one day they baked some perfect chocolate chip cookies. Now they bake a lot of different cookies and sell them on his website mrcoryscookies.com. You can also buy them from shops. The cookies are all natural, and Mr Cory and his mum still try the recipes at home before they sell them to customers. Mr Cory also works with organisations that help young people in the United States.

Name:
Country:
Name of business:
Type of business:

Name:

Country:

Name of business:

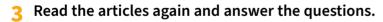
Type of business:

Bella Tipping is Australian. She got the idea for her website while she was on holiday with her family

in the US, when she was 12 years old.

Bella and her mum talked about their experience. Her mum said the vacation was great. When Bella didn't agree her mum was really surprised. Bella said a lot of things in the hotels and

restaurants were for adults not children. The places didn't think about what children wanted or needed. So, Bella started her website called Kidzcationz, where children can post their reviews of hotels and restaurants. Now, when families are planning their holidays and looking for places to stay and eat, they can look at the Kidzcationz website first to see which places are best for children.



- 1 What did Cory sell before he sold the cookies?
- 2 What do Cory and his mum still do?
- 3 What surprised Bella's mum after the holiday?
- 4 How can families use Kidzcationz?



TALKING POINTS

Which do you think is a better idea: Mr Cory's Cookies or Kidzcationz? Tell your partner.

VOCABULARY

Phrases with for

1 Look at the sentences with *for*. Then match

the phrases with for to the meanings:

Cory sells his cookies **for just over a dollar each**.

People often buy cookies **for parties**.

People can order cookies online **for the next day**.

time the meaning of payment occasion reason

Cory is well-known **for his website** Mr Cory's Cookies.

What's British English for 'cookies'?

- Now match the two halves of the sentences.
 - 1 People don't pay
 - 2 Australia is famous
 - 3 What's another word
 - 4 Bella went out with friends

- a for 'vacation'?
- **b** for her 14th birthday.
- **c** for its beaches and amazing countryside.
- **d** for the information on Bella's website.
- **3** Complete the sentences. Use the words and phrases in the box.

	entrepreneur	its tasty cookies	her birthday	tomorrow	two pounds		
1	How many orang	ges can I buy for	?	4 You need to d	do your English h	omework fo	r
2	2 I want to buy my sister some jewellery for			please	٠.		
3	3 This shop is famous for			5 What's the wo	ord in your langu	uage for	?

LISTENING



For each question, choose the correct answer.

- 1 Two friends are talking at the shopping centre. Why is the boy at the shopping centre?
 - A His computer's not working.
 - **B** He wants to visit a new shop.
 - C He always gets his shopping there.
- **2** A boy is talking about shopping. What did he buy?
 - A some fruit
 - B a dog

WRITING

C some bread

- **3** A woman is talking to her daughter about a present for her son, Matt. What is the present?
 - A something for Matt to wear
 - B something that Matt asked for
 - C something Matt needs for school
- **4** Two friends are talking at one of the friend's houses. What is the boy doing?
 - A He's reading his homework diary.
 - **B** He's looking at websites.
 - C He's doing his homework.
- **5** A teacher is talking to the class about a school trip. What is he telling them to do?
 - A get to school early
- **B** bring T-shirts
- C wear warm clothes



PREPARE TO WRITE A story

GET READY You're going to write a story about a problem you had buying something online, beginning with this sentence: *I wanted to buy a _____, so I looked on the internet. I found one on this fantastic website and ...* Read the story about Chris and his jacket on page 120. Find these words in the story: *after that, after (two weeks), (six days) later* and *finally.*

PLAN In your story, you tried to buy something online and there was a problem. Read the questions and make notes.

- 1 What did you want to buy? Who? Describe it.
- 2 How did you buy it? Did you use cash?

- 3 How long did it take to arrive?
- **4** What happened when it arrived? What was wrong with it? What did you do?
- **5** What happened at the end of the story?

WRITE Write your story in about 50 words. Try to link the events in your story with the words *after that, after, later* and *finally*. Start with the sentence in *Get ready*.

IMPROVE In pairs, read your own story and your partner's. Check for mistakes. Give your partner two ideas to make their story better. Use your partner's advice and rewrite your story.

CULTURE

SHOPPING

- 1 In pairs, discuss the questions.
 - 1 Is your home or school near a shopping centre, street market or charity shop?
 - 2 How are small shops and shopping centres different?
- Read about shopping in different countries. Where do you do your shopping?

FACTFILE Shopping

Shopping is an important part of people's lives. People often want to buy different things at good prices. In English-speaking countries, these types of shops are popular:

- ★ Charity shops: People give these shops clothes, books and other things they don't use or want anymore. These shops then sell these things to other people. Charity shops give the money they make to help others.
- ★ Street markets: In these open-air markets, people sell vegetables, cheese, honey and other local items.
- ★ Shopping centres: These are big, modern buildings with lots of shops and places to eat. In the United States, shopping centres are called 'malls'.



We asked three teens in three different countries 'Where do you do your shopping?' Here are their answers.



Mark, age 14

♀ Seattle, USA



Where: Northgate Mall, near Seattle Why? I shop at Northgate Mall because there are lots of different stores and places to eat. I like listening to music and there is an excellent choice of technology stores in the mall. I also like Northgate Mall because it is near my house and I can walk or cycle there. I don't have a lot of pocket money, but I don't mind because I can look at things in different shops and go window shopping!

Karen, age 13

👤 💡 Dublin, Ireland



Where: Charity shops on Camden Street, Dublin Why? I haven't got a lot of pocket money, so I need to shop carefully. Every penny counts! One way I save money is shopping at charity shops. I love going shopping in Dublin and I really love Camden Street. Some of the charity shops only have clothes people donate, but others have jewellery, other accessories and furniture.



Pavlo, age 13

Poltava, Ukraine



Where: Street market in Poltava

Why? I love cooking and once a week, I go with my mum and dad to the street market to get fresh fruit and vegetables. The food at the market is from local farms and my parents say the prices are great. We buy special acacia honey at the street market for making sweets. We also like drinking milk with honey on cold winter days.

Match the texts (1–3) in Ex. 2 to the photos (A-C).







4 Read the texts again. Are the sentences right (\checkmark) or wrong (x)?

- 1 There are not a lot of technology stores at the mall.
- 2 Mark walks or cycles to the mall.
- **3** Karen likes shopping in Camden Street.
- 4 Charity shops only sell clothes.
- **5** The street market in Poltava sells food from local farms.
- 6 Pavlo's family like tea with honey in winter.

5 Complete the sentences with the highlighted words in the texts.

- 1 When I go to the centre of town, I love going _____. I don't buy anything.
- 2 I like buying _____ fruit and vegetables at the Farmers' Market. That way, I help small businesses and farmers from the area.
- **3** I'm taking some clothes to the charity shop to them.
- **4** I love shopping for hats, scarves, sunglasses and other .
- Listen to Gemma talking to two people about shopping. Tick the correct answers.
 - 1 Leo likes shopping ...
 - a at charity shops.
 - **b** at the Farmers' Market.
 - **c** at the shopping centre.
 - 2 Gemma's mum likes shopping ...
 - a at charity shops.
 - **b** at the Farmers' Market.
 - c at the shopping centre.
- Listen again and match the two halves of the sentences.
 - **1** Leo is ...
 - 2 Leo likes ...
 - 3 Leo goes shopping ...
 - 4 Leo sometimes buys
 - **5** Gemma's mum goes shopping ...
 - 6 She likes ...
 - **7** She always buys ...
 - 8 Gemma and her dad love ...

- **a** window shopping at the shopping centre.
- **b** three times a week.
- c fruit and vegetables.
- d music magazines.
- e 13 years old.
- f cheese.
- **g** the local products and the prices.
- **h** at weekends.

- 5 I need to save every _____ of my pocket money to buy a concert ticket next month.
- 6 This afternoon my mum is taking me to
 - a _____ store to see some different phones.



TALKING POINTS

Do you ever shop at any of the places in the survey?

Where is your favourite place to do your shopping? Why?

PROJECT

A survey

In small groups, prepare and carry out a shopping survey.

• Think of five or six questions for your shopping survey.

Ask questions about:

- Where people shop
- Why they shop there
- When they shop
- What they buy
- · Write down the shopping survey questions.
- Compare your questions with another group's questions.
- Ask members of a different group your questions and record the results.
- After school, ask two friends in another class or family members about where they shop.
- Tell the class what you found out.

11 EATING OUT

VOCABULARY



READING

Food

1 Look at the restaurant advertisements. Match the things in

the photos A-M to the words in the box.

burger chicken legs cola cream mineral water pasta with tomato sauce

fresh vegetables grapes lemonade mushroom salad soft drinks strawberry

How often do you eat out? Which do you

prefer - restaurant food or home-cooked

food? What is 'fast food'? Do you ever eat it?

ABOUT YOU



Complete the phrases with one or two food words from

the menus in Ex. 1. Then in pairs, say which foods you

like / don't like. Say what you'd like to eat or drink right now!

a bottle of

a piece of

a slice of

a plate of



I like salad.

Me too.

I want to eat a bowl of

fruit salad now.

a bowl of

a glass of

- **3** Read the advertisements again. Are the sentences right (\checkmark) or wrong (x)?
 - 1 The party room at Pizza Palace is smaller than the one at Easy Burgers.
 - 2 The food at Easy Burgers looks healthier.
- **3** Pizza Palace is more expensive than Easy Burgers.
- 4 Easy Burgers and Pizza Palace are both popular.

GRAMMAR

as ... as

1 Read what Nicky thinks and complete the sentences with the same or different.

1 We use as ... as to say that two things are _____.2 We use not as ... as to say that two things are _____.

2 Compare the pairs of things using as ... as or not as ... as.

O oranges ... lemons healthy / sweet Oranges are as healthy as lemons. / Lemons are not as sweet as oranges.

1 trains ... buses comfortable / slow
 2 maths ... English easy / interesting
 3 cats ... dogs friendly / noisy
 4 your country ... the UK hot / big

Pizza Palace is as popular as Easy Burgers.

The birthday cake at Pizza Palace isn't as good as the one at Easy Burgers.

Pizza Palace isn't as expensive as Easy Burgers.

Comparative adjectives

3 Read the rules. Write the comparative forms of the adjectives in the box.

Short adjectives				Long adjectives
one syllable	one syllable	two syllables	one syllable ending in vowel	
	ending in e	ending in y	consonant	
add - <i>er</i>	add -r	change y to -ier	double the last letter and add -er	use <i>more</i> + adjective
short – short <mark>er</mark>	nice – nicer	healthy – health <mark>ie</mark> r	big – bi gger	expensive – more expensiv

beautiful cold dirty exciting fat funny busy hard late popular tall thin hot large long new

>>> GRAMMAR REFERENCE AND PRACTICE PAGE 145

- Correct the mistakes in the sentences.
- **1** The tickets for adults cost £25, but the tickets for students are more cheaper.
 - 2 This bag is not big as my last one.
- 5 Think of two different things for each category.
 Then in pairs, write sentences to compare the two
 things. Use adjectives from Ex. 3 and any other
 adjectives you know. Check each other's sentences.
- 3 It's cold here so bring some warmer clothes.
- 4 I was more luckier than my friends.
- **5** My drink was not expensive as yours.

foods / jobs / restaurants you go to / sports football, tennis / things you wear / ways of travelling

Football is more exciting than tennis. Tennis is harder to learn than football.

READING

1 Look at the title of the article and the photos. Where do you think the food in the photos comes from? Read the article quickly and compare your ideas with your partner's.

STREET AROUND THE WORLD

In lots of countries around the world street food is very popular. In India, you can get different kinds of curry made with meat or with vegetables and lots of chilli. On the streets of Thailand, you can get fish soup, omelettes, rice or noodles and grilled meat. For dessert, you can have tasty fried bananas, fresh fruit pancakes or Thai sweets. Mexico is famous for its wonderful spicy tacos served with salsa made of small green onions, cucumber and tomatoes. In Germany and Denmark, you can have meat served with bread and fried onions, and in France they serve lovely large pancakes called crêpes. At the seaside in many countries, people eat chips, ice cream or seafood.



Order of adjectives

1 OPINION: tasty, wonderful, 1

2 SIZE: large, 2

3 PHYSICAL QUALITY: ³ , grilled

4 COLOUR: 4

In many ways, street food is better than restaurant food. It's much cheaper, and you know it's fresh because you watch the chef prepare and cook it in fr ont of you. It's also more fun to eat – you can use your hands and not worry about what the waiter thinks of you! People often buy and eat food outside at music festivals and at sports events like football matches. There are also street food festivals in many cities. People can try new food from around the world at these festivals.

2 Read the again and answer the questions.

- 1 Which countries are famous for street food? What kind of street food do they have?
- 2 What three things does the writer like about street food?
- 3 At what events do people eat street food?
- **4** What happens at street food festivals?
- 3 Do you agree with the writer that street food is better than restaurant food? Why / Why not?



TALKING POINTS

▶ 07 Watch the video. Ask and answer the questions with a partner.

Would you like to try any of the street food in the photos? Why / Why not? Which street foods do you have in your country?

What's your favourite street food?

VOCABULARY

Food

1 Match the photos A-J to the words in paragraph 1 in the article.





















Read the phrases with the underlined adjectives in text 1. What food do these adjectives describe?

Add the missing underlined adjectives to the examples in the post-it note on page 66.



PRONUNCIATION /\/ and /p/

3 Listen to the words in the box and repeat them. Listen to the sound of the underlined letters. Then put the words in the correct columns.

c <u>o</u> ffee	c <u>u</u> p	h <u>o</u> rrible	l <u>o</u> vely	m <u>u</u> ch	m <u>u</u> shroom
<u>o</u> melette	<u>o</u> ne	<u>o</u> nion	w <u>a</u> nt	wh <u>a</u> t	

/^/	/a/
cup	coffee

Listen and check. Then repeat.

LISTENING

- 1 Listen to a boy speaking to his friend Nadia. What does he want Nadia to do?
- In pairs, practise saying these dates, prices, numbers and times. Write some more and test a partner. Then listen and complete the notes.

3rd July 28th June £8.50 £2.50 74 89 2 o'clock 11.30 a.m.

1 Date: 28th and 29th 2 Website: www. .com **3** Ticket prices: Adults: £10. Under 16s: £ **4** Times: _____ a.m. to midnight **5** Address: Market Square on _____ Avenue **6** How to get there: Bus number ____ or

SPEAKING

- Listen to a girl talking to a food seller. What does she order?
- Complete the conversation from Ex. 1. Then listen and check. In pairs, practise the conversation.

Girl: Excuse me, what are you selling?

Seller: It's called paella. It's from ¹_____. It's made with seafood,

²_____, vegetables and ³_____.

Girl: Oh. What's it like?

Seller: It's ⁴ ! Would you like some?

Girl: Yes, please. How ⁵ is it?

Seller: It's £4.50 for a small plate or ⁶ £ for a large plate.

Girl: I'll have a small plate, please.

Seller: That's £4.50, please.

Girl: Here you ⁷____.

Seller: Thanks. I hope you 8_____ it!

In pairs, imagine you are at the street food festival. Student A, order the food in photos A-C. Student B, answer the questions. Then swap roles and ask and answer about the food in photos D-F. Student A see page 122. Student B see page 121.













19 THE LATEST TECHNOLOGY

?

ABOUT YOU

(D) 08 Watch the video, then ask and answer the questions in pairs.

What technology do you use? How many hours a day do you spend online? How often do you chat to your friends online?

VOCABULARY



READING

Technology

1 Match the photos A-L to the words in the box.



e-reader fitness tracker games console headphones keyboard laptop mouse printer screen smartphone speaker tablet

- Listen and check. Then repeat.
- In small groups, ask and answer these questions.
 - 1 How many things with screens are there in your home?
 - 2 What are they, and whose are they?
 - **3** How many printers/speakers/games consoles are there? Where are they in your house?
 - 4 Have you got a smartphone? If so, what kind?
- 3 Read the facts about technology. Say if you knew the information already, if the information surprises you, or if it worries you. Then compare your answers with a partner.
- 4 In pairs, ask and answer the questions.
 - 1 Which of the facts surprises you the most?
 - 2 Which of the facts worries you the most?

The most popular games console of all time is the PlayStation 2.

Having problems falling asleep? Looking at the screen on your smartphone, laptop or tablet before bed is one of the worst things you can do. The blue light keeps you awake.

Monaco has the fastest internet in the world. That means it's the best place to watch a movie on your smartphone!

The world's earliest mouse was made of wood and had two wheels. You moved it with your hand.

IMDb is probably the oldest website on the internet. It began in 1990 and now has information on about 7.7 million movies.

Your keyboard is one of the dirtiest things in your home. Clean it often and wash your hands before you start typing!

Today, almost all of us have a smartphone for calling people or sending texts, and even the smallest ones are more powerful than the computers used to send Apollo 11 to the moon.

The world's largest and widest screen can show pictures up to 12 metres high and 50 metres across!





Superlative adjectives

1 Look at the examples of superlative adjectives. Read *Did you know ...?* on page 68 again and find all the superlatives.

the fastest internet in the world the most popular games console

Short adjectives				Long adjectives
one syllable	one syllable ending in e	two syllables ending in <i>y</i>	one syllable ending in vowel consonant	use the most
add - est	add -st	change y to -iest	double the last letter and add -est	use <i>the most</i> + adjective
quiet - quiet <mark>est</mark>	nice - nicest	dirty - dirtiest	big - big <mark>gest</mark>	expensive – the most expensiv

>>> GRAMMAR REFERENCE AND PRACTICE PAGE 147

2 Read the rules above and write comparatives and superlatives forms of the adjectives.

Regular: 1 big bigger the biggest 2 famous 3 early 4 thin 5 beautiful 6 young

Irregular: 7 good 8 bad

- Complete the sentences with the superlative form of the adjectives.
 - **1** My dad has the _____ (good) computer in our house.
 - 2 My laptop is the _____ (light) one you can buy.
 - **3** The _____ (popular) website among my friends is YouTube.
- **4** This smartphone has the _____ (big) screen of all the ones in the shop. Do you like it?
- **5** The _____ (bad) thing about my computer is the mouse. It doesn't work properly.
- 6 My phone is the _____ (old) one in our family.
- Correct the mistakes in the sentences.
- **1** Football is the famous game in the world.
 - **2** The better time to come to my house is 5.30.
- **3** The easier way to travel there is by bus.
- **4** My room is the bigger in the house.

PRONUNCIATION Stress in superlatives

Listen and repeat the words. Then put them into the correct column.
Listen again and check.

the biggest the cleverest the friendliest the most exciting the most expensive the nicest the quickest the worst

00	
000	the biggest
0000	
00000	

6 Look at the table. Use the adjectives in the box to compare the phones.

big/small
cheap/expensive
heavy/light
thick/thin
heavy/light

	Price	Size	Weight	Easy to use	Camera	Battery
High Sta	£299	115 x 58 x 9 mm	130 g	***	**	**
Bluebird	£355	116 x 61 x 12 mm	142 g	***	****	*
Cloud 7	£450	135 x 67 x 17 mm	155 g	*	***	***

7 >>> Work with a partner. Go to page 120.



The history OF COMPUTERS



205BCE

The Antikythera Mechanism

In 1900, a group of people diving near the Greek island of Antikythera found this machine on the sea floor. For many years, no one understood what it was or how it worked. Scientists now say it was used to find out the positions of the sun, moon and stars. Many people call it the world's earliest 'computer'.



1940s

Alan Turing

Alan Turing wasn't well known when he was alive, but he's now one of the most famous scientists of the 20th century. His ideas on computer science changed the world. He worked on the first digital computer – it was called Colossus, weighed 30 tonnes, and was as big as a large living room.

READING

- 1 Do you know the names of any early computers? Read the article. Then complete the sentences with one or two words from it.
 - 1 Some children use an abacus to learn how
 - **2** Charles Babbage's computer had several different .
 - **3** Colossus was as big as a _____
 - 4 Modern _____ are small but can do more than the biggest computers of the past.



TALKING POINTS

Computers can now do a lot of clever things. But are they more intelligent than us? Why / Why not?

around 2,700 BCE to today

The abacus

People still use abacuses today in many parts of the world, especially to teach maths to children. Of course, they are very different from modern computers, but the idea is the same – to answer difficult maths questions much more quickly than a human can.

1791-1871 and 1815-1852



Charles Babbage and Ada Lovelace

The modern computer was Charles
Babbage's idea. The machine he wanted
to build, called a 'difference engine', was
special because it had all the parts that
a modern computer has. It could save
information and was also a kind of printer.
Ada Lovelace was the first computer
programmer. She had the idea for 'software'
– a way of telling a computer to do different
things.

From the 1950s

Modern computers

From the 1950s, computers got smaller, faster and cheaper. Today, the smallest mobile phones have more memory than the biggest early computers. And computers are getting better all the time. However, they are not perfect. One of the worst problems is computer viruses. You can lose a lot of information when one gets on your machine. Be careful about what you download from the internet.

Computers and the internet

- 1 Look at the article. Find the words in the box. Match them to the definitions.
- digital download machine memory save software virus
 - 1 This helps humans to do work.
 - **2** This is a part of a computer. It holds information.
 - 3 This is a dangerous computer program.
 - **4** You do this to make sure the computer keeps your work.
- Match the verbs to the nouns. Then make sentences.
- Verbs: buy, chat, download, go, play, surf, visit, watch Nouns: with friends, clothes, games, the internet, music, online, videos, websites I often chat online with my cousins.
- 3 Read the survey. Choose three or four questions and write two more of your own. Walk around the class asking your questions. Write sentences about what you found out.

- **5** This describes cameras, computers and clocks that record information as 0s or 1s.
- **6** This means to copy information from the internet onto your computer.
- **7** This is a set of all the programs that make a computer do different things.

COMPUTER SURVEY

- O What sort of things do you download from the internet?
- O Do you know how to stop a virus from getting onto your computer?
- O How much memory has your phone got?
- O Do you ever forget to save your work?
- O How often do you chat with friends online?
- Listen to the conversation and choose the correct answer. Now look at Question 1. Which is the correct answer? Why are the other two answers wrong? In pairs, compare your answers. Then listen again and check.
 - 1 When did Andy get his new computer?A yesterday B last week C a month ago
 - 2 Andy's dad bought the computer fromA a website.B a shop.C a friend.
 - 3 How much did it cost?
 - **A** £150 **B** £250 **C** £2,000

- 4 What does Andy want to buy for the computer?

 A a camera B a mouse C a printer
- **5** What does Andy like most about the computer?
 - A the keyboard B the screen
 - **C** the speakers

WRITING

LISTENING



PREPARE TO WRITE An email

GET READY Read the email. What happened?

PLAN Think of Morgan's questions.

WRITE Write an email to Morgan with answers to all his questions. Write *Hi, Morgan*, or *Dear Morgan*, *See you soon*, *Best wishes*, and your name. Write 25 words or more.

My laptop broke yesterday, and I need to get a new one. Tell me about your new computer. When did you get it? How much did it cost? What's the best thing about it? Best wishes, Morgan

IMPROVE In pairs, read your emails. Give your partner two ideas to make their email better. Use your partner's advice and rewrite your email.

Q 👚

LIFE SKILLS ICT LITERACY

WRITING A BLOG

1 Look at the sentences and answer the questions.

Great minds think alike. There's a blog for everyone.

We can learn a lot sharing our ideas, opinions and views.

- 1 What do you think the sentences mean?
- 2 Do you agree with the sentences? Why? / Why not?
- 3 Do you have a blog? Do you know any bloggers?
- 2 Look at the topics for blogs. Choose two topics you think are interesting. Share your ideas with a partner.
- 3 Read the text quickly. Complete the article with the headings in the box. Is it easy to start a blog? Then answer the questions.
 - 1 What do you need to choose first?
 - 2 Who do you need to think about?
 - 3 What do platforms give you?

<u>\$</u>

LIFE SKILLS

Writing a blog

A blog can help you:

- improve your computer skills
- · organise your ideas
- share opinions and views with other people.

activities animals fashion food life experiences music special days and holidays sports travel

- A Stay safe!
- **B** Think about your readers
- C Have one day for writing
- 4 Do you need to write posts every day?
- 5 What are some things we should not post online?
- Complete the sentences with the highlighted words from the text.

1 I	o	o	a blog	about sp	orts.
-----	---	---	--------	----------	-------

- 2 Choose an i ___ e __ e __ i __ topic.
- **3** To start a blog, you need to choose a

p __ a __ _ o __ _.

4 It is a good idea to write a __ o __ _ now.

- 5 Listen to Katie and David talking about blogs. Choose the correct answers.
 - 1 They are at
 - **a** Katie's house. **b** David's house. **c** school.
 - 2 Katie's blog is about
 - a dogs.b cats.c music.
- Listen again. Are the sentences right (\checkmark) or wrong (x)?
 - 1 Katie's mum is at home.
 - 2 Katie is in the living room.
 - 3 Katie is studying for an exam.
 - 4 Katie thinks starting a blog is difficult.
 - 7 Match the two halves of the sentences.

- 5 You need to be careful online. It is not safe to post p ___ s ___ a ___ e ___ i ___ like your address or phone number.
- 6 You need to decide on your topic and __ e __ i __ , and think about your readers.

TALKING POINTS

Do you think it's a good idea to start a blog? Why? / Why not? Do you prefer reading a blog or reading a book?

1

USEFUL LANGUAGE

- 1 You're good at ...
- 2 It isn't safe to ...
- **3** Is your blog ...
- 4 Ask people ...
- **5** Do you want a lot of people ...
- a about music?
- **b** to follow your blog?
- **c** before you put photos of them online.
- **d** put personal information online.
- e using computers.

Do you read or follow any blogs? What topics do you like to read about?

How about you? Have you got a blog? Why not? Now is a good time to start if your parents agree!



□) 92

Follow these quick and easy steps to start your own blog.

Choose a topic for your blog

The first thing you need to do is choose a topic. What do you want to blog about? Your favourite sport, music or video games? Choose a topic you feel happy to talk about and find interesting. You've got a topic? Now choose a title and a design for your blog.



Who's going to read your blog? Is your blog for your friends and family? Is it on a special topic you and your friends like? What is interesting about it?

3 Decide on a platform

There are different free platforms to start your blog. Most platforms give easy instructions on how to start. Some popular platforms are Blogger, Medium and WordPress. Take a look and decide!



Don't forget, **always** check with your parents before starting a blog. Parents can help young people under the age of 13 to set up a blog.

4 Write a blog post

It can sometimes be difficult to write your first blog post. It's a good plan to share your ideas with close friends and family before you put your post online. Don't worry if you don't like what you put online – you can always change it later. Remember, make sure people let you use their photos or information.



At the beginning, you can choose a day of the week to write your blog posts. It's important to write a post every week.



Blogs can be fun, but never put your personal details online. Never write your address or telephone number. Remember, you need to stay safe online.

PROJECT

Writing a blog

In small groups, write and design a blog post:

- Choose a blog topic and think about the design for the blog.
- Write two short blog posts about the topic.
- Decide what to include with each of the posts (a photo and a link / a video?)
- Look at the design of some other blogs on a platform.
- Design how you think the posts would look on a platform.
- Share your ideas for posts and design with another group.

REVIEW 1 UNITS 9-12

VOCABULARY

1 Complete the sentences with the words in the box.

	bright	discount	download	keyboard	pocket	tablet	wallet	wool	
1		mputer was :	£500 last week	a. Now it's			too l at new com		
	2 My jum _l	per's made o	of It's re for my bi	-	It's di	fficult to se	ee the lette music fr	rs.	•
	he put £	20 in it!		·	these	days. The	y don't buy	CDs or re	ecords.
4		o buy a new t one	coat. I like tha	it one, but it's	-		ol, all the stop. They d		

2 Put the words in the correct column.

boots	сар	cola	cream	e-re	eader	glo	ves	grapes
laptop	lemo	onade	miner	al water	mer	nory	moı	use
mushro	om	noodles	ome	elette	scarf	scree	en	socks
software	e sp	eaker	suit	swimn	ning cos	tume	tie	virus

Food and drink	
Clothes	
Technology	

3 Use the pictures to write sentences with for.

I played tennis with my friend for two hours yesterday.



than my old room.









GRAMMAR

- 1 Choose the correct words to complete the sentences.
- 1 I bought a T-shirt because my / mine is old.2 I love my room because it's bigger / biggest
 - **3** You can find different bands and the *better* / *best* music at the festival.
- 2 Complete the sentences with a bit of or a few.

1 We saw	people on the train	today.
2 There are	advertisements or	n the wall.
3 That cake lo	oks nice. Can I have	it?
4comp	oanies have only online	shopping.

- Correct the mistakes in the sentences.
- 4 You can wear yours sports clothes.
- 5 I bought a new jeans and a shirt.
- 6 I bought them because they were more cheap they cost only £5 each!

5	That pizza smells good. I want to try	it.
	Don't vou?	

6 I've got _____ time. I can help you with your project.

3	Complete the sentences with the comparative or superlative form of
	the adjectives in brackets.

0 Oranges are <u>sweeter than</u> lemons. (sweet)

1 You are always me! (busy)

2 All the students' work is good today, but yours is _____. (good)

3 Football is _____ sport in the UK. (popular)

4 I liked your story. It was _____ mine. (funny)

5 Our cat is _____ it was two years ago. (thin)

6 That café has _____ hot chocolate in town. (bad)

7 The chairs in this classroom are ______ (comfortable) in the school.

8 The new smartphones are _____ the old ones. (clever)

READING

1 Read the text and answer the question. How old are Tom, Beth and Mia?

LISTENING

For each question, choose the correct answer.

- 1 Listen to two friends talking together in a shop. Why does Ruby want to buy the sunglasses?
 - A She's happy with the price.
 - **B** She likes the bright colour.
 - **C** They're the right size.
- 2 Listen to a man and a girl talking about what they want to eat. Where are they?

A in a café

B at a food festival

C in a supermarket

3 Listen to a boy talking to a girl about his laptop. What does the girl offer to do?

Tom has got three sisters – Beth, Mia and Alice. Beth is three years younger than Tom and seven years younger than Mia. Alice is the youngest. She's six years old. She's one year younger than Beth.

- A lend him a laptop
- B take his laptop to the repair shop
- C return a laptop she borrowed
- **4** Listen to a message in a shopping centre. What change do customers need to know about?
 - A New discounts are available.
 - **B** There is a later closing time.
 - C New stores are opening soon.
- **5** Listen to a girl talking about a party. What did she like about it?

A the food B the music C the party room

SPEAKING

1 Put the words in order to make questions.

1 favourite / what / are / clothes / your / ?

2 where / like / you / do / shopping / go / to /?

- ${f 3}\ {f food\ /do\ /\ eat\ /\ you\ /\ what\ /\ to\ /\ like\ /\ ?}$
- 4 use / a / often / you / do / how / phone /?

In pairs, ask and answer the questions. Take turns to speak.

2 In pairs, talk about some of your favourite things. Take turns to speak.

A: Tell me about some of your favourite things.

B: I've got a favourite pair of jeans. I like them very much because ...

13 HEALTHY BODIES

VOCABULARY



LISTENING

Illness

- ABOUT YOU
 - **(b)** 09 Watch the video. Then ask and answer the questions in pairs.
 - What was your last health problem? When did it happen? What did you do?

- 1 Match the sentences to the photos.
- 1 I've got a cold.
 - 2 I hurt my leg.
 - 3 I've got a broken arm.
 - 4 My eye hurts.

- 5 I feel sick.
- 6 I've got a stomach ache.
- 7 I've got a temperature.
- 8 I've got toothache.
- 9 I've got a pain in my foot.
- 10 I've got a headache.

- Listen and check. Then repeat.
- Listen to three conversations. Match the health problems to the people in the pictures.



- Listen again. Match the advice to the health problems in Exercise 2. Write 1, 2 or 3.

 - don't watch TV late

 - rest

 - 4 In pairs, discuss the questions.
 - 1 Do you do anything that is bad for your health?
 - 2 How do you want to change it?

I play computer games for three hours a day. I'd like to play more sport.





















GRAMMAR

should | shouldn't

1 Look at these examples from the conversations. Then choose the correct words to complete the rules.

You **shouldn't walk** on that leg. You **should go** to bed.

the infinitive without 'to'.

Look at these examples from the conversations
you heard on page 76. Match the questions to the answers. Notice how
we make questions with should. Listen and check. Then repeat.

I should ... → Should I ...?

- 1 Should I stop doing sport?
- 2 Should I take some medicine?
- 3 When should I drink it?
- a No, you shouldn't.
- **b** Every evening before bed.
- c Yes, you should.

GRAMMAR REFERENCE AND PRACTICE PAGE 148

- 3 Read the problems 1–7 and choose the correct advice for each one a–g. Then complete the advice with *should / shouldn't*. There may be more than one possible answer.
 - 1 My hand hurts a bit today.
 - 2 I've got a pain in my foot.
 - **3** I've got a headache and a temperature.
 - 4 I feel a bit sick.
 - 5 I can't move my leg at all. I think it's broken.
 - 6 I feel very tired.
 - 7 I've got a bad cold.

- **a** You _____ go to bed earlier.
- **b** You _____ call the doctor and drink lots of water.

1 We use should and shouldn't to give

3 We use **shouldn't** to say something is

4 The verb after *should* is *always* / *never*

2 We use should to say something is a good

advice / information.

a good / bad idea.

I bad idea.

- **c** You _____ play tennis.
- **d** You _____ go to school.
- **e** You wear more comfortable shoes.
- **f** You _____ go to hospital.
- **g** You _____ eat anything.
- Correct the mistakes in the sentences.
- **O** 1 I think you should to bring a scarf.
 - 2 You shoud go to the doctor.
 - **3** I should to go to bed earlier.

- **4** You aren't well. You stay at home today.
- 5 You don't come to my house today I am ill.
- 6 You no should watch TV all day.

6

PRONUNCIATION Silent consonants

Some words in English have silent consonants. Find one silent consonant in each word. Listen and check. Then repeat.

castle climb half knife listen should talk walk would wrong wrote

6 Read the example conversation. Have similar conversations with your partner. Choose a different question from the box each time. Use health problems and advice from this lesson, or use your own ideas.

✓ What's the matter?

I've got a temperature. What should I do?

You should rest. You should also drink lots of water. You shouldn't go to school.

What's wrong? What's the matter? Are you OK?

READING

- 1 Read the magazine article. Match the photos A-D to the paragraphs 1-3.
- 2 Choose the correct headings a-d for the paragraphs 1-3. There is one heading you don't need.
 - a Different kinds of running races
- c All the ways running is good for you

99

- **b** Some problems with running
- d Reasons why running is popular

What is so great about

rrunning?

In the past, people didn't need sports like running to stay healthy because they were very active. But these days, many of us spend most of the day sitting down. This means we need to get some exercise in our free time, and running is a cheap and easy way to do it. It's more fun than doing boring exercises in a gym, and all you need is a good pair of trainers and some comfortable clothes. Also, it's a sport that people can do at any age – for example, Fauja Singh finished a marathon at the age of 101!

To make running interesting, you can enter a race. Fun runs are very popular. These are often 5 km long and are great for beginners. You can run with your friends and maybe dress up. For fitter people, there are halfmarathons, marathons, or even ultra-marathons.

These can be 70–400 km long. One of the most famous is the Marathon des Sables which takes six days and goes through the Sahara desert.

Running is fun and scientists say it is one of the best ways to keep fit. However, make sure you don't do it every day – it's important to have a rest between runs. Running improves the health of almost every part of your body, including your brain. It can make you feel happier and healthier, and live longer. It also helps you sleep well, and that gives you the energy to enjoy your life more. Perhaps it's the perfect sport!

TALKING POINTS

Do you go running? If not, would you like to? Do you think running is the 'perfect sport'? If not, what is?









78

VOCABULARY

Health

- 1 For each phrase in the box, two verbs are right and one is wrong.
- Cross out the wrong verb for each phrase.

get / keep / do	fit	make / feel / stay	healthy
enter / do / stay	a race	do / keep / try	some exercises in a gym
go / eat / sleep	well	get / do / keep	some exercise

- **2** Complete the sentences with the correct tense of the verbs in Ex. 1.
 - After I broke my leg, I _____ some exercises to make it strong again.
 I think it's really important to _____ fit, so I _____ a lot of exercise.
 In my family, we _____ well. We have lots of vegetables and no fast food.
 My dad a 5 km race last week and finished in 35 minutes.
 - 5 When I do a lot of exercises and spend time outdoors I _____ fit and healthy.
- **3** Write sentences about you and your family using the vocabulary in Ex. 1. In pairs, compare your sentences.

LISTENING

- Read the sentences below and listen to the conversations between a boy called Jed and a girl called Holly. Are the sentences right (\checkmark) or wrong (x)?
 - 1 Jed wants to do a 5 km race.
 - 2 Holly can do the race with Jed.
 - **3** Jed wants to do the race with Holly.
- 4 Jed is happy to get up early.
- 5 Jed can go cycling as well as running.
- 6 Jed is pleased to see Holly after the race.
- What advice did Holly give Jed? Complete Holly's notes with the phrases in the box. Listen again and check.

buy special running clothes get an app
watch TV and play computer games have chocolate or cake
eat well and drink lots of water get good trainers
go swimming or cycling go running every day
go to bed early every night do leg exercises

Holl	y's notes				
Advice for Jed					
He should He shouldn'					

3 Compare Holly's advice with the advice in the article. What do you think of Holly's advice to Jed? Which advice is good and which is bad?

SPEAKING

1 Look at the questions on an internet chat page. In pairs, think of three pieces of advice for each person.



My family and I are going on a cycling holiday soon, but I'm not very fit. Can you give me some advice?



I want to improve my English. It's really bad and I feel worried! What should I do?

This person should/shouldn't ...

Another idea is to ...

It's important to ...

2 Compare your ideas with another pair's ideas. Who gave the best advice?

GETTING AROUND TOWN

VOCABULARY



READING

Places in town

1 Look at the map and find these things.



bridges a playground bus stops a roundabout traffic lights streets

2 Look at the map. Find a place where you can:

1 o see a film *cinema*

1 send a letter

9 find a police officer

2 stay the night

10 get better

8 buy petrol

3 buy food

11 see a play

4 borrow a book

12 catch a bus

5 study

13 learn about history

6 eat a meal

14 buy things outdoors

7 get some money

3 In pairs, which of the places in Ex. 2 do you ...

• like going to?

often go to?

· hate going to?

never go to?

Read the description of the town and look at the map in Ex. 1. Find five mistakes in the description.



ABOUT YOU

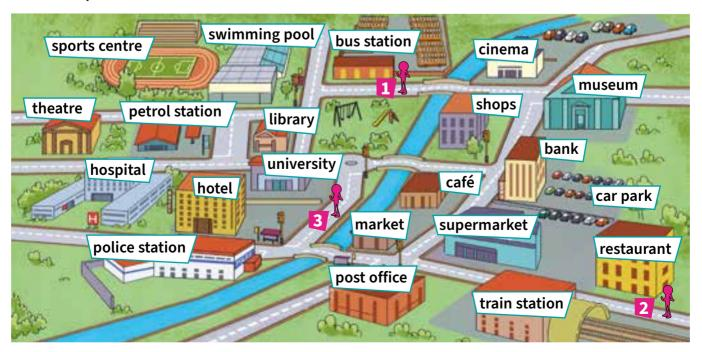
Do you live in a city, town or village? What is it like?

Do you prefer cities, towns or villages? What's the best thing about where you live?



This is my town. It's small but very pretty. A river goes through the town centre and there are four bridges going across it. Between the road and the river, there's a market. Next to the market there is a really nice café. There are also some shops in the town. Opposite the shops, there's a bank, a museum and a restaurant. Behind the museum, there's a children's playground. The restaurant is **near** the train station, and beside the train station there's a post office. There's also a sports centre on that street. In front of the supermarket, there's a car park. We have a zoo too, 口)) but that's **outside** the town. 101





GRAMMAR

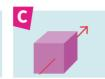
Prepositions

1 Read the description in Exercise 4 on page 80 again and match the prepositions to the diagrams.

across beside/next to in front of near opposite outside through















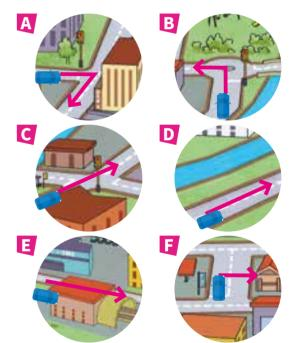
- **1** Look at the map on page 80. Complete each sentence with a preposition.
 - 1 The river goes _____ the town.
 - 2 Hotel guests need to go _____ the river to go to the museum.
 - **3** The zoo is the town.

- 4 There's a bus stop _____ the hospital.
- **5** There's a car park _____ the supermarket.
- 6 The bank is the museum.
- **7** There are some shops the museum.
- >> GRAMMAR REFERENCE AND PRACTICE PAGE 149
- Find the people on the map on page 80. Each person wants to go somewhere. Listen to the conversations. Where do the people want to go?

Person 2 Person 3

- Match the sentences to the pictures. Listen and check.
 Then repeat.
 - 1 Go past the train station.
 - **2** Turn right at the traffic lights.
 - **3** Go straight on. Don't turn left or right at the traffic lights.
 - **4** The bank is on your right.
 - **5** Drive along the road beside the river.
 - 6 Turn left at the roundabout.
 - 5 Choose the correct preposition to complete the sentences.
 - **1** To get to my house, go *through / along* Beat Street, turn right and it's on your left.
 - **2** My house is *between / next to* the Columbus Hotel.
 - **3** To get to the station, walk *across / near* the bridge at the end of the High Street.
 - **4** My house is *in front of | opposite* the post office. I can cross the road and send letters and parcels there.
 - 6 Work with a partner. Student A, say which person you are on the map (1, 2 or 3). Then ask Student B for directions to somewhere on the map. Student B, give directions. Then change roles.
 - 7 Write some directions to places from your school. Give them to your teacher to read out. Then in pairs, listen to new directions from your partner. Say where they take you to.

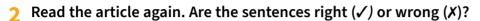
Go out of the school and turn left. Take the first road on the right. Walk past Café Brava. Where are you?




READING

Look at the map and read the article about Edinburgh. Match places A-E to the names in the box. Listen and check. Then repeat.

> **Edinburgh Castle** Palace of Holyroodhouse Scottish Parliament St Giles' Cathedral **Tourist Information Office**



- 1 Edinburgh is the largest city in Scotland.
- 2 Lots of people visit the castle in the summer.
- 3 You can walk from Edinburgh Castle to Holyroodhouse.
- 4 The Camera Obscura museum is about the history of Edinburgh.
- **5** The Queen sometimes stays at Holyroodhouse.
- **6** The Scottish Parliament building is closed to visitors.
- 7 Princes Street is a good place to go shopping.
- 8 All of Edinburgh's guided tours are on foot.



105

Lucky you! Edinburgh's great. It isn't the biggest city in Scotland, but it's very beautiful and has an amazing history. The best place to start is Edinburgh Castle. This sits up on top of Castle Rock and from here you can see the whole city below you. It gets very busy in the summer.

Next, walk down the Royal Mile, through Edinburgh's 12th-century Old Town. Don't miss St Giles' Cathedral and the Camera Obscura. This amazing museum is all about how we see things, and has floating fish, funny mirrors and a 3D tunnel of stars. They sell great postcards there.

At the bottom of the Royal Mile is the Queen's Edinburgh home, the Palace of Holyroodhouse. When the Queen isn't there, you can visit the rooms and gardens. Next to the Palace is the Scottish Parliament. Spanish architect Enric Miralles designed it. Parts of it look like fishing boats on the beach. There are also roof gardens and fountains. And you can visit it for free!

You should also go to Edinburgh's New Town. This area isn't very new actually – it's over 200 years old! The most famous street in Edinburgh, called Princes Street, is in New Town. Here you find Edinburgh's best shops and department stores.

If you haven't got much time, you can see Edinburgh with a tour guide. Choose from walking tours, cycle tours and even ghost tours. These take you through the narrow streets of the Old Town late at night, and include scary stories from the 18th century.

Don't forget to take a good guidebook – and your raincoat. It often rains in Edinburgh. Have a great time!



TALKING POINTS

Would you like to go to Edinburgh? Why / Why not? What would you like to do there? Do you enjoy visiting cities? What kind of museums do you like best?

82

VOCABULARY

Compound nouns

- 1 Look at the map, text and Exercises on page 80, find 12 compound nouns.
- Match the words on the left of the box to

the weather was terrible.

the words on the right to make compound nouns. Remember some are one word and some are two. Listen and check. Then repeat.

	post	cycle	walking	guide	tour	rain	book	card	coat	guide	tour	tour
3	Complete the sentences with compound nouns fro											
		***************************************	••••••	ith a really nice picture on it			******	······································		ny. I love	d her st	ories
	to send to my friend.						about	the city	•			
	2 I'm gl	ad I wore	e ay	esterday	because	<u> </u>	5 I read	in the	th	at this ca	stle is o	ld.

the city.



PRONUNCIATION Compound nouns

3 That was fun, but my feet hurt now!

Listen to the compound nouns and underline the stressed words. In compound nouns, which word do we usually stress? Listen and repeat.

LISTENING

- Listen to Rob talking to a friend about a visit to Edinburgh. Which place did Rob visit?
 - **0** Friday evening *B*
- In pairs, compare your answers. Listen and check.

WRITING

Times	Places			
1 Saturday morning	A Scottish Parliament			
2 Saturday afternoon	B Old Town			
3 Saturday evening	C Theatre			
4 Sunday morning	D New Town			
5 Sunday afternoon	E Museum			
	F Edinburgh Castle			
	G Cathedral			
	H Holyroodhouse			

In English, it's possible to make new words by putting two words together: bus + stop = bus stop. These are called compound nouns. Sometimes

they are written as one word and sometimes as

two. Do you do this in your language too?

6 The was brilliant. We rode all around



PREPARE TO WRITE An article

GET READY Look at the article again and find all the examples of this and these.

Complete the paragraph with this or these.

London has lots of interesting buildings you can visit. One of ¹_____ is Buckingham Palace, the Queen's London home. From here you can walk to St James's Park. ² is a lovely place to stop for a rest. Many people like to see shows when they are in London. You can get tickets for online. And don't forget about Harrods!

shop is famous around the world.

PLAN Make a list of interesting and famous places in a city you know well. Choose three, and make notes about them. You could include information such as: where they are; what you can do there; why they are interesting.

WRITE Write 50–60 words about your city. Use this/these in your paragraph.

IMPROVE In pairs, read your own text and your partner's. Did you write about the same places? Check for mistakes with this/these. Give your partner two ideas to make their text better.

CULTURE

UKRAINE NATURAL ATTRACTIONS

- 1 Discuss the questions with your partner.
 - 1 Tick the geographical features you have in your area.

cave forest hill lake mountain river sea waterfall

- 2 What are the names of these places?
- 3 Are they popular with tourists? Why / Why not?









- 2 What are the names of these places? Where are they located?
- Read texts 1–4 and check your answers to the questions in Ex. 2.

 Match the texts with photos A–D. Listen and check.
 - 1 Shypit is located in the Carpathian Mountains. It's one of the most beautiful waterfalls in Ukraine. Lots of tourists come to see it every year. It's about 14 metres high and its waters make a noise which the locals call a whisper. Every July people come there to celebrate a summer festival that finishes on Kupala night.
 - 2 The Blue Lakes are located in Chernihiv region, in the pine forest. The water in the lakes looks blue because of the colour of the sand at the bottom. The Blue Lakes are popular not only with Ukrainian tourists but also with tourists from other countries. People come there to celebrate different festivals and enjoy the local nature. Doctors say that swimming in the lakes is very good for health.
- 3 This is the largest sandy area in Ukraine located in the south of the country, near the Black Sea. There is so much sand there that it looks like a real desert! The sand dunes in Oleshky Sands can be about 5 metres high. In summer, the temperatures of the sand in this area are very high! This place is a popular tourist attraction where people come to take great photos.
- 4 Optymistychna Cave is located in Ternopil region, in the west of Ukraine. It is the third longest cave in the world. There are even a few underground lakes in the cave! But the cave's biggest wonder is the beautiful mineral crystals of different shapes and colours. Some of them look like stars, others look like flowers, and tourists call masses of such crystals "cave snow". It's quite cold inside the cave all year round.

There are lots of different natural attractions in Ukraine: beautiful rivers, lakes, forests, mountains and seas. Here are some interesting facts about nature in Ukraine:

There are around 23 000 rivers, 20 000 lakes and 2 seas in Ukraine. Dnipro is the longest river in Ukraine. Yalpuh is the largest lake in Ukraine. Svitiaz is the deepest lake in Ukraine. Hoverla is the highest mountain in Ukraine.

Read the texts again and answer the questions.

- 1 Which place is an international attraction?
- 2 Which place is famous for a special sound?
- 3 Which place is never warm?
- 4 Which place can be very hot in summer?

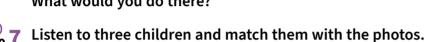
TALKING POINTS

What are other interesting natural attractions to visit in Ukraine? Where are they located? Why are they popular with tourists? What can people do or see there?

5 Match the highlighted words in the texts to the meanings.

- 1 a hill of sand near a beach or in a desert
- 2 something that makes you feel surprised
- 3 the lowest part of a lake, river or sea
- 4 to speak or say something very quietly

6 Which of these natural attractions would you like to visit? Why? What would you do there?




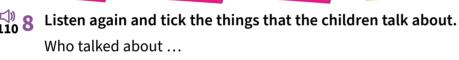






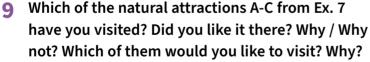






- future plans
- · extreme sports
- games

- · social media sites
- food
- family





A brochure



INTERESTING FACT!

The village Dilove in Zakarpatskyi region is the geographical center of Europe. It is located on the bank of the river Tysa near the border with Romania.



Imagine you work for a tour company. In pairs, design a brochure about some natual attractions for visitors to your area.

Make notes about:

- · the name of the place and its location
- what people can see and do there
- typical food visitors can try
- · important events in this area

Find or take some photographs of your local area, make a brochure.

Present your brochure to another pair.

MYSTERIES IN NATURE



ABOUT YOU

What are your favourite places or things in nature? What activities do you like doing outside? Where do you like doing them?



VOCABULARY



READING

Geographical features

- Match photos A-H to the words in the box.
- Use each word once only.

cliff field island lake mountain river snow water



- 2 Look at the photos and complete the sentences with wide, high, long and deep.
 - 1 Mount Everest is 8,848 metres
 - **2** The Amazon River is 11 kilometres and 6,400 kilometres
 - 3 Lake Titicaca is 107 metres
- Match the words in Exercise 1 to
- the adjectives in the box.

wide deep high long

- 100 metres 15 metres long deep 40 metres wide
- 4,478 metres high

- Think about Ukraine. Give the names of ...
 - two high mountains
 - an area of deep water

- a wide lake.
- What can you see in the photos on page 87? What do you think this strange story is about?
- Read the article quickly. Check your answers to Ex. 5.
- Read the article again. Complete the text with wide, high, long and deep.
- In pairs, discuss these questions.
 - 1 Do you think the Yeti is real, or is it just a story?
 - 2 What do you think the footprint in the snow belongs to?



86 UNIT 15

Is the story real story

In 1951, a British explorer, Eric Shipton, was climbing in the Himalayas, south of Mount Everest. He wasn't exploring alone. There were several climbers and Sherpas with him. They weren't climbing that day, but they were walking through thick snow on a mountain 6,000 metres

1_____ when they saw a line of footprints.

They followed the footprints for 500 metres.

The footprints were 33 cm 2____, 20 cm
and a few centimetres 4____, 1t

wasn't a bear. The footprints were much too big. The Sherpas said the animal usually lived in the forests and didn't often come up into the snow. Their name for the animal was the Yeti, or the Wild Man of the Snows. People still come back from the Himalayas today with stories of seeing the Yeti.



GRAMMAR

Past continuous

1 Read the table. Complete sentences 1–4 using the verbs in the article.

Positive	Eric Shipton	was	in the mountains.	Questions		I/he/she/it	looking for footprints?
	The climbers	were	through	Short	Were Yes,/No,	you/we/they I/he/she/it	was./wasn't.
Negative	Eric Shipton The climbers	wasn't weren't	atone.	answers	Yes,/No,	you/we/they	were./ weren't.

>>> GRAMMAR REFERENCE AND PRACTICE PAGE 150

- **y** What was happening yesterday afternoon? Complete the sentences with
- the past continuous form of the verbs. Then listen again and check.

1	The boys	(play) football in the	park. The
	(not run) v	very fast because the	e grass was
	too long.		
2	you	(climb) that tree?' 'N	۱o, ا'
3	My friend	(watch) TV. She	(not tidy)
	her room.		
4	'the stude	ents (work) on	
	the computer?'	'Yes, .'	

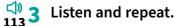
Now correct the mistakes in the sentences.

- **5** We are playing football in the park yesterday morning.
- 6 I lost it at the party when we are dancing.
- 7 We aren't reading stories about strange animals in class yesterday.
- 8 She isn't thinking and she dropped her bag.

9

PRONUNCIATION

Rising and falling intonation



My brother was riding his bike. My dad wasn't working in the garden. Were they climbing in the mountains? Were you looking for footprints?

In pairs, ask and answer the questions.

What were you doing ...

yesterday at seven o'clock? ... last Saturday at one o'clock? ... last Monday evening at six o'clock?

READING

- 1 Look at the photos. What do you know about Loch Ness and the Loch Ness Monster?
- Read the article quickly and match the pictures A-C to the paragraphs 1-3.
- 3 Read the article again and answer the questions.
 - 1 When do people think they see things on the loch?
 - 2 What does 'loch' mean?
 - 3 How big is Loch Ness?
 - 4 Which has more water: the lakes of Wales and England or Loch Ness?



Loch Ness



Loch is the Scottish Gaelic word for 'lake'. Loch Ness is in the north of Scotland not far from Inverness. The loch is 230 m deep – it's the second deepest loch in Scotland – 36 km long and nearly 3 km wide. There's more water in Loch Ness than all the water in all the lakes in England and Wales. That's a lot of water for something to hide in!

The weather around the loch changes quickly. One minute it's sunny, the next it's cloudy, the next there's a bit of rain, and then it's sunny again. It can be a windy place, too. Clouds move quickly through the sky and on sunny days the clouds make shadows on the water. It's easy to think you see something in the water. When it's foggy, the fog sits on the loch and it's possible to think you see things then too.



Do you think there is a monster living in Loch Ness? If not, why do so many people think they see something?



The story of the Loch Ness Monster, or 'Nessie', started about 1,500 years ago. Then people called it a giant water animal. In the 1930s, a new road beside the loch brought more people to the area and more people started to see more strange things. In fact, over 1,000 people think they saw a strange animal in the loch.

There are several photos of some of the strange animals. Could any of them be Nessie?

88

3

1 Complete the table with the adjectives.

(EP

Nouns	cloud	fog	ice	rain	snow	sun	wind
Adjectives	cloudy						

2 Now match the adjectives to the symbols.















3 Complete the facts using the words in Ex. 1.

1 Wellington in New Zealand is a very _____ city. The _____ blows at more than 50 km an hour for more than half the year.

2 New York can be very _____ in winter. In some years, the _____ is more than 50 cm deep.

3 Valletta, the capital of Malta, has more _____ days than other cities in Europe. On most days there are no clouds in the sky.

4 Mawsynram in India is the wettest place in the world. There is _____ most days of the year and people always carry an umbrella.

4 How would you describe your town or city? Use the word from Ex. 1.

In summer, Odessa is a very sunny city. It is hot there from May to September.

LISTENING

- Peter was on holiday with a friend in Scotland last summer. They were looking for the Loch Ness monster. Listen and answer the questions.
 - 1 What was the weather like?
 - 2 What day of the week was it?
 - 3 What did Peter do after he woke up?
 - **4** What could Peter see on the other side of the loch?
 - **5** What did Peter think he could see in the water?
 - **6** Why did Peter wait before he took the photo?
 - 7 What did his friend see in the water?

SPEAKING

1 What other stories about strange animals do you know? Do you know the names of any mythological animals? Use the questions to help you with your ideas. Where does the animal live?

In which country?

In the forest / water / mountains?

What does it look like?

Is it big / small?

Does it fly?

Is it friendly / shy?

What is it called?

Are there any pictures or photos of it?

Is it real or just a story?

In pairs, tell your partner about your strange animal.

16 AMAZING ANIMALS

VOCABULARY



READING

Animals

1 Match the photos A-J to the words in the box.



bear	chicken	duck	elephant	insect
lion	monkey	mouse	rabbit	rat

Listen, check and repeat.

2 Complete the table with the words in Ex. 1. Which of the animals can you keep as pets?

Wild animals	Farm animals	Both

Now add other animals that you know.

- In pairs, discuss the questions.
 - 1 Which of the animals in Exercise 2 can help people?
 - 2 How do they help?
 - 3 What can they do?
- 4 Look at the photos on page 91. Are these wild animals, pets or farm animals?

Now read the story quickly. Which animal helped Jack?

- 5 Choose the best title for the story.
 - 1 A quiet walk in the forest
 - 2 Bear to the rescue
 - 3 Alone with a mountain lion
- 6 Read the story again and answer the questions.
 - 1 What time of year was it?
 - 2 Was Jack walking in this area for the first time?
 - 3 How many bears did he see?
 - 4 Was the bear afraid of Jack?
 - 5 What jumped onto Jack's back?
 - **6** Which was the larger animal, the mother bear or the mountain lion?
 - 7 What did the bear do next?
 - 8 What did the mountain lion do next?

?

ABOUT YOU

Il Watch the video then ask and answer the questions in pairs.

What animals do people in your family have? Do you like visiting zoos?

Why? / Why not? Is there any animal in particular that you like?





















One day in May, Jack Smith was walking in Northern Oregon. It was a place he liked walking in and he knew it well. He was walking along a path when he saw a black bear,

a female with her two babies. One was about a year old, the other was only a few months. Jack stopped to watch the bears. Because Jack walked along

the path regularly, the bear knew who he was. It wasn't afraid and it didn't try to attack him. While Jack was watching the bears, something large and heavy hit him from behind. It was a mountain lion! Jack tried to get away

from the mountain lion. Then, while he was fighting it, the mother bear ran towards him. But the bear didn't attack Jack, it attacked the mountain lion. The bear was much bigger than the mountain lion. While the mountain lion was attacking Jack, the bear stood on its two back legs and pulled the mountain lion off Jack's back. The mountain lion ran off into the trees. Then the bear went back onto its four feet and looked at Jack for a moment, before it walked back to look after its babies. Jack wasn't badly hurt. He was sure the bear recognised him

GRAMMAR

Past simple and past continuous

- 1 Look at this sentence from the story and answer the questions.
- **GRAMMAR REFERENCE AND PRACTICE PAGE 152**
- **7** Find three sentences with *while* in the story. Answer questions 2 and 3 in Ex. 1 about them.
- **?** Find all the other examples of the past simple and the past continuous in the story.
- Complete the sentences with the past simple and the past continuous.
 - 0 The boy was eating (eat) an ice cream when the monkey stole (steal) it. 1 The cats (sleep) outside when the rain
 - (start).
 - 2 While the girl (read) a book, her phone (ring).

and wanted to save his life.

He was walking along a path when he saw a black bear.

- 1 Which verb is past simple, and which verb is past continuous?
- 2 Which action, A or B, started first?
- 3 Which action, A or B, interrupted the other?
- **3** The teacher (arrive) while Katie and Adam (play) a computer game. (eat) her lunch when she 4 Lucy (hear) the news.
- **5** The boy (fall off) his board while he (skate) in the park.
- 5 Correct the mistakes with the past simple and past continuous.
- **1** When we looking for the lions at the zoo yesterday, we found the elephants.
 - 2 Yesterday while I came back home, I dropped my purse in the road.
- 3 When I waiting for the bus, I saw a monkey.
- 4 When we walk beside the lake, we heard a noise behind us.
- **5** It is snowing when I went there and very cold.
- 6 In pairs, take turns to say sentences with when or while and the past simple or past continuous. Use the verbs in the box and animals on page 90.

climb drive eat find open sit talk walk write run

While the man was driving along the road, a monkey jumped out of a tree.

READING

- 1 Look at the photos. How are these animals helping people? Do you think it is bad to use animals in this way? Discuss your ideas with your partner.
- 2 Read Part 1 of the article. Match two of the photos A–C to this part of the article. Then find three things that guide horses can do and two things that monkey helpers can do.
- 3 Look at the photos again. What do you think Part 2 of the article is about? Read it quickly to check your ideas. Then choose the correct answer for each gap.

B free **C** favourite 1 A busy 4 A arrives **B** brings C collects 2 A help **B** look C make 5 A shall **B** need C should 3 A tells **B** speaks C says 6 A project **B** activities C jobs

> □(1) 118

In pairs, look at all the choices for Ex. 5 again and answer the question.
How did you choose the correct answers?

Anima Friends

Animals can help people in many different ways. They can help people in their homes and in their daily lives. They can also save people when they are in danger, for example in the mountains or in the sea. When people think of animal helpers, most people think of guide dogs for the blind (people who can't see). But do you know about guide horses? These small horses help blind people move around a city or town. For example, they travel with them in taxis, cross roads and even help them get on and get off buses. Horses live much longer than dogs, so they can be with the person for a long time. Other animals can be helpers too. Monkeys are very clever and can look after people in many different ways. They can pick up your phone when you drop it. They can turn on the television for your favourite programme and turn off the television when it finishes. However, many people think that monkeys shouldn't be animal helpers because they are wild animals.





Most dogs are good at swimming but the dogs in the photo are very, very good at it. They work beaches in Italy during the summer, keeping people safe in the sea. They can jump from helicopters and fast boats, and ² people in danger in the water. 'Dogs don't get tired as quickly as we do,' ³ Emilio, their trainer. 'A dog is strong and it can swim fast. It gets to a swimmer faster than we can and then it the person back to the beach.' It takes three years to teach these dogs everything they 5 to know. Then they are ready to do their 6 . People often think of animals as their friends, but these amazing animals are much more than that.

TALKING POINTS

Were you surprised by any of the animal helpers in the article? Which ones? Why? Discuss your ideas with your partner.

VOCABULARY

Phrasal verbs

- 1 Match the phrasal verbs from Part 1 of the article to the meaning. Then complete each sentence with one of the phrasal verbs in the correct tense.
 - 1 get on
- a start something working
- 2 get off
- **b** stop something working
- 3 look after c take something off the floor
- 4 pick up d enter a bus, train, plane or boat
- 5 turn off e leave a bus, train, plane or boat
- 6 turn on
- f help someone when they are ill or cannot do something themselves
- **0** It was starting to rain when I got off the bus, so I opened my umbrella.
- 1 Please your bags from the floor and put them on the shelf.
- 2 Finally, the boat arrived to take us across the lake. But it was full and we couldn't
- 3 I can only do my homework when it's quiet. Please can you the radio?
- my mum when she was ill. I made her meals and drinks.
- 5 I woke up suddenly in the night and it was very dark, so I the light.

PRONUNCIATION /uː/ and /ʊ/

119

🗐 🤰 Listen to the sounds /uː/ and /ʊ/.

Then put the words in the box in the correct columns.

food look do foot good group move put suit took true two

/u:/ move /ʊ/ look

Listen and check. Then repeat.

LISTENING

Listen to the radio interview between Jim Townes and Sue Green. 121 Sue talks about things children learn from looking after pets. How many things does she talk about?

Now listen again and make notes in the chart 121 about what Sue says children learn from pets. Do you think Sue is right? What other things can children learn when they look after a pet?

Food Keeping them clean Animals, not toys







WRITING



PREPARE TO WRITE A story

GET READY Look at the three pictures. What does each one show?

PLAN In you have to write about all of the pictures. Read the questions and make notes.

- 1 What happened in the first (second, third) picture?
- 2 What was the end of the story?

WRITE Write the story shown in the pictures. Write 35 words or more.

IMPROVE In pairs, read your own story and your partner's. Check for mistakes. Give your partner two ideas to make their story better. Use your partner's advice and rewrite your story.

LIFE SKILLS SOCIAL RESPONSIBILITY

PROTECTING ANIMALS



LIFE SKILLS

Protecting animals

We can protect animals in the wild by:

- · making sure they have food and water
- making sure they have a safe place to live
- being kind to them.
- 1 Read the sentences. Answer the questions.

Animals are not toys.

We should be kind to animals.

- 1 Do you agree with the sentences? Why? / Why not?
- 2 Which sentence do you prefer? Why?
- 3 Do you have a pet? Have you ever visited an animal reserve or seen a wild animal?
- 2 Think of the animals in your country and answer the questions. In pairs, compare your ideas.

Which are in danger? What problems do they have? Can people help them? How?

- 3 Look at the title of the article and the photos. How do bees help us? Why is it important to protect bees? What is the bee collecting in the photo? Read the article quickly. Check your answers.
- 4 Read the text again. Are the sentences right (✓) or wrong (X)?
 - 1 Bees are not important animals.
 - 2 Bees help us to make candles.
 - 3 Bees are in danger in some places.
 - 4 Michaela has a blog.
 - 5 We cannot help protect bees and other insects.



Are bees important?

Bees are a very important part of our ecosystem. Bees pollinate plants. In fact, about 30% of the food we eat depends on bees. Bees help people in other ways too. For example, they make the honey we eat and wax for candles and cleaning wood.

In many areas of the world, bees are in danger. People build houses, offices and factories on their homes. Farmers use strong chemicals on plants to stop insects eating them. But these chemicals also kill bees.



How does Mikaila Ulmer help bees?

Mikaila Ulmer, from Texas, is a girl who has her own lemonade company.

She gives part of the money she makes selling lemonade and other products to charities to save bees. She teaches people about the importance of bees and how they help us. Mikaila has her own blog called Beelieve Blog. On her blog she shares information about her company and her projects.



How can we help bees and other insects?

There are a lot of different ways we can help protect bees and other insects. For example, we can:

- use fewer chemicals on plants
- learn more about organisations and people working to protect insects and their homes
 - learn more about insects and how they help us
 - start a blog on an animal or insect you think needs our help.



- Match the highlighted words in the text to the meanings.
 - 1 we use this to make candles
 - 2 moving pollen from one plant to another
 - 3 organisations helping something or someone and raising money
 - 4 all the plants and animals in one place and how they live together
 - **5** to keep safe



TALKING POINTS

Do you like bees or are you afraid of them? What other animals are in danger?

- Listen to Jayden and Alice talking. What are they talking about?
 - a They are talking about making honey.
 - **b** They are talking about birds and turtles in the wild.
 - **c** They are talking about rescue centres and volunteer jobs.
- Tisten again and write Alice or Jayden.

1	is looking at a website.
2	is afraid of bees.
3	says we get honey and wax from bees.
4	finds a centre with rabbits, cats, dogs

- has music lessons on Saturday mornings.
- 6 _____ is going to call to find out more.
- 8 Look at the list (a-f). Number the top three ways you think we can help animals. Compare your answers with your partner.
 - a We can donate money.

and rats.

- **b** We can **protect** animals.
- c We can volunteer our time.
- d We can make sure that animals have food and water.
- e We can protect their homes.
- **f** We can **find out ways to help** animals.
- 9 Complete the sentences with the words in the box.

dor	nate	make sure	protect	volunteer
	want to veekend		ın animal re	scue centre at
		e a lot of dif You can find	-	
3 l	want to	par	t of my poc	ket money to
a	n anima	al rescue cer	ntre.	
4 V	Ve need	toa	nimals have	e safe homes,
fo	ood and	water.		

PROJECT

A poster about protecting animals

In small groups, make a poster about protecting animals.

- Choose an animal. Is it a pet or a wild animal? How big is it?
- Design a small poster to help people know more about your animal. Include:
 - pictures of your animal or its home
 - · what your animal needs
 - how people can help your animal
 - how we can protect it.
- Take turns presenting your posters to another group.
- · Display posters in the classroom.

REVIEW 1 UNITS 13–16

VOCABULARY

1	1 Find the odd word out in each set.	
		nelicopter bicycle bus roundabout
	·	leep rest wide high
2	2 Read the definitions and complete the words.	
	1 You put this on to keep you dry when it is wet.2 You stop your car and wait when this is red. You go wher	rn_a_ nitis green t f c i h
	3 We get eggs and meat from this farm animal.	CC
	4 This is an animal and also something we use with our co	-
	5 Doing lots of this keeps you healthy.	e x i e
3	3 Complete the sentences with the correct form of the phrain the box.	asal verbs
	I I was late for school this morning because I the v	wrong hus! get on
	2 The football match starts in a few minutes. Please can yo	outhe TV? get off
	3 While I the train, I fell down and hurt my leg.	look after
	4 My sister was ill yesterday, so my dad stayed at home to	turn off
	5 It's important toyour mobile phone when you're	e at the cinema. turn on
	6 At the weekends, Irubbish at our local park.	
GF	GRAMMAR	
_	1 Choose the correct words to complete the sentences 1-4	. Then correct
0	the mistakes in the sentences 5–7.	
		liked the tennis match because Nadal and
		Brigor Dimitrov are playing. n Thailand, I visited many places and the most
		nteresting thing is eating the food there.
		t is raining in Taipei when we got there
	games. y	resterday.
2	2 Complete the sentences. Use the past simple or past con-	
	1 When I (arrive) at the party, my friend (sing	-
	2 I (walk) around the shops when I (meet) m 3 My dad (call) me while I (do) my homework	-
	4 I (not run) when I (hurt) my foot. I (hurt)	
	5 I (not see) any animals when I (walk) in the	
3	3 Give these people advice using should or shouldn't.	
	1 My running shoes are too small. 4 I	don't know the way to the museum.
	2 I really want a pet! 5 T	he weather's really hot and I want to go to

the beach.

3 I've got nothing to wear to my friend's party.

WRITING

1 Look at the three pictures. Write the story shown in the pictures. Use 35 words or more.







LISTENING

For each question, choose the correct answer. Listen to Tessa talking to her father about her friends. What problem does each person have?

Example:

	р		
0	Eva	G	

People	Problems
1 Leon	A foot hurts
2 Nat	B broken arm
3 Maddie	C feels sick
4 Ilsa	D has a cold
5 Greg	E headache
	F leg hurts
	G temperature
	H toothache

SPEAKING

- 1 Put the words in order to make questions.
 - 1 feel / how / you / start / when / do / school / holidays / the /?
 - 2 your / animal / favourite / what's /?
 - 3 weather / you / best / of / what / like / kind / do /?
 - 4 do / like / you / when / it's / doing / what / snowy / ?

In pairs, ask and answer the questions. Take turns to speak.

2 In pairs, talk about where you live. Take turns to speak.

Tell me about where you live.

I live in a small town. There's a park near the ...

1 WHAT ARE YOU WATCHING?



ABOUT YOU

How often do you watch TV?

Do you watch more TV on your laptop,
on your smartphone or on the television?



VOCABULARY



LISTENING

Television

Complete the sentences with the words in the box. Listen, check and repea

cartoons records	channels remote contro	live stream	on demand talent show	on TV the news	programme
-	•	•	can anythin	,	e.

2	I like to know what's happening in the world, so I watch every day.
3	TV with people is OK, but it's more fun watching, like <i>Tom and Jerry</i> .
4	Which do you want to watch?
5	Please give me the I want to turn on the television!
6	Watch our new tonight. There are six young singers. Choose the best.
7	My brother's a big of Manchester United. He watches all matches.
8	Our television can get more than 100 I never know what to watch.
9	I like choosing what to watch, so I watch most of my television
1(DEd Sheeran is playing a concert tonight in London and they are showing
	it on television, so I can watch it while he's playing.
11	When my dad goes on holiday, hehis favourite shows and watches

- them when he gets back.
- **12** Have you got a newspaper so we can see what's ____ this evening?

2 How do you watch television? In pairs, discuss the questions.

- 1 Do you often watch shows live, or do you watch them on demand?
- 2 Which programmes do you usually stream?
- 3 Do you like talent shows?
- 4 How many channels do you have at home?
- 5 Which cartoons do you like watching?

Listen to the conversation. Ella and Charlie meet in the street. What does Charlie invite Ella to do? Answer the questions.

- 1 When is the football match on?
- 2 Which channel does Ella think the game is on?
- **3** Why does Ella want to watch the game on a television and not on her laptop?
- 4 Where does Ella plan to watch the game?
- 5 Why does Ella want to watch it live?
- 6 What did Charlie's parents do last week?
- 7 What does Charlie ask Ella to do?
- 8 Where does Ella decide to watch the match in the end?

Future with going to

Look at the table and then complete the rule with one word.

l'm	I'm not		
He <mark>'s</mark>	He isn't		
She's	She isn't		watch the programme live.
It's	It isn't	going to	be on TV.
We 're	We aren't		watch the programme on demand.
You're	You aren't		
They're	They aren't		

SECOND SECURITY OF SECURITY O



PRONUNCIATION going to



Listen and repeat.

I'm going to watch it live at home on our big TV. I'm going to watch it at Charlie's on his home cinema.

Read and choose activities for next weekend for Michael and Chloe from the list.



Chloe loves all kinds of sport. She likes being outside and going to the park with her friends. She doesn't like playing video games, and on TV she only likes watching cartoons. She sometimes goes to the cinema.

In pairs, answer the questions.

1 What is Michael going to do? What isn't he going to do? He's going to visit the new computer games shop.

- 2 What is **Chloe** going to do? What isn't she going to do?
- 3 What are Michael and Chloe both going to do?
- Correct the mistakes in the sentences.
 - 1 I going to meet Grace at the park tomorrow.
 - 2 We are going play tennis at on Sunday.
 - **3** For my party I going to invite five friends.
- 4 You can call me this evening because I not going to watch the match.
- **5** They not going shopping this week.
- In small groups, ask and answer questions. Look at the times in the box and talk about your plans. Say some things you're going or not going to do.

next Sunday afternoon this evening next summer tomorrow morning

A: What are you going to do next Sunday afternoon?

B: I'm going to visit my granny and granddad. I'm not going to do any homework!

Visit the new computer games shop. Play tennis. Go to the cinema. Go swimming. Watch a pop concert on TV. Go for a walk.

Michael loves reading and going to the cinema. He doesn't go out with his friends very much, but he loves playing computer games and watching anything on TV. He likes watching tennis, but he doesn't play, and he sometimes goes swimming.



READING

- 1 Do you watch TV talent shows? How many can you name?
- **2** Read the questions and talk about your ideas with your partner.
 - a Do talent shows tell people what to say or can they choose?
 - **b** What different kinds of talent shows are there?
 - **c** What do winners of talent shows usually get?
 - **d** Who chooses the winners?
 - **e** Are talent shows live?



TALENT SHOWS What do you really know about talent shows?

Everyone knows *The Voice*! It's a talent show for people who want to become famous singers. All of the singers on the show are good and some of them are excellent! There are lots of other talent shows around the world as well. In many countries, talent shows are the most popular shows on TV.

There are shows like Got Talent for musicians, people doing magic, singers ... and lots more. There's a show for dancers, too. It's called *Strictly Come Dancing*. Every year there are new ideas for talent shows. There are even some national talent shows for robots and singing dogs!

Yes, most of the talent shows on TV are live. It's also possible to go to the **studio** and be a member of the **audience**. Then you can watch a talent show live on **stage**.

I'm sure you know the answer to this one.
Usually, the people watching the show on TV and in the theatre **vote for** who (or what!) they like best. Sometimes famous people are the **judges** as well. On *Masterchef*, only the professional chefs choose the winner.

In a competition there is always a winner. The winner of the final usually gets a prize and sometimes becomes a star. On some shows the runner-up gets a prize too and a few of them become stars. On a few shows, the winner gets nothing – but they often become famous!

Most of the time, the people on the shows can say, sing or do what they want to. Sometimes, the show tells them the words to say, so they are a bit like actors or **performers**. But this doesn't happen on all the shows.

- 3 Read the article quickly and check your ideas. Complete the article with questions from Ex. 2. Answer the questions about the article.
 - 1 What talent show is there for dancers?
 - 2 Where can people go to watch the show live?
 - 3 Who are the judges of talent shows?
 - **4** What happens to the runners-up on talent shows?
 - 5 Why are some of the people on talent shows a bit like actors?



TALKING POINTS

Which talent shows are popular in your country? Why? Which one do you like best? Why? Discuss with your partner.

Entertainment

1 Complete the sentences with the words from the article. Use each word

nce only.

1	She's the best cook on the show. I want her to win the		
2	There were eight singers on a small It was very crowded!		
	We went to see the live show in a very big		
	He won a talent show four years ago. Now he's a big		
5	Sometimes the person who comes second, t		
	, gets upset when another person wins.		
6	I'd love to be in the for <i>Got Talent</i> and		

7	The	for some talent shows is money
	ance to make an album.	

- 8 Talent shows often have three ____ and they choose the best person together.
- **9** Talent shows end with _____ and someone wins.
- **10** People can _____ their favourite person by text.
- **11** Some people like being on talent shows because they are _____ and like being on TV.
- 12 The _____ of a talent show always looks very surprised and happy of course.

2 Work with a partner. Take turns to ask and answer the questions.

- 1 Do you have any competitions in your school or your town? What are they?
- 2 Can you name any winners or runners-up from talent shows?
- 3 When did you last vote for someone on a talent show?
- 4 What do you think the best prize for a talent show is?
- 5 Would you like to be in the audience for a talent show? Why?
- 6 Would you like to be a performer in a talent show?
- 7 Do you usually agree with the judges on a talent show?
- 8 Which stars or famous people started by winning a talent show?

LISTENING

- Listen to Evie talking to her friend Ben about a talent show called *Singer Search*. Who won last night's show?
- Listen again. Which singer:
 - 1 had a fantastic voice?

watch the show live.

- **2** didn't choose the best song?
- **3** looked nervous?
- 4 did Ben vote for?

- 5 did Evie vote for?
- 6 wasn't a brilliant singer?
- 7 had fantastic clothes?
- 8 was the runner-up?





SPEAKING

1 Ask and answer with a partner.

- 1 What TV programmes do you like to watch?
- 2 What's your favourite programme?
- 3 What was the last thing you watched?
- 4 Where do you watch TV at home?
- **5** Do you watch TV alone or with your family?



18 MAGAZINES AND BOOKS TEEN Magazines

ABOUT YOU


▶ 12 Watch the video then ask and answer the questions in pairs.

What books do you like to read? What's your favourite book? Why do you like reading it? Does your school have a school newspaper or magazine? What do you like reading in your school newspaper/magazine?













VOCABULARY



LISTENING

Magazines

- 1 Look at the magazines. What do you think they are about? Discuss with your partner. Then match the magazine descriptions to the titles in the photos.
 - 1 Out and about on rough roads
 - 2 The latest football news
 - 3 Music, fashion, TV, bloggers and vloggers
- 4 Information on hundreds of animals
- 5 The newest and best films
- 6 All the new video games
- Which of these magazines would you like to read? Why? Tell your partner.
- 130
- Look at the words in the box. Match
- the words to the definitions. Listen and check. Then repeat.
 - 1 a written opinion about a book, film
 - 2 information about a product to make you buy it
 - 3 a written conversation usually between people
 - 4 a picture made using a camera

advertisement article cartoon headline information interview photograph review

- 5 facts about a situation, person or event
- 6 a funny drawing
- 7 the title of a magazine story in large letters
- 8 a piece of writing in a magazine

Listen to three friends. They're making plans for their school magazine.

What things do the friends want to include in their magazine?

- 1 Is the magazine going to be on paper or online?
- 2 Is it going to be weekly or monthly?

GRAMMAR

Making suggestions

1 Look at the four ways of making suggestions. Which one is different and why?

Why don't we write down some ideas now? Let's have some stories too.

Shall we include advertisements? Why not ask your dad about it?

Look at the way of making a promise. Is it a positive sentence or a question?

I will ask him tonight.

advertisements articles about albums book reviews film reviews cartoons information about the school interviews with teachers music reviews photographs stories video game reviews website addresses

A suggestion is a plan or idea that you want someone to think about. Look at the examples from the recording. The words in **red** are different ways of making suggestions.

A **promise** is when you tell someone that you will certainly do something. Look at the example from the recording. We use will + infinitive to make a promise.

GRAMMAR REFERENCE AND PRACTICE PAGE 154

- Put the words in the correct order to make suggestions or promises. Add a full stop or a question mark and start the sentence with a capital letter.
 - 1 we / don't / go / to / skatepark / why / the
 - 2 to / teach / you / play / I / tennis / will / how
 - 3 the / new / see / let's / film / Turkish
- 4 ask / come / Mina / why / to / not
- 5 meet / we / there / at / shall / eight
- 6 us / the / tickets / bus / will / for / I / buy
- **?** Complete the conversation. Use each phrase from Ex. 1 once. There is often more than one right answer.
 - Serena: 1 ask our teacher to help with the

magazine? Is that a good idea?

Oliver: No. She's very busy. I² write a note and give it to all the teachers.

Serena: No, that's not a good idea. ³

a notice on the school website.

- Oliver: Excellent idea.
- **Serena:** 4 write it now?

Oliver: OK. Magazine helpers wanted! **Serena:** Great! ⁵ write our names at

the bottom? Oliver: Good idea.

- Correct the mistakes in the sentences.
- **O** 1 Will we write a review about the film.
 - **2** Lets go to the library after school.

- **3** Why we write a review about the school play?
- 4 Shall we to put reviews in the magazine?

PRONUNCIATION Intonation

Listen and repeat the phrases from the conversation about the magazine.

No, that's not a good idea. No, I don't think so. Great! OK. Excellent idea. Good idea.

- In pairs, practise the conversation in Ex. 3.
- 7 >>> Work in small groups. Go to page 120.

READING

- 1 Look at two book covers. Do you know these stories? What are they about? Discuss your ideas with a partner.
- Read the reviews and check your ideas.





Annika



Friday Barnes, Girl Detective

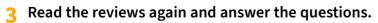
Friday Barnes, Girl Detective is about 11-year-old Friday Barnes. Her parents are always busy, so she spends her time reading. She reads lots of detective stories. Then some thieves steal some jewellery and, guess what, Friday is able to help her detective uncle catch them. When she gets a reward of \$50,000, she spends the money on going to a really good boarding school. The head teacher doesn't like Friday because she is different from the other students. Friday is clever, too, and she solves mysteries at the school with her friend Melanie.

I loved the book. I wanted to read it to the end **as** it's very exciting. This is the first Friday Barnes book, and I'm definitely going to read more.

Charlie and the Chocolate Factory

Charlie Bucket lives in a small house with his family. They're very poor. One day, Charlie finds some money on the street and he decides to buy a Wonka chocolate bar with it. When he opens the chocolate bar, Charlie finds a golden ticket inside. It's his lucky day! It's a ticket to visit Willy Wonka's famous Chocolate Factory. Charlie is very excited. Grandpa Joe is excited, too, because he can go on the visit with Charlie. As there are five golden tickets, four other children visit the factory as well. They all meet Willy Wonka and go around the factory. Lots of strange things happen! Only Charlie is left at the end, so he's the winner! What's the prize? Why not read the book and find out?

This book is very funny. I really liked it. It's so popular and there are two films of the book and a musical!



- 1 How old is Friday?
- 2 Why does she read a lot?
- **3** What does she like reading?
- 4 What does she do with the \$50,000?
- 5 What do Friday and Melanie do at the school?
- 6 What does Annika think of the book?
- 7 Where does Charlie get the money for the chocolate bar?

- 8 Who is Willy Wonka?
- 9 Who goes with Charlie to the factory?
- 10 Who wins the prize at the end?
- 11 What does Josh think of the book?



TALKING POINTS

Which of the two books would you like to read? Why?

VOCABULARY

as, because, so and when

- 1 Look at the reviews again. We use the words to connect ideas in sentences.
- Match the beginnings and endings of the sentences.
 - 1 The Head Teacher doesn't like Friday
 - 2 I wanted to read it to the end
 - **3** When he opened the chocolate bar,
 - 4 Charlie was left at the end,

- a as it's very exciting.
- **b** so he was the winner.
- **c** because she is different from the other students.
- **d** Charlie found a golden ticket inside.
- **2** Find more sentences with as, so, because, when in the reviews on page 104.
- 3 Complete the review of the play with the words from Ex. 1.

Romeo and Juliet

Romeo and Juliet is a really sad story about two young people. Their families don't want them to marry 1______ the families hate each other. However, Romeo and Juliet are in love and they get married. They know their families will be very angry, 2_____ they don't tell them. Juliet's family finds a husband for her. But she can't marry this man 3 she's already

by William Shakespeare

married to Romeo. Juliet is unhappy. She drinks something to make her sleep, so her family will think she's dead. Romeo finds Juliet first and thinks she's dead, so he kills himself. But Juliet isn't dead! ⁴______ she wakes up, she sees Romeo is dead and kills herself. That's the end! I saw the play at the City Theatre. The actors were all great. I loved it. Go and see it.

LISTENING

- Listen to part of the radio programme: *Good Morning Mike*. Phoebe phones in to review a film. What's the name of the film Phoebe is talking about?
- Listen to the review again. Are the sentences right (\checkmark) or wrong (x).
 - 1 Phoebe lives in London.
 - 2 The guitar player gets a job in a school.
 - **3** Everyone in the The School of Rock band is a teacher.
- **4** The School of Rock get first prize in Battle of the Bands.
- 5 Phoebe watched the DVD of the film last week.
- 6 Phoebe thinks the film is very good.

WRITING



PREPARE TO WRITE A review

GET READY Read the three reviews on pages 104 and 105 again. Which parts of the reviews *tell the story* of the book the writers' *opinions*? What tense do we use for writing a review?

PLAN Think about a film, play or book that you like. Make notes about: the story of the film, play or book; your opinion.

Organise your ideas into two paragraphs.

- Paragraph 1: the story of the film.
- Paragraph 2: your opinion.

WRITE Write your review of a film, a play or a book in about 50 words. Use the correct tenses. Connect your ideas with *as*, *because*, *so*, *when*.

IMPROVE In pairs, read your review and your partner's. Check for mistakes.

Rewrite your review and give it to your teacher for a class magazine.



CULTURE

BRITISH TV AROUND THE WORLD

- 1 In pairs, discuss the questions with your partner.
 - 1 Can you name any British TV programmes?
 - 2 Do you prefer watching cooking shows, nature programmes or dramas?
 - 3 How often do you watch TV in English?
- ? Read and match the photos (A-C) to the texts. Who do you think is the most similar to you?
- Match the headings to the texts.

Talent shows Nature shows Cooking shows

- Read the texts again and answer the questions.
 - 1 What does Brad like doing?
 - 2 What is Ryan's favourite show? Why?
 - 3 When do Eve and her family watch nature programmes?
 - 4 Why does Eve's brother like The Blue Planet?
 - 5 What music programme does Karen like? Why?
- 5 Complete the sentences with the highlighted words in the text.
 - 1 I love sea animals. I love swimming too and I'm taking a course, so I can go diving.
 - 2 When I go on nature walks I like taking photos of birds and animals in their
 - 3 I'm always at home to watch my favourite TV programme. I never it!
 - **4** We need to help our _____ and keep it clean.
 - 5 On talent shows people can sing, dance and do magic or .



TALKING POINTS

Do you know the programmes Ryan, Eve and Karen are talking about? Do you watch them? Which ones don't you like? Why?

FACTFILE British TV

British TV programmes are popular around the world. According to the BBC, there is an increase in people watching British TV in different countries. People watch programmes from their own countries too, but thanks to internet and cable TV, it's easier than ever to the watch international programmes. British talent shows, cooking shows, nature programmes and dramas are all popular with international viewers.

NTERTAINMEN'

Watching television is a popular free-time activity for many people around the world. Find out more about what young people are watching - and why.



RYAN Q New Zealand

My parents' friend Brad has a small restaurant in Auckland and he loves cooking. I sometimes go to visit him with my parents at weekends. When we go to his house, we walk around town during the day. Then, we love watching shows and competitions about cooking in the evening. Brad's favourite show is MasterChef because it gives him ideas for his restaurant. I prefer The Great British Bake Off because I love cooking and eating cakes and sweets!





I love going on nature walks with my family and watching wildlife.
In the evenings when it's too cold or too rainy to do things outside, my family and I like watching programmes about science or animals at home.
My older brother loves scuba diving so his favourite programme is The Blue Planet. Mum and I love watching Elephant Diaries. This TV show helps baby elephants return to their natural habitat.

KAREN O Northern Ireland

I have to do my homework first before I watch TV, but one programme my parents never miss is Britain's Got Talent. They love it when there are people on the show doing gymnastics or acrobatics.

I love music, singing and dancing.
I get bored watching Britain's Got
Talent because a lot of people on
the programme do other things. I'm
a good singer, so I prefer watching
The Voice in my free time.

136 6	Listen to John talking to his friend Amber about his homework. Which show is he going to write about?				
	a Horrible Historiesb Britain's Got Talent	c MasterChef Junior			
^{△)} 7	Listen again and choose the correct words, a or b. 1 John is doing homework				
	a for his German lesson2 John likes watching				
	a different programmes3 Amber watching co				
	a loves4 John likes learning	b dislikes			
	a new meals	b new songs			
	5 Amber what Horriba	le Histories is.			
	a doesn't know	b knows			
	6 John loves				
-1 0	a reading about nature				
136 ⁸	3 Listen to the conversation again and write the thing				

PROJECT

John likes about the programmes.

A TV programme timetable

You are working at a TV station and making plans for a new channel. In small groups, plan a programme timetable for Saturday day times from 10 a.m. to 2 p.m.

Make a list of possible programmes you think people like. Decide on the times of the programmes. Think of why the programmes are interesting and what people can learn from them.

Fill in the table in your notebook.

Time	Programme (title/name of programme or type of programme (comedy, nature show, drama)	Audience (children, teenagers, adults)	Why is the programme interesting?
10 a.m		It is for	People can
a.m.			learn

Present your ideas to another group. Tell the class about your programme timetable. Decide on which programme timetable you like best.

19 SCHOOL CAN BE FUN!



ABOUT YOU

What kind of school trips do you go on with your school? Do you enjoy them? What was the last school trip you went on? What did you do?

VOCABULARY

AND

LISTENING

Trip activities

- 1 Look at the photos of people on school trips. What
- activities are they doing? Match the photos A–J to the words and phrases in the box.

canoeing cooking on a fire dancing at a disco going on a nature walk going round a museum going to an amusement park sailing visiting a farm visiting an aquarium watching a show

- Listen and check. Then repeat.
- 2 In small groups, ask and answer the questions.
 - 1 Which of these activities do you do on school trips with your school?
 - 2 Which ones do you enjoy?
 - 3 Which ones would you like to try?
 - 4 Which ones would you not like to do? Why not?
- Listen to a teacher talking to a class about a school trip and answer the questions.
 - 1 Where is the Tall Trees activity centre?
 - 2 Which activities in Ex. 1 do you hear?
- For each question, write the correct answer in each gap. Write one word or a number or a date or a time. Then listen again and check.





















End-of-term school trip

for Year 8

Name of Activity Centre: Tall Trees

Date we leave:

Time to get to school:

What to bring for the journey:

Tall Trees

July

am

What to pack

✓ for water activities:
✓ for nature walks:
trainers and ⁵

GRAMMAR

have to | don't have to

1 Match the two halves	of the sei	ntences.			
1 Everyone has to be a	at school	a to eat.			
2 Mr Peters has to che		b smart clot	hes to the d	isco.	
3 You have to wear		c our unifor	m on the joເ	ırney?	
4 You don't have to br	ring anyth	ning d your name	es.		
5 Do we have to wear		e at eight o'	clock		
2 Now read the example	es and the	en complete the rule	es with a an	d b.	
_				have to bring anything to eat.	
Everyone nuo to be ut					
1 have to means		a no obligation: y	ou have a cl	hoice and you can do this if you	want.
2 don't have to means		•		pice. You can't say 'no'!	
3 Complete the table wi	ith the co	rrect form of <i>have to</i>	0.		
Obligation		No obligation		Question form	
I/you/we/they	gΩ	I/you/we/they	gΩ	I/you/we/they go	
He/she/it go	6 ·	He/she/it go	-	he/she/it go?	<i>.</i>
50		11c/311c/1t &c		Tie/Sine/ite	
get up early every day go sailing go swimming		go to the disco leave his phone share a bedroon		help with the cleaning do any schoolwork	
Make pairs of sentence	es about	Leo using <i>have to/do</i>	oesn't have t	to, can/can't.	
He has to get up early.	He can't s	tay in bed late.			
Correct the mistakes i	n the sen	tences.			
1 You need come! It's			3 Vo.	ı pay nothing for the disco. It's fr	امه:
2 We haven't to pay fo		_		i has to pack warm clothes for th	
2 We haven't to pay to	······	e park.		······································	•••••
PRONUNCIATION 1	have to	has to			
10	•				
Tisten and repea					
1 I have to go shop		3 Do you have	Ü		-
2 He has to do his	homewo	rk. 4 Does he hav	e to pay tod	ay? 6 She has to win this ma	itch.
O la naive cels and anous		ام مد مرما برمید امرانید	an't baya ta	/ann/ann/t	•••••
8 In pairs, ask and answ do this weekend. Use			on't nave to	/can/can t	
visit anyone?	go	shopping?	Do y	ou have to visit anyone this wee	kend?

Право для безоплатного розміщення підручника в мережі Інтернет має Міністерство освіти **Сатію Окраї АМ** ВЕ FUN!

do any cleaning?

go to bed early / late?

do any homework?

get up early / late?

No, I can stay at home if I want to.

READING

1 Read the first paragraph of the article. Do you think the flipped classroom sounds like a good idea? Why / why not?



THE FLIPPED CLASSROOM What's it all about?

In a normal classroom, the teacher stands at the front of the room and gives a lesson and the students listen and take notes. Then they go home and do their homework. In a flipped classroom, everything is the other way around. Students study at home from a textbook or online videos, and then discuss the topic and do 'homework' exercises or projects in class. Lots of schools are trying it, but is it a good idea? We spoke to a teacher and two students to find out more.

Penny – teacher

The flipped classroom is hard work for the teacher, especially at the beginning. You have to make videos of every topic in the textbook for the students to watch on their computers at home. That takes a really long time! But it means I can spend time in class helping students one-to-one. I love that – I wasn't able to do it before.

2 Caitlin - student

I love coming into the classroom ready to talk about the topic and feeling I understand it. In a normal class, I often feel nervous, because if I don't understand, I have to ask the teacher to stop the lesson and explain. But with a video, I can watch it as many times as I like until I understand it. It's great!

2 Read the article and answer the questions. Say Penny, Caitlin or Dylan.

Who said this about the flipped classroom?

- 1 If I need to, I can repeat parts of the lesson.
- 2 I like being able to explain things during the lesson.
- **3** Lots of us spent too much time talking to each other.
- **4** I don't have to be scared about what's going to happen in the lesson.
- **5** Getting everything ready wasn't easy.

In pairs, discuss the questions.

- 1 What do you think are the best/worst things about flipped classrooms?
- 2 Would you like to try it? For which subjects?

2 Dylan - student

We tried the flipped classroom for one term in maths, but there were a few problems. Some students didn't watch the videos before the lesson, so they couldn't do the exercises in class. Also, when the teacher was going round helping people, we found it really easy to stop working and just chat. We did a test at the end of the term and we all got terrible marks. I usually pass every test, but I failed that one.

VOCABULARY

School collocations



TALKING POINTS

- Match the verbs to the nouns to make
- phrases. Use the article on page 110 to help you. Some verbs go with than one noun.

do fail give get pass study from take

14 Watch the video about a school called Redroofs. In pairs, ask and answer the questions.

What do you like about your school? Is your school bigger or smaller than Redroofs? How many children are in your year? What subjects do you study? What are your teachers like?

a project homework a lesson marks a textbook an exercise notes a test

- Choose the correct words to complete the sentences.
 - 1 I took lots of *notes / projects* in my last lesson.
 - 2 I really hope I pass / fail this test!
 - **3** Some people like studying from *textbooks* / projects and other people prefer videos.
- 4 The maths teacher gave us six exercises / homework to do at home.
- **5** I'm doing a history *project / homework* at the moment, about the Romans.
- **3** Compare your school with the one in the article. Use the phrases in Ex. 1.

They study from the textbook at home, but we use ours in class.

LISTENING

- Maya goes to a boarding school. She sleeps there and only goes home for holidays. Listen to her describing her school. Number the photos in the order you hear about them.
- Listen again. Complete the article Maya wrote with the missing words.

I go to a boarding school called Hartland School. It has about 1 I have to share a bedroom with ² other girls. We can put ³ family on the walls. There's a library where we do our homework. We start studying at 4 every evening. We work really hard at my school. We even have lessons on ⁵ mornings! After homework, we can go to the ⁶ room to have some fun. We have meals in a big 7 and we have to help with the 8 afterwards. We have to do sports at my school. Next term, we're going to do 9

SPEAKING

- 1 Make a presentation about your perfect school. Work with a partner. Plan what you want to say. Think about:
 - a name for your school
 - the size of your school
 - places in your school
- what students can / can't do
- what students have to / don't have to do
- · what the teachers are like
- · what subjects you study
- Present your ideas to another pair. Which school sounds most fun to go to?

20 FAMILIES



AND

LISTENING

Family

ABOUT YOU

In pairs, tell your partner three things about your family. Use some of these words:

brother/sister child/children daughter/son father/mother

husband/wife

Complete the table with the words in the box and the family

words from About you. Listen and check. Then repeat.

aunt co	usin gra	andchild	granddaughter
grandfather	grandr	mother	grandparent
grandson	nephew	niece	uncle

Male	Female	Male or female

Listen to Kate describing her family. Complete her family tree with the names in the box. Then match the people in the photos to their names in the family tree.

Iris Jana Kasia Liz Rory Sue Wiktor


3 Make eight sentences about Kate's family tree. In pairs, compare your sentences with your partner's. Are any of your sentences the same?

Tony is Jessie's grandfather.

Marek is Jana and Karolina's dad.

- 4 Look at the photos. Describe the people using
- some of the words in the box.
- 5 Draw your own family tree. In small groups, describe the people in your family.

beautiful blonde dark fair good-looking old pretty short slim tall young



GRAMMAR Adverbs of manner

1 Look at the sentences from the listening and think about the words in red. These are adverbs of manner.

I know a bit of Polish but when people speak fast, I can't understand them! Jana plays the piano really well. She wins easily every time we play! Her family worked hard.

I have to hold it carefully because it's old.

- **SECOND SERVICE AND PRACTICE PAGE 157**
- 2 Look at the sentences in Ex. 1. Find three adverbs that don't end in -ly. Write their adjectives.
- **2** Look at the spelling rules below and then write the adverbs for the adjectives in the box.
- 4 Complete the questions with adverbs from Ex. 1 and 3. Then in pairs, ask and answer the questions.
 - 1 Do you do your homework ? **2** Can you sing ?
- Correct the mistakes in the sentences.
- **O** 1 Both teams played very good.
 - 2 I thought that film was really badly!

PRONUNCIATION The letter i

In pairs, look at the <u>underlined</u> letters. What sound does i make in the words? Put them into the correct column in the table. Listen and check.

child children find <u>i</u>nterest<u>i</u>ng k<u>i</u>nd qu<u>i</u>ckly qu<u>i</u>te s<u>i</u>ng slim wife s<u>i</u>ster

/I/ milk /aɪ/ night

Complete the advice with the words in the box. Change the adjective into an adverb where necessary.

careful correct difficult important interesting happy

R Complete the table about your family. Under *Interesting* information, put an adjective (e.g. clever) and a verb plus an adverb (e.g. sings badly). In groups, talk about the people in your table.

Choose the correct words to complete the rules.

- 1 Adverbs of manner describe how / when we do things.
- 2 We make many / all adverbs of manner by adding -ly to an adjective.

Adjective	Adverb
slow	slow <mark>ly</mark> (add - <i>ly</i>)
happ <mark>y</mark> carefu <mark>l</mark>	happily (change <i>y</i> to <i>i</i>) carefully (double the <i>l</i>)

bad	easy	loud	noisy
quick	quiet	won	derful

- **3** Do you speak on the bus?
- **4** Do you play music in your bedroom?
- 3 You should think about that very careful.
- 4 My friend ran really fastly in the race.

How to find your family history out about

- Families have lots of _____ stories in its past.
- It's not too to find out about your family history.
- Ask older family members about their parents and grandparents. They will talk for hours about this.
- Listen what they tell you.
- The most _____ thing you need to find out is when and where people were born.
- Write everything down _____ because you don't want mistakes in your family tree.

-	Interesting information	
Mum	clever	sings badly

READING

1 Look at the photo and describe it. What do you think it's like living in a big family? Write three ideas. Read the article quickly to see if your ideas are included.

What's it like to grow up in

146

a big family?

by Ella Blackstone

I am the oldest of eight children. To me, my family is completely normal, but other people find it amazing. So, for everyone who's interested, here's what it's like to grow up in a big family!

Remembering the names, ages and birthdays of all your family members is **really** difficult. My parents often call my brothers and sisters by the wrong names. This is **probably** why our pets never had names.

Some of my friends get money for doing jobs around the house, but we certainly don't. In



our house, the dishwasher is on nearly all the time, there are always clothes to wash or put away, and the tidying up never ends. We all have to help, even the little ones.

Every shelf in our house is full of prizes, for basketball, tennis, cricket and rugby. We are all really competitive. The clever ones want to be the cleverest, the pretty ones the prettiest, and the funny ones the funniest.

Being slow is not a good thing in a big family. You have to move quickly to get into the shower or to get the best seat in the minibus (big families don't have cars). And you have to eat fast, especially if there's cake in the house!

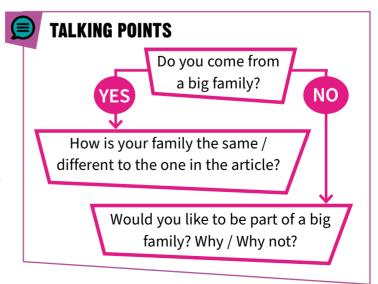
Yesterday, I saw my 7-year-old sister in my old dress. She probably got it from my 15-year-old sister, who gets most of my things. We have to share bedrooms, toys, and even our parents' time. Sharing is not always easy, but we are quite good at it, luckily.

Life in a big family has its ups and downs, but I love it.

2 Read the article again. Are the sentences right (\checkmark) or wrong (x)?

- 1 Ella has seven younger brothers and sisters.
- 2 Her family enjoyed choosing names for their pets.
- **3** Ella and her brothers and sisters earn money from helping around the house.
- **4** The younger members of Ella's family also have to do jobs.
- **5** The children in Ella's family do well at sport.
- **6** Ella says being fast is useful in a big family.
- **7** She says she gave an old dress to her seven-year-old sister.
- **8** Her family hate sharing everything with each other.

In pairs, compare your answers.



VOCABULARY

Adverbs of degree

- 1 Look at the adverbs in the article and match them to the meanings.
- **1** Which one means 'very much'?
 - 2 Which one means 'very close to'?
 - **3** Which one means 'not completely'?
- 4 Which one means '100% true'?
- 5 Which one means 'maybe'?
- **2** Complete each sentence with a different adverb from Ex. 1.
 - 1 Sally's my best friend. I like her.
 - **2** We all eat dinner together _____ every night.
 - 3 I'm not sure about this colour. It's nice, I suppose.
- 4 I don't know if Grace is coming to the party, but Tim is. I know that for sure.
- 5 'What's the time?' 'I'm not sure but it's about 2 o'clock.'
- **3** Work in pairs. Write three true and three false sentences about your family using the adverbs in Ex. 1. Take turns to read your sentences and guess which are true and which are false.

My brother's really tall. My mum's probably driving at the moment.

LISTENING

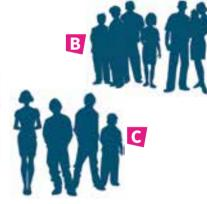
Listen to three young people talking about who they live with. Match the speakers to the pictures of families A-C.











Listen again. Who do you think is talking? Say Sammy, Sally or Harry.

- 1 I live with one of my grandparents.
- 2 I have to travel quite a long way to see my dad.
- **3** My sister is getting married soon.

- 4 I don't spend a lot of time with my cousins.
- **5** My brother and I sleep in the same room.
- 6 There are two families in my home.

WRITING



PREPARE TO WRITE

A description of your family

GET READY Read Sally's description. What kinds of words are missing from the gaps: grammar words or vocabulary words? Complete the description. Write ONE word for each gap. Example: 0 my

PLAN Make notes about your family.

WRITE Write a description of your family in 70 words or more.

I live with ⁰	parents in a t	:hree-bedro	oom
house. My grand	dfather lives 1	us as v	well –
he's in the room	n next ² m	nine. He tell	ls lots
of interesting st	ories. I've also	got four co	usins,
and I love seein	g ³ too. T	hey're 4	bit
older than me,	and they don't	look like m	ne.
I'm quite tall an	ıd I've got dark	hair, but th	ney're
short and they'	ve got fair hair.	Write soor	n and
tell me all abou	t ⁵ family	•	

IMPROVE In pairs, read your description and your partner's. Check for mistakes. Give your partner two ideas to make their description better. Use your partner's advice to rewrite your description.

LIFE SKILLS EMOTIONAL SKILLS

BEING A GOOD FRIEND



LIFE SKILLS

Being a good friend

A good friend understands your feelings; says sorry when they are wrong; understands you and knows when you have a problem.

1 Read the sentences and answer the questions.

It is better to have a few good friends than a lot of friends.

To know how someone else feels, put yourself in their shoes.

- 1 What do you think the sentences mean?
- 2 Do you agree with the sentences? Why? / Why not?
- 3 Which sentence do you prefer? Why?
- 2 Choose two qualities that you think are important in good friends. In pairs, compare your ideas. Now match the phrases from the box with the adjectives below.

attentive helpful honest kind positive reliable



Friends are an important part of our lives. It's sometimes difficult to make friends and it's not always easy to keep them. To have close friends, it's essential to be a good friend. The big question is what can you do to be a good friend and keep your friends?

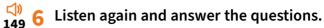
They listen carefully
They make me feel good
They are there for me when I have problems
They help me do my best
They always tell the truth
They will never do you wrong

- 3 Read the text. Match sections 1–3 to photos A–C. Are you a good friend?
- Complete the sentences with highlighted words from the text.
 - It's ______ to be a good friend to have friends.
 It's not always easy to make and keep _____ friends.
 Maybe your friend is worried about a bad in an exam.
- **4** Good friends give ____ and they tell you the best thing to do in a difficult situation.
- **5** It is sometimes important to be _____ so you can know yourself.
- **6** Remember that the longest _____ you have is with yourself.

- (1) 149
 - 5 Listen to Karl talking to Martha. What does Martha do?
 - **a** She tells Karl her problems.
- **b** She listens to Karl and tries to help him.
- **c** She calls Alex.

Good friends usually share interests and like doing the same things. They have fun together but they help each other in difficult times, too. For example, when someone gets a bad mark in an exam, does not get on the football team or feels sad or alone, a good friend tries to understand the situation and offers help.

Your friend is sad and you don't know what to do. Maybe you can call them, visit them or make them a card. When a friend is worried about an exam, you can help them study. If your friend doesn't get on the football team, you can practise together after school. Remember, a good friend listens carefully and gives advice when possible. So, listening to people and putting yourself in their shoes helps make, and keep, friends.



- 1 How do you know where Karl and Martha are?
- 2 Why is Karl feeling sad?
- 3 What did Karl do immediately after the argument?
- 4 According to Martha, what do good friends do?
- **5** Does Martha think Karl should call Alex that day?
- 6 When does Martha tell Karl to send a message?



TALKING POINTS

Who do you talk to when you need help and support? A friend? A family member? A teacher?

Now listen again and match the two halves of the sentences.

1

USEFUL LANGUAGE

1 Why don't you ... a wait until tomorrow.

2 I think you should ... b worry.3 You shouldn't ... c to wait.

4 It's a good idea ... **d** send him a message?



3

It's important to have friends to help you, but it's also necessary to know how to be alone and to be sure of yourself. Don't forget, the longest friendship in your life is with yourself!

PROJECT

A helpful poster

In small groups, choose the problem A or B below. Talk together and think of some advice and write ideas in your notebook. Use expressions from Ex. 7.

- Draw a picture of the situation you chose.
- Make a poster with your advice and a picture.
- Present your poster to another group or to the class.

I have no idea what to do. My best friend always says bad things about our friend Jack when he isn't with us. What should I do?

My friend Anna is very sad these days. She spends her weekends alone and doesn't want to go out. I'm worried about her. How can I help her?

REVIEW 1 UNITS 17–20

VOCABULARY

1 Write a word to link each group of words. Complete the words for them.

<pre>0 aunt</pre>	cousin	nepl	hew	niece		f <u>a</u> m	ıily	
1 study	pass	fail	tea	ach		S	О	
2 dance	music	frie	nds	fun		d	0	
3 headline	phot	ograph:	ıs	articles	advertisement	m	zie	
4 channel	remo	te cont	rol	the new	s programme	t	ei	n
5 winner	perfor	mer	priz	ze talei	nt show	С	р	n

2 Put the words in order to make questions. Then complete the answers with adverbs.

```
    1 can / dance / well / you / ?
    2 easily / you / new / do / things / learn /?
    3 always / you / school / speak / do / at / quietly /?
    No, I dance _____.
    No, I have to work very _____.
    No, sometimes I speak .
```

Complete the sentences with the words in the box

complete	the sentence.	o with ti	ie words iii t	iie box.		
album	cartoons	fan	reviews	star	the final	
1 The film	got good	in the n	ewspapers.		4 It's of	the talent show tonight. Then we'll
2 I love Ed	l Sheeran's firs	st	lis music's re	ally	know the r	name of the winner!
good.					5 My favourit	te film is Jennifer Lawrence.
•	brother watch	***************************************	on TV when	he	6 I'm a big	of rock music. I love it!

GRAMMAR

1 Read the rules about entering the talent show. Complete Emma's email to Lauren with the words and phrases in the box.

can can't don't have to have to x3

TALENT SHAW

Rules for entering

AGE: 14 or over

GROUPS: possible but only up to five people

PRICE TO ENTER: £10 per person

Just fill in the form on our website! Pay by 31 July.

••• ()	1
To: Lauren Date 2 May From: Emma	
I've got some information about the talent show. You 1 be 14	î
or over to enter. We ² enter as a group, but the group ³ have	
more than five people in it. If we	Ţ
want to enter, we ⁴ pay £10 each, and we ⁵ fill in a form on	
the website. We ⁶ pay yet; we	
can wait until the end of July. What do you think? Shall we do it?	

- 2 Choose the correct words to complete the sentences 1–3 and correct
- (a) the mistakes in the sentences 4–6.
 - 1 He drives very good / well.
 - **2** The weather there was very *good / well.*
 - **3** Shall / Can you come to my house at 7?
- 4 Why not to see a film?
- **5** Why not trying phoning her later.
- 6 Lets choose some more photographs.

LISTENING

Listen to a boy called Owen talking about a picture of his family. Listen and write the correct letter beside each name. Which person is Owen?

Nora	Colin	Abby
Lily	Rob	Liam
Grace	Max	Ryan



READING

1 Write the correct answer in each gap. Write ONE word in each gap.

Dear Daisy

I'm ⁰ <u>havir</u>	ng a great time on my	school trip here in Spain. I've mad	le 1
new frien	d. She's staying in ²	same activity centre as me. ³	name
is Natalia	me.		
Yesterday	morning, we went to	visit a museum. There were	
lots ⁶	very interesting thi	ngs there.	

See you soon.

SPEAKING

- 1 Put the words in order to make questions. Then in pairs, ask and answer the questions. Take turns to speak.
 - 1 kind / programmes / TV / like / you / do / what / of /?
 - 2 activities / do / after / what / you / do / school /?
 - 3 which / home / live / members / at / you / family / with / ?
- 2 Here are some pictures of different school trip activities. Do you like these activities? Say why or why not. Talk about the activities with your partner.
- 3 In pairs, ask and answer these questions. Which school trip activities do you like best? Then talk about school trips. Take turns to speak.

Do you think ...

going to museums is boring? visiting theme parks is expensive? going camping is fun? visiting a castle is interesting? going on a nature walk is exciting?

A: Which is more fun, learning in a classroom or learning on a school trip?

B: What school trips would you like to do in the future?







EXTRA ACTIVITIES WITH A TEACHER

UNIT 10

VOCABULARY AND READING, PAGE 58

2

Quiz result

More Yes than No answers.

You are careful with your money and want to buy things for a good price. You usually think and look before you buy.

More No than Yes answers.

You love clothes and shopping, and you like spending money. You don't always think before you buy and you spend a bit too much sometimes.

UNIT 10

PREPARE TO WRITE, PAGE 61

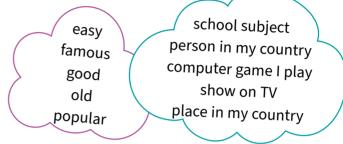
Well, I found a great jacket on the internet. It was black and it had a really cool design on the back. You can't pay in cash of course, so my mum paid for it with her credit card. After that, we waited and waited but it didn't come. After two weeks I emailed the company, but they didn't answer. Then, six days later, it finally arrived. But the jacket was the wrong size. It was too small and it was blue. I returned it and asked them to send me the right one, but they emailed me to say they didn't have one in my size in black. And my mum is still waiting for them to return her money.

UNIT 12

GRAMMAR, PAGE 69

7 Write true sentences with superlatives. Use the ideas below or your own ideas.

The most famous person in my country is the president.



Compare your answers with a partner.

UNIT 18

GRAMMAR, PAGE 103

7 In small groups, plan a class magazine.

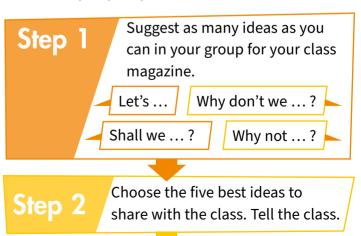
Think about the questions.

What would you like:

- your class magazine to be called?
- to include in your class magazine?

Do you want it to be a paper magazine or an online one?

Is the magazine going to be weekly, monthly, termly or yearly?



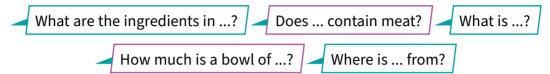
Step 3

As a class, discuss and choose the best three ideas.

SPEAKING, PAGE 67

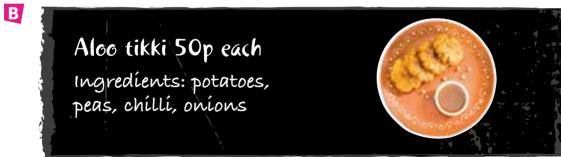
3 Student A will ask you for information about dishes A-C. Answer his or her questions.

Then ask Student A questions about items D-F on page 67. Use the following questions to help you.



Then choose the dish you want to buy.










SPEAKING, PAGE 67

Student A, ask Student B questions about items A-C on page 67. Then choose the dish you want to buy. Use the following questions to help you.



Student B will ask for information about these dishes. Answer his or her questions.







SPORTS

do athletics /duː æθˈletɪks/ займатися легкою атлетикою

do gymnastics /duː dʒɪmˈnæstɪks/ займатися гімнастикою

go cycling /gəʊ 'saɪklɪŋ/ займатися велоспортом

go sailing /gəʊ 'seɪlɪŋ/ займатися вітрильним спортом

go skating /gəʊ 'skeɪtɪŋ/ кататися на ковзанах go snowboarding /gəʊ 'snəʊbɔːdɪŋ/ кататися на сноуборді

go surfing /gəʊ 'sɜːfɪŋ/ займатися серфінгом play badminton /pleɪ 'bædmɪntən/ грати в бадмінтон

play baseball /pleɪ 'beɪsbɔːl/ грати в бейсбол play hockey /pleɪ 'hɒki/ грати в хокей play rugby /pleɪ 'rʌgbi/ грати в регбі play table tennis /pleɪ 'teɪbl tenɪs/ грати в настільний теніс

play volleyball /pleт 'voliboxl/ грати в волейбол

SPORTS EQUIPMENT

ball /bɔːl/ м'яч
bat /bæt/ бита
board /bɔːd/ дошка
racket /ˈrækɪt/ ракетка
stick /stɪk/ ключка

UNIT 2

DAILY ROUTINES

brush your hair /brʌʃ jɔːr heər/ *poзчicyвати* волосся

check your messages /t∫ek jɔːr 'mesɪdʒɪs/ *перевіряти повідомлення*

clean your teeth /kliːn jɔːr tiːθ/ чистити зуби get dressed /get drest/ одягатися have breakfast /hæv 'brekfəst/ снідати leave the house /liːv ðiː haʊs/ виходити з дому prepare your school bag /prɪˈpeər jɔːr skuːl bæg/

put on your shoes /put on joir fuiz/ взуватися tidy your room /'taidi joir ruim/ прибирати кімнату

wake up /weik лр/ прокидатися

збирати ранець до школи

FOOD

avocado /ˌævəˈkɑːdəʊ/ αвοκαдο **bread** /bred/ хліб cabbage /ˈkæbɪdʒ/ капуста cereal /ˈsɪəriəl/ пластівці cheese /tsixz/ cup cucumber /ˈkjuːkʌmbər/ огірок fish /fɪʃ/ риба **fruit** /fruːt/ φργκm, φργκmu honey /ˈhʌni/ мe∂ hot chocolate /hpt 'tſpkələt/ гарячий шоколад **jam** /dʒæm/ джем, варення mango /ˈmæŋqəʊ/ манго pasta /ˈpæstə/ nacma, макаронні вироби rice /rais/ puc toast /təʊst/ mocm vegetables /'vedqtəbəlz/ овочі yoghurt /'jpgət/ йогурт

MUSIC

classical music /ˈklæsɪkəl ˈmjuːzɪk/ класична музика

drums /dɹʌmz/ барабани

electric guitar /ɪˈlektrɪk qɪˈtɑːr/ електрогітара

hip-hop /'hiphop/ xin-xon

jazz /dʒæz/ джаз

keyboard /ˈkiɪbɔɪd/ клавішний інструмент

opera /ˈɒpərə/ onepa

piano /piˈænəʊ/ фортепіано

рор /рор/ поп-музика

rap /ræp/ pen

rock /rok/ adjective/ рок

saxophone /'sæksəfəʊn/ саксофон

sopilka /sp'pɪlkə/ coniлка

soul /səʊl/ adjective/ соул

violin /ˌvaɪəˈlɪn/ скрипка

MUSIC PHRASES

become a singer /bɪˈkʌm ə ˈsɪŋər/ *cmamu cniваком / спiвачкою*

become famous /bɪˈkʌm ˈfeɪməs/ *cmamu* відомим (-ою)

give a concert /gɪv ə 'kɒnsət/ давати концерт

go on tour /gəʊ ɒn tʊər/ ïxamu в тур

make a music video /rɪˈkɔːd ə ˈmjuːzɪk ˈvɪdiəʊ/

створювати музичне відео

play in a band /pleɪ ɪn ə bænd/ грати в

музичному гурті

record an album /rɪˈkɔːd ən ˈælbəm/ записати

альбом

teach music /tixtʃ 'mjuxzīk/ навчати музиці

UNIT 4

ADJECTIVES

amazing /əˈmeɪzɪŋ/ неймовірний (-а)

awesome /ˈɔːsəm/ вражаючий (-а)

brilliant /'brɪliənt/ блискучий (-а), розкішний (-а),

чудовий (-а)

fantastic /fæn'tæstɪk/ фантастичний (-а)

fine /faɪn/ гарний (-а)

great /greɪt/ чудовий (-а)

horrible /ˈhɒrəbl/ жахливий (-а)

lovely /ˈlʌvli/ милий (-a), приємний (-a)

ΟΚ /əʊˈkeɪ/ *добре*

perfect /ˈpɜːfɪkt/ ідеальний (-a), бездоганний (-a)

really good /rɪəli qʊd/ дійсно гарний (-а)

terrible /'terəbl/ жахливий (-а)

wonderful /ˈwʌndəfəl/ чудовий (-a)

EMOTIONS

afraid /əˈfreɪd/ наляканий (-а)

angry /ˈæŋgri/ злий (-a)

glad /glæd/ радісний (-a)

happy /ˈhæpi/ *щасливий* (-а)

interested /'ɪntrəstɪd/ зацікавлений (-а)

nervous /'naːvəs/ знервований (-а)

sorry /ˈsɒri/ засмучений

surprised /səˈpraɪzd/ здивований (-а)

upset /лр'set/ сумний (-а)

worried /'wʌrid/ стурбований (-а)

HISTORICAL EVENTS

climb /klaɪm/ підніматися (вгору)
cross /krɒs/ перетинати, переходити (міст/
вулицю/дорогу)
die /daɪ/ помирати
open /'əʊpən/ відкривати
paint /'peɪnt/ малювати фарбами
play /pleɪ/ грати
publish /'pʌblɪʃ/ опублікувати
receive /rɪ'siːv/ отримувати
record /rɪ'kɔːd/ записувати (пісню/альбом)
travel /'trævəl/ подорожувати

BUILDINGS

castle /ˈkɑːsl/ замок, фортеця
cathedral /kəˈθiːdrəl/ собор
ceiling /ˈsiːlɪŋ/ стеля
church /tʃɜːtʃ/ церква
floor /flɔːr/ підлога, поверх
palace /ˈpælɪs/ палац
roof /ruːf/ дах
square /skweə/ площа
stairs /steəz/ сходи
statue /ˈstætʃuː/ статуя

UNIT 6

JOBS

actor /ˈæktə/ ακπορ artist /ˈaːtɪst/ художник, художниця cook /kʊk/ κухар, кухарка dentist /'dentist/ зубний лікар, зубна лікарка engineer /ˌendʒɪˈnɪə/ інженер, інженерка factory worker /ˈfæktəri wɜːkə/ працівник (-ця) фабрики farmer /ˈfɑːmə/ фермер, фермерка manager /ˈmænɪdʒə/ менеджер, менеджерка mechanic /mɪˈkænɪk/ механік, механікиня model /'mpdəl/ модель nurse /nass/ медбрат, медсестра **photographer** /fə'tɒqrəfə/ φοποεραφ, фотографиня pilot /'paɪlət/ пілот, пілотеса police officer /pəˈliːs ˈɒfɪsə/ поліцейський, поліцейська shop assistant /[pp əˈsɪstənt/ продавець, продавчиня sports coach /spɔːts kəʊtʃ/ тренер, тренерка

WORK

boss /bos/ керівник, керівниця
busy /ˈbɪzi/ зайнятий (-a)
customers /ˈkʌstəməz/ клієнти, покупці
earn /зːn/ заробляти
office /ˈɒfɪs/ офіс
staff /staːf/ персонал

HOLIDAY ACTIVITIES

buy presents /baɪ 'prezənts/ купувати подарунки do water sports /du 'wɔːtə ˌspɔːts/ займатися водними видами спорту go camping /gəʊ 'kæmpɪŋ/ ходити в походи go sightseeing /gəʊ 'saɪtsiːɪŋ/ ходити на екскурсії, оглядати визначні місця go to the beach /gəʊ tə ðə biːtʃ/ ходити на пляж lie on the beach /laɪ pn ðə biːtʃ/ лежати на

ride a bike /raɪd ə baɪk/ кататися на велосипеді stay at a hotel /steɪ ət ə həʊ'tel/ зупинитися/ проживати в готелі

take photos /teɪk ˈfəʊtəʊz/ фοmoграфувати

HOLIDAYS

пляжі

airport /'eəpɔːt/ aeponopm
coach /kəʊtʃ/ aвтобус
ferry /'feri/ паром
flight /flaɪt/ політ, переліт
guidebook /'gaɪdbʊk/ путівник
map /mæp/ мапа
passport /'pɑːspɔːt/ паспорт
station /'steɪʃən/ станція, вокзал
suitcase /'suːtkeɪs/ валіза
ticket /'tɪkɪt/ квиток
tour guide /tʊə gaɪd/ гід, екскурсовод
tourist /'tʊərɪst/ турист, туристка

UNIT 8

BEDROOM FURNITURE

armchair /ˈɑːmˌtʃeə/ крісло
blanket /ˈblæŋkɪt/ ковдра
bookshelf /ˈbʊkʃelf/ книжкова полиця
carpet /ˈkɑːpɪt/ килим
chest of drawers /tʃest əv drɔːz/ комод
cupboard /ˈkʌbəd/ кухонна шафа
curtains /ˈkɜːtənz/ штори
cushion /ˈkʊʃən/ диванна подушка
lamp /læmp/ лампа
mirror /ˈmɪrə/ дзеркало
photographs /ˈfəʊtəgrɑːfs/ фотографії

FREE-TIME ACTIVITIES

draw pictures /drɔː 'pɪktʃəz/ малювати (малюнки/картини) олівцем
listen to music /ˈlɪsən tə ˈmjuːzɪk/ слухати музику
listen to songs /ˈlɪsən tə sɒŋz/ слухати пісні
paint pictures /peɪnt ˈpɪktʃəz/ малювати
(малюнки/картини) фарбами
play computer games /pleɪ kəmˈpjuːtə geɪmz/
грати в комп'ютерні ігри
play the drums /pleɪ ðə drʌmz/ грати на
барабанах
play the guitar /pleɪ ðə gɪˈtɑː/ грати на гітарі
play music /pleɪ ˈmjuːzɪk/ грати музику
read a blog /riːd ə blog/ читати блог
read magazines /riːd ˌmægəˈziːnz/ читати
журнали

read stories /riːd 'stɔːriz/ читати історії write a blog /raɪt ə blog/ вести блог write a diary /raɪt ə 'daɪəri/ вести щоденник write music /raɪt 'mjuːzɪk/ писати музику write songs /raɪt sɒŋz/ писати пісні write stories /raɪt 'stɔːriz/ писати історії

CLOTHES

boots /buːts/ чоботи

cap /kæp/ кепка
gloves /glʌvz/ рукавички
jumper /ˈdʒʌmpə/ джемпер, светр
scarf /skɑːf/ шарф
socks /sɒks/ шкарпетки
suit /suːt/ костюм (чоловічий)
sunglasses /ˈsʌnˌglɑːsɪz/ сонцезахисні окуляри
swimming costume /swimin kos.tʃuːm/
купальник
swimming shorts /swimin ʃɔːts/ плавки
tie /taɪ/ краватка
trainers /ˈtreɪnəz/ кросівки

MATERIALS

cork /kɔːk/ корок
cotton /ˈkɒtən/ бавовна
leather /ˈleðə/ шкіра
metal /ˈmetəl/ метал
plastic /ˈplæstɪk/ пластик
wool /wʊl/ вовна, шерсть

UNIT 10

BUYING AND SELLING

bill /bɪl/ рахунок, квитанція
cash /kæʃ/ готівка
discount /'dɪskaʊnt/ знижка
price /praɪs/ ціна, вартість
purse /pɜɪs/ гаманець
receipt /rɪ'siɪt/ чек
sale /seɪl/ розпродаж
wallet /'wɒlɪt/ гаманець, дамська сумочка

PHRASES WITH FOR

I sold my old games console **for** 50 euros. Я продав (-ла) свою стару ігрову приставку за 50 євро.
I bought these new shoes **for** the party. Я придбав (-ла) ці нові черевики для вечірки.

We need to have our project finished **for** next Wednesday. *Mu повинні завершити цей проєкт до наступної середи.*

Spain is famous **for** its food and climate. *Іспанія* відома своєю їжею та кліматом.

'Sneakers' is the American English word **for** 'trainers'. "Снікерси" - це американська назва "кросівок".

EP VOCABULARY LIST

UNIT 11

FOOD

burger /'bsxqə/ бургер chicken legs /ˈtʃɪkɪn leqz/ курячі гомілки **chili** /ˈtʃɪli/ перець чилі chips /t[ɪps/ смажена картопля cola /ˈkəʊlə/ кола cream /krixm/ вершки **curry** /ˈkʌri/ карі (страва) fresh vegetables /freʃ 'vedʒtəblz/ свіжі овочі fried onions /fraɪd 'ʌnjənz/ смажена цибуля grapes /greips/ виноград grilled meat /grɪld mixt/ м'ясо на грилі lemonade /ˌleməˈneɪd/ лимонад mineral water /ˈmɪnərəl ˈwɔːtər/ мінеральна вода noodles /'nuːdəlz/ локшина omelette /'pmlət/ омлет pancakes /ˈpænkeɪks/ млинці, панкейки pasta with tomato sauce /ˈpaːstə wɪð təˈmaːtəʊ sois/ nacma з томатним соусом mushroom / mʌ[ruːm/ ερυδ salad /'sæləd/ салат seafood /'sixfuxd/ морепродукти soft drinks /spft drɪnks/ безалкогольні напої strawberry /ˈstrɔːbəri/ полуниця sweets /swixts/ солодощі

UNIT 12

TECHNOLOGY

e-reader /ˈiːriːdə/ електронна книга
fitness tracker /ˈfɪt.nəs ˌtrækə/ фітнес трекер
games console /ˈgeɪmz ˌkɒnsəʊl/ ігрова
приставка
headphones /ˈhedfəʊnz/ навушники
keyboard /ˈkiːbɔːd/ клавіатура

laptop /ˈlæptɒp/ ноутбук
mouse /maʊs/ комп'ютерна миша
play games /pleɪ ˈgeɪmz/ грати в ігри
printer /ˈprɪntə/ принтер
screen /skriɪn/ екран
smartphone /ˈsmɑːtfəʊn/ смартфон
speaker /ˈspiːkə/ колонка
tablet /ˈtæblət/ планшет

COMPUTERS AND THE INTERNET

buy clothes /baɪ kləʊðz/ купувати одяг chat online /tfæt 'pn,laɪn/ спілкуватися онлайн chat (with) friends /tʃæt tə frendz/ спілкуватися з друзями digital /ˈdɪdʒɪtəl/ цифровий download /ˌdaʊnˈləʊd/ завантажувати download music /ˌdaʊnˈləʊd ˈmjuːzɪk/ завантажувати музику download videos /ˌdaʊnˈləʊd ˈvɪdiəʊz/ завантажувати відео **go online** /gəʊ 'ɒnˌlaɪn/ виходити в інтернет machine /məˈʃiːn/ машина, устаткування memory /'meməri/ пам'ять save /seiv/ зберігати software /'spftweə/ програмне забезпечення surf the internet /saxf ði 'ɪntənet/ шукати (щось) в інтернеті; "сидіти" в інтернеті virus /'vaɪərəs/ вірус visit websites /'vɪzɪt 'websaɪts/ відвідувати веб-

watch videos /wptʃ 'vɪdiəʊz/ дивитись відео

сайти

ILLNESS

broken arm /ˈbrəʊkən ɑːm/ зламана рука cold /kəʊld/ застуда a headache /ə ˈhedeɪk/ головний біль hurt /hɜːt/ боліти, спричиняти біль hurts /hɜːts/ (щось) болить a pain /ə peɪn/ біль feel sick /sɪk/ відчувати нудоту a stomach ache /ˈstʌmək eɪk/ біль у животі/ шлунку a temperature /ə ˈtemprət[ə/ температура

toothache /ˈtuːθeɪk/ зубний біль

HEALTH

do a race /duː ə reɪs/ брати участь у забігах do some exercise /duː səm 'eksəsaɪz/ виконувати фізичні вправи

do some exercises in a gym /duː səm ˈeksəsaiziz in ə dʒim/ тренуватися у спортзалі eat well /iːt wel/ добре харчуватися enter a race /ˈentər ə reis/ взяти участь у перегонах

feel healthy /fiːl 'helθi/ почуватися здоровим get fit /get fɪt/ прийти у (гарну) форму get some exercise /get səm 'eksəsaiz/ отримувати фізичні навантаження, виконувати фізичні вправи

have a rest /hæv ə rest/ відпочивати keep fit /kiːp fɪt/ тримати тіло у формі sleep well /sliːp wel/ добре спати stay healthy /steɪ 'helθi/ залишатися/бути здоровим (-ою)

take a rest /teɪk ə rest/ взяти перепочинок try some exercises in a gym /traɪ səm 'eksəsaɪzız ın ə dʒɪm/ спробувати тренування у спортзалі

UNIT 14

PLACES IN A TOWN

bank /bænk/ банк

bridge /brɪdʒ/ міст
bus station /ˈbʌs ˌsteɪʃn/ автостанція,
автовокзал
bus stop /ˈbʌs stɒp/ автобусна зупинка
café /ˈkæfeɪ/ кафе
car park /ˈkɑː pɑːk/ паркінг
cinema /ˈsɪnəmə/ кінотеатр
hospital /ˈhɒspɪtəl/ лікарня
hotel /həʊˈtel/ готель
library /ˈlaɪbrəri/ бібліотека
market /ˈmɑːkɪt/ ринок
museum /mjuːˈziːəm/ музей
petrol station /ˈpet.rəl ˌsteɪʃən/ автозаправна
станція

police station /pəˈliːs ˌsteɪʃən/ відділення поліції post office /ˈpəʊst ˌɒfɪs/ поштове відділення playground /ˈpleɪgraʊnd/ дитячий ігровий майданчик

restaurant /ˈrestront/ ресторан
roundabout /ˈraʊndəbaʊt/ кільцева розв'язка
shop /ʃop/ магазин, крамниця
sports centre /ˈspɔːts ˌsentə/ спортивний центр
train station /ˈtreɪn ˌsteɪʃən/ залізнична станція,
залізничний вокзал

supermarket /ˈsuːpəmɑːkɪt/ супермаркет swimming pool /ˈswɪm.ɪŋ ˌpuːl/ басейн street /striːt/ вулиця theatre /ˈθɪətə/ meamp traffic lights /ˈtræfɪk laɪts/ світлофор university /ˌjuːnɪˈvɜːsəti/ університет

EP VOCABULARY LIST

COMPOUND NOUNS

cycle tour /'saɪkl tʊə/ велотур
guidebook /'gaɪdbʊk/ путівник
postcard /'pəʊstkɑːd/ листівка
raincoat /'reɪnkəʊt/ плащ, дощовик
tour guide /tʊə gaɪd/ гід, екскурсовод
walking tour /'wɔːkɪŋ tʊə/ пішохідна екскурсія

UNIT 15

GEOGRAPHICAL FEATURES

cliff /klɪf/ скеля, бескид
deep /diɪp/ глибокий (-a)
field /fiːld/ поле
high /haɪ/ високий (-a)
island /ˈaɪlənd/ острів
lake /leɪk/ озеро
long /lɒŋ/ довгий (-a)
mountain /ˈmaʊntɪn/ гора
river /ˈrɪvə/ річка
snow /snəʊ/ сніг
water /ˈwɔːtə/ вода
wide /waɪd/ широкий (-a)

THE WEATHER

cloudy /ˈklaʊdi/ хмарний
foggy /ˈfɒgi/ туманний
icy /ˈaɪsi/ крижаний
rainy /ˈreɪni/ дощовий
snowy /ˈsnəʊi/ сніжний
sunny /ˈsʌni/ сонячний
windy /ˈwɪndi/ вітряний

UNIT 16

ANIMALS

bear /beə/ ведмідь
chicken /'tʃıkın/ κурка
duck /dʌk/ καчκα
elephant /'elɪfənt/ слон
insect /'ɪnsekt/ κοмαχα
lion /laɪən/ лев
monkey /'mʌŋki/ мавпа
mouse /maʊs/ миша
rabbit /'ræbɪt/ кролик
rat /ræt/ щур

PHRASAL VERBS

get off /get of/ виходити (з транспортного засобу)

get on /get pn/ cidamu (у транспортний засіб) look after /lvk 'aːftə/ доглядати за (кимось/ чимось)

pick up /pɪk ʌp/ niднiмати, niдбирати turn off /tɜːn ɒf/ вимикати turn on /tɜːn ɒn/ вмикати

TELEVISION

cartoon /kaː'tuːn/ мультфільм
channels /'tʃænəlz/ телевізійні канали
fan /fæn/ фанат
live /laɪv/ наживо (про концерт)
the news /ðə njuːz/ новини
on demand /pn dɪ'maɪnd/ на вимогу
on TV /pn ˌtiː'viː/ по телебаченню
programme /'prəʊgræm/ телевізійна програма
record /rɪ'kɔɪd/ записувати
remote control /rɪ'məʊt kən'trəʊl/ пульт
stream /striɪm/ транслювати

ENTERTAINMENT

audience /ˈɔːdiəns/ глядачі, аудиторія
competitions /ˌkɒmpəˈtɪʃənz/ змагання
the final /ðə ˈfaɪnəl/ фінал
judges /dʒʌdʒɪz/ судді
performers /pəˈfɔːməz/ виконавці, артисти
prize /praɪz/ приз
runner-up /ˌrʌnərˈʌp/ учасник (-ця) змагань, що
посів (-ла) друге місце
stage /steɪdʒ/ сцена
star /stɑːr/ зірка
studio /ˈstjuːdiəʊ/ студія
talent show /ˈtælənt ʃəʊ/ шоу талантів
vote for /vəʊt fə/ голосувати за
winner /ˈwɪnə/ переможець, переможниця

UNIT 18

MAGAZINES

advertisement /əd'vɜːtɪsmənt/ реклама article /ˈɑːtɪkl/ cmammя cartoon /kɑː'tuːn/ мультфільм headline /ˈhedlaɪn/ заголовок information /ˌɪnfəˈmeɪʃən/ інформація interview /ˈɪntəvjuː/ інтерв'ю photograph /ˈfəʊtəgrɑːf/ фотографія review /rɪˈvjuː/ відгук, рецензія

AS, BECAUSE, SO AND WHEN

I don't like talent shows **because** they are boring. Мені не подобаються шоу талантів тому, що вони нудні.

My parents love watching *Britain's Got Talent* **as** it's so much fun. *Моїм батькам подобається* дивитись "Британія має талант", тому що це дуже весело.

When they said Chris was the winner of *Star Voice*, I was surprised. *Коли сказали, що Кріс став переможцем "Зіркового голосу", я була здивована/був здивований.*

I didn't have time to read the book, **so** I watched the film instead. У мене не було часу читати книжку, тому я переглянув (-ла) фільм.

TRIP ACTIVITIES

canoeing /kəˈnuɪŋ/ веслування на каное cooking on a fire /ˈkʊkɪŋ ɒn ə faɪə/ приготування їжі на вогні

dancing at a disco /dɑːnsɪŋ ət ə ˈdɪskəʊ/ танці на дискотеці

going on a nature walk /ˈgəʊɪŋ ɒn ə ˈneɪtʃə wɔːk/ прогулянка на природі

going round a museum /ˈgəʊɪŋ raʊnd ə mjuːˈziːəm/ *відвідування музею*

going to an amusement park /ˈgəʊɪŋ tə ən əˈmjuːzmənt paːk/ відвідування парку розваг sailing /ˈseɪlɪŋ/ вітрильний спорт visiting a farm /ˈvɪzɪtɪŋ ə faːm/ відвідування ферми

visiting an aquarium /ˈvɪzɪtɪŋ ən əˈkweəriəm/ океанарію

watching a show /wɒtʃɪŋ ə ʃəʊ/ перегляд шоу

SCHOOL COLLOCATIONS

do an exercise /duː ən 'eksəsaɪz/ виконувати вправу

do a project /duː ə ˈprɒdʒekt/ працювати над проєктом

do a test /duː ə test/ виконувати тест do homework /duː ˈhəʊmwɜːk/ виконувати домашні завдання

fail a test /feɪl ə test/ "провалити" тест get marks /get maːks/ отримувати оцінки give a lesson /gɪv ə 'lesən/ проводити урок/ заняття

pass a test /paɪs ə test/ ycniшно скласти тест study from a textbook /'stʌdi frəm ə 'tekstbok/ навчатися за книгою

take notes /teɪk nəʊts/ робити нотатки, занотовувати

UNIT 20

FAMILY

aunt /αːnt/ mimκα

beautiful /ˈbjuːtɪfəl/ гарний (-а), красивий (-а)

blonde /blond/ білявий (-a)

cousin /ˈkʌzən/ двоюрідний брат/двоюрідна сестра

dark /daːk/ темний (-a)

fair /feə/ світлий (-а)

good-looking /ˌgʊdˈlʊkɪŋ/ привабливий (-а), гарний (-а)

grandchild /ˈgrændtʃaɪld/ онук, онука granddaughter /ˈgrændˌdɔːtə/ онука grandfather /ˈgrændˌfɑːðə/ дідусь grandmother /ˈqrændˌmʌðə/ бабуся

grandparent /ˈgrændˌpeərənt/ бабуся або дідусь

grandson /ˈgrændsʌn/ *онук* **nephew** /ˈnefjuː/ *племінник*

niece /niɪs/ племінниця

old /əʊld/ *cmapuй* (-а), літній (-я)

pretty /ˈprɪti/ гарненький (-a), вродливий (-a)

short /ʃɔːt/ низький (-a) на зріст

slim /slɪm/ стрункий (-a)

tall /tɔːl/ високий (-a) на зріст

uncle /ˈʌŋkl/ дядько

young /jʌŋ/ молодий (-а)

ADVERBS OF DEGREE

certainly /ˈsɜːtənli/ точно
nearly /ˈnɪəli/ приблизно
probably /ˈprɒbəbli/ ймовірно
quite /kwaɪt/ досить
really /ˈrɪəli/ дійсно

WITH A TEACHER

STARTER UNIT

BE

Positive	Negative
I'm (am) you/we/they're (are) he/she/it's (is)	I'm (am) not you/we/they aren't (are not) he/she/it isn't (is not)
Questions	Short answers
Am I? Are you/we/they? Is he/she/it?	Yes, I am. No, I'm not. Yes, you/we/they are. No, you/we/they aren't. Yes, he/she/it is. No, he/she/it isn't.

• We use **be** for people and things to describe them, say how old they are and where they are. I'm John. I'm tall. I'm 14. I'm in the classroom. My bag is under my desk. It's blue and white.

There is | There are

	Singular	Plural
Positive	there's	there are
Negative	there isn't	there aren't
Questions	Is there?	Are there?
Short	Yes, there is .	Yes, there are .
answers	No, there isn't .	No, there aren't.

- We use *there is / there are* to say that something exists (or doesn't exist). There's a rubber in my pencil case, but there aren't any pencils.
- We use *there is* with singular and uncountable
 - Is there a window near your desk? There's water on the table.
- We use *there are* with plural countable nouns. Are there any pens on the table? Yes, there are.

Practice

- 1 Complete the questions with Is there or Are there. Then write answers.
 - **0** Are there any shelves in your classroom? (✓) Yes, there are.
 - **1** a green pencil on the floor? (✓) 2 _____ any maps on the walls? (X) _____
 - 3 ____ any cinemas in your town? (✓)

HAVE GOT

Positive

I/you/we/they've (have) got he/she/it's (has) got

Negative

I/you/we/they haven't (have not) got he/she/it hasn't (has not) got

Questions

Have I/you/we/they **got** ...? **Has** he/she/it **got** ...?

Short answers

Yes, I/you/we/they have. No, I/you/we/they haven't.

Yes, he/she/it has. No, he/she/it hasn't.

• We use *have got* to talk about our family, our hair or eyes and our possessions.

I've got a brother. He's got blue eyes. My sister's got a new phone. It's great!

Practice

- Complete the sentences with the correct form of have got.
 - **0** I've got a new green bike.
 - **1** My friends _____(X) pets at home.
 - **2** We a new English teacher. ()
 - **3** My dad (X) a car. He a bike.
 - 4 you a computer?' 'Yes, I .

WITH A TEACHER

CAN

Positive	I/you/he/she/it/we/they can
Negative	I/you/he/she/it/we/they can't (cannot)
Questions	Can I/you/he/she/it/we/they?

We use can to talk about ability.
 I can play football, but I can't play tennis.

Practice

3 Write four sentences about the things you *can* and *can't* do.

I can't speak French, but I can speak English.

PRESENT SIMPLE

Positive	I/You/We/They play volleyball. He/She/It goes running.
Negative	I/You/We/They don't paint pictures. He/She/It doesn't write poems.
Questions	Do I/you/we/they sit near the window? Does he/she/it live near here?
Short answers	Yes, I/you/we/they do. No, I/you/we/they don't. Yes, he/she/it does. No, he/she/it doesn't.

We use the **present simple** to talk about things we do often or every day.

I **play** football after school every day. He **doesn't go** skating in the summer.

UNIT 1

ADVERBS OF FREQUENCY

- We use the present simple to talk about things we do often or every day.
 - 100% I always play table tennis in the summer.
 I usually go sailing with my dad.
 - I often do athletics with my friends.
 I'm sometimes late for school.

0% I'm never unhappy.

- We use the present simple with adverbs of frequency to say how often we do things.
 How often do you go snowboarding?
 We sometimes go snowboarding in the winter.
- With the verb be, we put the adverb after the verb and before the adjective.
 Are you sometimes tired after school?
 Yes, I'm often tired. / No, I'm not often tired.
- With other verbs in the present simple, we put the adverb before the main verb.
 Do you often play hockey at school?
 Yes, I often play hockey. / No, I don't often play hockey.
- Remember, we use *never* with positive verbs.
 I never go snowboarding. (not I don't never go...)

Practice

an exam.

1 Complete the sentences with the present simple form of the verbs in the box.

	•	not go watch	not play	play	
1	I	basketba	all in a tean	n.	
2	My tea	cher	sailing wh	nen the weather	
	is bad.	•			
3	My bro	other	TV after o	dinner every day	•
4		your mun	nru	nning before	
	work?				
5	My frie	ends and I	rugk	y at	
	the we	ekend. We	prefer foot	ball.	
6	My bes	st friend alv	ways	hard before	

- 2 Rewrite the sentences with the adverb of frequency in brackets in the correct place.
 - **0** I'm late for school. (always) I'm always late for school.
 - 1 We play badminton. (never)
 - 2 My dad doesn't go running. (often)
 - **3** My friends and I go cycling. (sometimes)
 - **4** We aren't bored in our sports lesson. (usually)
 - **5** Are you tired in the morning? (often)
- Put the words in order to make questions.
 Then write answers that are true for you.
 - O play / you / table tennis / how often / do /? How often do you play table tennis? I sometimes play table tennis.
 - 1 you and your friends / go / often / sailing /
 do / ?
 - 2 you / sometimes / bored / are / at home / ?
 - 3 dinner / how often / cook / you / do /?
 - 4 your best friend / how often / watch / does / TV /?
 - 5 sometimes / do / you / go / alone / running / ?

UNIT 2 PRESENT CONTINUOUS AND PRESENT SIMPLE



Present continuous

Positive	I'm (am) waking up. You/We/They're (are) getting dressed. He/She/It's (is) eating breakfast.
Negative	I'm (am) not brushing my hair. You/We/They aren't (are not) going to school. (or You/We/ They're not going to school.) He/She/It isn't (is not) helping. (or He/She/ It's not helping.)
Questions	Am I eating lunch? Are you/we/they making breakfast? Is he/she/it drinking hot chocolate?
Short answers	Yes, I am. No, I'm not. Yes, you/we/they are. No, you/we/they aren't. (or you/we/they're not.) Yes, he/she/it is. No, he/she/it isn't. (or he/she/it's not.)

WITH A TEACHER

SPELLING: -ING FORM

Present continuous	
most verbs add -ing	go → go ing brush → brush ing eat → eat ing
verbs ending in -e: remove -e and add -ing	wake → wak ing have → hav ing
verbs ending in -ie: change the -ie to -y and add -ing	lie → l ying
one-syllable verbs ending in a consonant + a vowel + a consonant (except w, x or y): double the consonant and add -ing	get dressed → ge tting dressed shop → sho pping
two-syllable verbs ending in a stressed vowel + a consonant: double the consonant and add -ing	begin → begi nning (but open → ope ning)
In British English, we double the final <i>l</i> in <i>travel</i> .	travel → travelling (American English: travel → traveling)

We use:

- the present simple to talk about things we do often or every day. We often use it with frequency adverbs such as often, usually always and never.
 We often eat salad in the summer.
- the present continuous to talk about things we're doing now or at the moment. We often use it with words such as now, at the moment and today.
 I'm preparing my school bag at the moment.

Practice

- 1 Write complete sentences in the present continuous.
 - **0** My brother / make sandwiches at the moment. My brother's making sandwiches at the moment.
 - 1 We / serve dinner now.
 - 2 I / not going to school this morning.
 - 3 What / you make?
 - 4 My friends / not go cycling at the moment.
 - 5 your best friend / sit next to you?
- 2 Choose the correct words to complete the sentences.
 - 1 We never eat / 're never eating dinner at a restaurant.
 - **2** I go / 'm going swimming after school every day.
 - **3** Shh! My baby brother sleeps / 's sleeping at the moment.
 - **4** What do you usually have / are you usually having for breakfast?
 - **5** Are you watch / watching TV now? No, I'm not / it isn't.
 - **6** My mum *doesn't work / isn't working* today. She's on holiday.
 - **7** We always go / are always going to school by bus.

1 For breakfast, I often	4 l'm	
	and shoes today.	
2 My friends and I sometimes	5 On Friday afternoon, I usually	
after school. 3 At the moment, my best friend	6 I	
	V 1	now.
UNIT 3 LIKE, DON'T LIKE, HATE, LOVE + -I	ING	
After <i>like</i> , <i>don't like</i> , <i>hate</i> and <i>love</i> , we use the <i>-ing</i> form	n.	
My sister loves listening to rap.		
I really love playing the drums.		
↑ I love listening to the piano.		
I like listening to rock music.		
↓ I quite like playing the guitar.		
I don't like listening to jazz.		
A hate listening to the violin.		
• We use <i>like</i> , <i>don't like</i> , <i>hate</i> and <i>love</i> to talk about th	e things we like or don't like doing.	
I love playing the piano.		
My friends don't like going to concerts.	aka data akhtu aa	
We can use <i>really</i> to say how much we like, love or h We also say was write with like.	ate doing things.	
We also can use <i>quite</i> with <i>like</i> .	in a to ware	
I really love listening to music, but I really hate listeni		
I quite like playing the keyboard. (not I quite love or I	quite nate)	
>>> SEE GRAMMAR REFERENCE, UNIT 2, SPELLING: -IN	G FORM, PAGE 136	
Practice		
1 Complete the table. Tick (✔) the correct rules and	write the -ina form	
of the yerks in the last solumn		

verb	only add -ing	remove -e and add -ing	double the consonant and add -ing	-ing form
dance		✓		dancing
get up				
have				
make				
open				
play				
shop				
sit				
swim				
watch				

WITH A TEACHER

2	Complete the sentences with the -ing form of
	the verbs in brackets.

1	My sister really loves	(play) the guitar.
2	My grandparents like	(live) in a big city.
3	My dad loves (d	rive).
4	I quite like(go) :	snowboarding with
	my family.	
5	My friends and I hate	(wear) a school
	uniform.	
6	We don't like(ge	et up) early.

3 Write sentences that are true for you with like, don't like, hate, love and the words in brackets.

my friends.

1	(go cycling)
	I really love going cycling with
2	(listen to rock music)
3	(study for exams)
4	(have pizza for dinner)
5	(swim in the sea)

UNIT 4

PAST SIMPLE OF BE

Positive	I/He/She/It was at home yesterday. You/We/They were at school at ten o'clock.
Negative	I/He/She/It wasn't (was not) five years old in 2010. You/We/They weren't in the park yesterday.
Questions	Where was I/he/she/it at six o'clock? Who were you/we/they with yesterday? Was I/he/she/it late? Were you/we/they happy?
Short answers	Yes, I/he/she/it was. No, I/he/she/it wasn't (was not). Yes, you/we/they were. No, you/we/they weren't (were not).

Was/were are the past forms of be. We use was/were to describe people and things in the past.

My grandmother was tall and she was very beautiful.

The earrings were fantastic. They were round.

We also use *was/were* or were/weren't to say where people or things were or weren't in the past.

We weren't at school yesterday. It was a holiday. The new T-shirt wasn't in her bedroom.

We start sentences with *was/weren't* to make questions.

Was it a good party? Weren't your friends with you?

We can use **was/weren't** in short answers without the noun.

Yes, it was. No, they weren't.

Practice

2

3

1	Complete the sentences with was(n't) or
	were(n't).

0 I <u>was</u> very surprised.
1 My friends interested in my new phone.
2 My dad (not) in the office at 11 o'clock.
3 We (not) happy. Our dog
missing.
4 Youvery tired yesterday.
5 I (not) hungry, but I very thirsty.
Put the words in order to make questions. Then
write the short answer.
0 bored / you / were / ? (✓)
Were you bored? Yes, I was.
1 your / tall / teacher / was / first / ? (✔)
2 shoes / were / his / broken / ? (🗸)
you / and / friends / your / cold / were / ? (X)
4 mobile / bag / was / in / your / your / ? (X)
5 lake / were / the / we / near / ? (🗸)
Write complete questions with was or were. Then write answers that are true for you.
0 Where / you / yesterday / at 6 p.m.?
Where were you yesterday at 6 p.m.?
I was at home.
1 you / late / for school on Monday?

2 your friends / tired / at 9 a.m. this morning?

3 When / your best friend / born?

4 What day / it / yesterday?

5 this exercise / difficult?



I/You/He/She/It/We/They **climbed** a mountain. I/You/He/She/It/We/They **recorded** an album.

- We use the past simple to talk about things that happened in the past.
 Leonardo da Vinci painted the Mona Lisa. We visited The Prado Museum in Madrid.
- With regular verbs, the past simple verb ends in
 -ed. (See Spelling below.)
 climb → climbed, change → changed,
 carry → carried

Spelling: regular verbs

most verbs: add -ed	play → play ed
verbs that end in -e: add -d	change → change d
verbs that end in consonant + -y: change -y to -i and add -ed	carry → carr ied
one-syllable verbs ending in a consonant + a vowel + a consonant (except w, x or y): double the consonant and add -ed	stop → sto pped
two-syllable verbs ending in a stressed vowel + a consonant: double the final consonant and add -ed	prefer → prefe rred
In British English, we double the final <i>l</i> .	travel → travelled (American English: travel → traveled)

WITH A TEACHER

Practice

1 Complete the table with the past simple form of the verbs in the box.

cross die enjoy plan practise shop stay study try walk

	change →	-	 -
crossed			

2 Complete the sentences with the past simple form of the verbs in the box.

listen

play

l	try \	watch
	1 My frien	ndsfootball yesterday.
2	2	TV last night.
	3 We	to music in class.
4	4 My mun	na mountain at the

- weekend.My family _____ Chinese food last week.
- 6 I _____ my homework quickly.

finish

UNIT 6

climb

PAST SIMPLE: NEGATIVES AND QUESTIONS

SEE GRAMMAR REFERENCE, UNIT 5, PAST SIMPLE: REGULAR VERBS, PAGE 139

Negative	I/You/He/She/It/We/They didn't (did not) finish.
Questions	Where did I/you/he/she/it/we/they cook ? Did I/you/he/she/it/we/they work
	in a shop?
Short answers	Yes, I/you/he/she/it/we/they did . No, I/you/he/she/it/we/they didn't .

 We use the past simple negative to talk about things that didn't happen in the past.
 The café didn't open at eight o'clock.

We didn't watch a film in class.

- We use past simple questions to ask about things that happened in the past.
 What time did he finish work?
 Did you listen to music last night?
- We use short answers to answer simple Yes / No questions.
 Yes, I did.

Practice

- 1 Complete the sentences with the past simple negative form of the underlined verbs.
 - **0** My dad <u>played</u> tennis. He <u>didn't play</u> volleyball.
 - **1** We <u>cooked</u> fish. We ____ meat.
 - 2 In the school holidays, my brother <u>worked</u> in a factory. He _____ in a shop.
 - 3 I <u>used</u> my mobile to send a message. I _____ the computer.
 - **4** My friends <u>climbed</u> a tree. They _____ a mountain.
 - 5 I <u>opened</u> the window. I _____ the door.
- Write true sentences about what you and the people you know didn't do yesterday. Use the words in brackets and the past simple negative form of the verbs.
 - **0** (I / watch)

I didn't watch a film on TV yesterday.

- 1 (my mum / listen)
- 2 (my classmates / walk)
- **3** (I / study)
- 4 (my friends and I / play)
- 5 (this class / start)

3	Write complete questions in the past simple. Then write short answers.				
	0	<u>Did</u> you <u>cook</u> dinner yesterday? No, I didn't.			
	1	your sister (help) you with your homework?			
	2	Yes,your friends (finish) all the			
	_	biscuits? Yes,			
		this class (start) at 10 a.m.? No, you (enjoy) the party?			
		Yes, it(rain) yesterday?			
4	_	No, ut the words in order to make questions. Then			
4	write answers that are true for you.				
	0 you / walk / this / did / school / to / morning / Did you walk to school this morning?				
		Yes, I did.			
1 start / what / you / did / time / school /?					
	2	use / did / a / you / computer / last night / ?			
	3	study / yesterday / you / did / what / ?			
	4	visit / country / holiday / you / did / another / on / ?			
	5	when / you / finish / Unit 5 / did /?			



- SEE GRAMMAR REFERENCE, UNIT 5, PAST SIMPLE: REGULAR VERBS, PAGE 139
- SEE GRAMMAR REFERENCE, UNIT 6, PAST SIMPLE: QUESTIONS AND NEGATIVES, **PAGE 140**

Positive	I/You/He/She/It/We/They swam in the sea every day.
Negative	I/You/He/She/It/We/They didn't go to Italy on holiday.
Questions	What did I/you/he/she/it/we/ they eat? Did I/you/he/she/it/we/they have a good time?
Short answers	Yes, I/you/he/she/it/we/they did. No, I/you/he/she/it/we/they didn't.

- Remember, we use the **past simple** to talk about things that happened or didn't happen in the past.
- With regular verbs, the past simple verb ends in $want \rightarrow wanted$, $decide \rightarrow decided$, $travel \rightarrow$ trave**lled**
- With irregular verbs, the past simple doesn't end in -ed. (See irregular verb list page 158) $buy \rightarrow bought$, $come \rightarrow came$, $take \rightarrow took$

WITH A TEACHER

Practice

1 Complete the table with the missing words.

Infinitive	Past simple	Infinitive	Past simple
eat	° ate	arrive	6
1	went	7	carried
ride	2	enjoy	8
3	saw	9	lived
swim	4	stop	10
5	took	11	watched

- **7** Read the sentences and <u>underline</u> the irregular past simple form of the verbs. Then write the infinitive of the verbs.
 - 0 I swam in the sea every day. swim
 - 1 We went sightseeing in the morning.
 - 2 We had a great time on holiday.
 - 3 I rode an elephant in India.
 - 4 My friends ate pizza last night.
 - **5** My parents bought me a present.
- **?** Complete the sentences with the past simple form of the verbs in the box.

buy	can	get up	give	ride
see				

1	Our teache	rus a lot of homework
2	We	our bikes to the beach.

3 I a ticket at the station.

4 My dad ____ at six o'clock this morning.

5 I my best friend with her mum.

6 I _____ read and write when I was five.

Complete the conversation with the past simple form of the verbs in brackets.

Alice: How owas (be) your holiday? **Jack:** Great! I really 1_____(enjoy) it!

Alice: ² you (go) camping?

Jack: No, we ³_____(stay) in a hotel.

Alice: What ⁴ you (do) every day?

Jack: In the mor	ning, we ⁵		(swim) in
the sea. The	e beach 6	(Ł	oe) very
near. In the	afternoor	ı, we ⁷	(visit)
different pla	aces.		
Alice: Cool! When	re ⁸	you	(eat)?
Jack: We 9	(have) b	reakfast	and dinner
in the hotel			
I 10(t	ake) a lot	of photo	os.
Alice: Can I see t	hem?		
Jack: Yes, of cou	rse.		

SOMEONE, ANYONE, ETC.

	Person	Thing	Place
every	everyone	everything	everywhere
some-	someone	something	somewhere
any-	anyone	anything	anywhere
no-	no one	nothing	nowhere

• We normally use everyone, everything, etc. and someone, something, etc. in positive sentences.

Everyone is at the party. There's **something** to drink on the table.

• We use *anyone*, *anything*, etc. and *no one*, nothing, etc. in negative sentences and questions.

I haven't got **anywhere** to sit. Is **no one** in the classroom?

- We use **no one**, **nothing** and **nowhere** in sentences with a positive verb. We use anyone, anything and anywhere in sentences with a negative verb.
- Negative verbs with anyone, anything etc. mean the same as positive verbs with no one, nothing, etc.

I haven't got anything to do. I've got **nothing** to do. There isn't **anyone** at home. There's **no one** at home.

• No one, nothing, etc. mean not anyone, not anything, etc. so we don't use a negative verb with these words.

I've got **nothing** to drink. (not I haven't got nothing ...) There's **nowhere** to sit. (**not** There isn't nowhere ...)

Practice

- 1 Choose the correct words to complete the sentences.
 - 1 I'm bored. I haven't got anyone / anything / anywhere to do.
 - 2 I went to the new shop in the town, but I bought no one / nothing / nowhere.
 - 3 Do you have everyone / everything / everywhere in your bag?
 - 4 Are you busy? I'm looking for someone / something / somewhere to walk home with me.
 - **5** Where are your friends? There's *no one* / nothing / nowhere in the classroom.
 - 6 They decided to go someone / something / somewhere near a beach for their holiday.
- 2 Complete the sentences with every-, some-, any- or no-.
 - **0** Your room's very tidy. There's nothing on the floor.
 - 1 I'm leaving because there isn't where for me to sit.
 - 2 There isn't _____ one in my class who speaks German.
 - one in my school studies English.
 - **4** Was there _____ thing good on TV last night?
 - **5** My favourite place is _____ where I can play football with my friends.
- Complete the conversations with the words in the box.

anywhere anything everyone no one nothing someone something somewhere

O Anna: Are you hungry?

No, I ate something a few minutes Matt:

ago.

1 Charlie	:What's that nois	e? I think there's	
	outside t	the window.	
Jon:	No, it's the trees. There's		
	there.		
2 Lizzie:	Did you go	special yesterday?	
Martha	Yes, we went	near the lake and	
	we had a picnic.		
3 Paul:	Are you doing	, Jack?	
Jack:	No, Why	<i>ı</i> ?	
4 Greg:	Have you got dri	inks for the party?	
Alberto	Yes, I bought so	me colalikes	
	cola.		

UNIT 9

PRONOUNS AND DETERMINERS

	Determiner	Pronoun
I	It's my jumper.	It's mine.
you	It's your cap.	It's yours.
he	It's his jacket.	It's his.
she	It's her swimming	It's hers.
	costume.	
it	It's its shoe.	_
we	They're our clothes.	They're ours.
you	They're your socks.	They're yours.
they	They're their trousers.	They're theirs.

• We use the determiners my, your, his, etc. with nouns to talk about our possessions.

That's **my** tie. *Is this your scarf?*

• We use the pronouns mine, yours, his, etc. so we don't need to repeat the noun.

Is this your scarf? Yes, it's mine. (not Yes, it's my scarf.)

Are these your trainers? Yes, they're ours.

(not Yes, they're our trainers.)

- Mine is always singular. Who do these trainers belong to? They're mine. (not mines)
- There is no pronoun form for its.

WITH A TEACHER

Practice

determiner

(my, your, his, etc.).

Johnny Depp.	
2 One of my uncles lives in New York name is David.	
3 That isn't my parents' car car is blue	ž.
4 'Is this Maria's?' 'No,jacket is red.'	
5 We haven't got a big dogdog is vergently small.	/
6 Can I borrowrubber, please? I haven got one.	ı't
2 Choose the correct words.	
1 You haven't got John's cap. His / Hers is blace	:k.
2 I haven't got a pencil. Can I borrow mine / yours?	
3 Are these your books? No, they aren't yours	/
mine.	
They belong to Harry and Nick.	
4 Ana's looking for her shoes. Are these hers /	
theirs?	
5 You're wearing Nick's jumper. Where's <i>his / yours</i> ?	
6 Shall we buy a new tent? <i>Ours / Its</i> is very ol	d.
3 Complete the conversation with the words	
in the box.	
his mine my our theirs	
your yours yours	
Steve: I tidied the house this morning. All	
clothes were everywhere. Are	
these shorts ² ?	
Laura: No, they aren't. They're Dan's.	
Steve: And these green socks? Are they ³	·····-
TOO /	
too? Laura: No, they're ⁴	

1 Complete the sentences with the correct

Steve: RI	gnt. I like 🗓	socks, Laura!
Laura:	6	grandma gave them to me!
Steve: W	hose blue j	umper is this?
Laura:	It's 7	! You've got a blue jumper
ha	ven't you!	
Steve: Yo	u're right!	Dan and Lucy have got red
tro	ousers. Are	these 8?
Laura:	Yes, they	are.
· · · · · · · · · · · · · · · · · · ·	SOME	ANV ALOTOE A EEW

	Countable	Uncountable
Questions	Are there any shops near your house?	Have you got any money?
Positive	There are some shops over there.	There's some money on the table.
Negative	There aren't any large shops near my house.	I haven't got any money in my purse.
a lot of	My sister's got a lot of earrings.	My mum's got a lot of jewellery.
a few / a bit of	There are a few books on the table.	There's a bit of make-up in the bathroom.

 Countable nouns are nouns for things that we can count. We can use a/an, the or a number before them and they can be used in both the singular and the plural.

I bought a leather wallet and two caps in the new shop.

Uncountable nouns are nouns for things that we can't count. We can't use a/an or a number before them and we can't use them in the plural.
 My cousin bought some jewellery and some make-up. (not a jewellery, a make-up)

Practice

1 Complete the table with the words in the box.

biscuit	cheese	earring	egg
jacket	jewellery	juice	
make-up	milk	money	photo
purse	T-shirt	wallet	

Countable	Uncountable
biscuit	cheese

1 I didn't buy a new wallet because I didn't have

2	Complete the	sentences	with	some	or	any
---	--------------	-----------	------	------	----	-----

	•			
	money.			
2	There are	new stud	dents in my o	lass.
3	Were there	blue T-	shirts in the	shop?
4	Let's go shopping	g. I want t	o buy	new
	clothes.			
5	That shop hasn't	got	bread.	
6	Did you eat	cake o	n your birtho	lay?

3 Complete the sentences with *a lot of*, *a few* or *a bit of*.

0	O Sally's got a bit of jewellery but not mu	ıch.
1	1 We've got biscuits. There are th	iree
	packets here and four packets on that	shelf.
2	2 We did well in our test and our teacher	only
	gave ushomework – just one e	xercise.
3	3 I've got good friends – Anna, Ka	aren and
	Rachel.	
4	4 We made sandwiches, pizza, a salad ar	nd
	cakes. There wasfood at my pa	rty!
5	5 The trip is for three days. You only nee	d

4 Choose the correct words to complete the conversation.

James: Did you buy ¹a / any clothes in the sales?

pairs of socks, not 12 pairs!

Holly: Yes, I bought ² any / some sunglasses, ³ a / some baseball cap and ⁴ a few / a bit of make-up.

James: Really! You bought a 5lot / few of things. I only bought 6a / some wallet.

UNIT 11 AS ... AS

When we compare two things:

• we can use *as* + adjective + *as* to say the things are the same.

In my school, pizza is **as popular as** burgers. (**not** as popular than ...)

 we can use not as + adjective + as to say two things are different.

Chocolate cake isn't as healthy as fruit salad.

• The form of the adjective doesn't change with as + adjective + as.

A burger isn't as **big** as a pizza. (**not** as bigger as ...)

1	C	omplete the sentences with as as.
	0	I'm short, but my sister is very short. I'm not as short as my sister
	1	The Burger Bar is popular. The Pizza Restaurant is popular too. The Burger Bar is
	2	Ireland is wet. Scotland is wet too. Ireland is
	3	Lemonade is sweet, but cola is really sweet. Lemonade isn't
	4	Your shorts are quite dirty, but your T-shirt is very dirty. Your shorts aren't
	5	My mum's pizza is good. The pizza at Harry's Café is good too. My mum's pizza is

WITH A TEACHER

COMPARATIVE ADJECTIVES

Adjective	Comparative	
One sy	/llable	
$slow \rightarrow$	slower	
Two syllables wit	Two syllables with consonant + -y	
healthy →	healthier	
Two syllabl	les or more	
beautiful →	more beautiful	
Irreg	gular	
good →	better	
bad →	worse	
far →	farther/further	

- We use comparative adjectives to compare two things (see Spelling).
 - Water is usually **cheaper** than cola.
- We usually use than after comparative adjectives.
 Vegetables are healthier than biscuits.

Spelling

- One-syllable adjectives:
 - mostly add -er.
 small → smaller, cheap → cheaper
 - One-syllable adjectives ending in -e, add -r.
 nice → nicer, late → later
 - One-syllable adjectives ending in consonant + vowel + consonant (except w, x or y), double the consonant and add -er.
 big → bigger, fat → fatter
- Two-syllable adjectives ending in consonant + -y change the -y to -i and add -er.
 busy → busier, happy → happier
- Two or more syllables add more.
 expensive → more expensive

2		omplete the sorm of the ad			•	arative
	1	My maths tea		(y	oung) th	nan my
	2	geography to I think playir than watchir	ng footb	all is	(inte	resting)
	3	Exercise 2 is		(easy) tha	n Exerci	se 3.
		My house is yours.				
	5	A mango is	(I	oig) than a	a strawb	erry.
3		rite completo orm of the ad				parative
		expensive	fast	good	hot	
	0	The blue T-sh The red T-sh blue T-shirt	irt is <u>mo</u>		ive than	the
	1	It's 2 hours b by bus. The train is	y train.	It's 2 houi		
	2	It's 25°C in Lo		•		stanbul.
	3	The pizza wa bad. The pizza wa				very

SUPERLATIVE ADJECTIVES

SEE GRAMMAR REFERENCE, UNIT 11, **COMPARATIVE ADJECTIVES, PAGE 145**

Adjective	Superlative	
One sy	/llable	
young →	the youngest	
Two syllables with consonant + -y		
heavy →	the heaviest	
Two syllabl	les or more	
famous →	the most famous	
Irreg	gular	
J	the best	
bad →	the worst	
far →	the farthest /	
	furthest	

- We use superlative adjectives to compare one thing with two or more other things. The Hopper computer is one of the fastest in the world.
- We use *the* before the superlative adjective. This is **the** smallest smartphone anywhere in the world.
- We usually use *in* to talk about a place with the superlative adjective. This is **the most expensive** laptop **in** the world / in my city / in my town, etc. (not of the world)

Spelling

SEE GRAMMAR REFERENCE, UNIT 11, COMPARATIVE ADJECTIVES, SPELLING, **PAGE 146**

The spelling rules for superlative and comparative adjectives are the same.

- One-syllable adjectives:
 - mostly add -est. $small \rightarrow smallest$, $cheap \rightarrow cheapest$
 - One-syllable adjectives ending in -e, add -st. $nice \rightarrow nicest$, $late \rightarrow latest$

- One-syllable adjectives ending in consonant + vowel + consonant (except w, x or y), double the consonant and add -est. $big \rightarrow biggest$, $fat \rightarrow fattest$
- Two-syllable adjectives ending in consonant + -y change the -y to -i and add -est. busy → busiest, happy → happiest
- Adjectives of two or more syllables add most. expensive → most expensive

Pr	actice		
1	Write the compa the adjectives.	arative and superl	ative forms of
2	2 large3 thinComplete the se	4 friendly	superlative
	 2 Cristiano Rona football player 3 You can eat in Ray's Burge 4 Mrs Peters is my school. 5 My house has my street. 	got (friendly) te	(famous) ers in my town eacher in arden in
3	0 The supermark	using superlative ket / busy shop / r cet is the busiest sh person / our scho	my town nop in my town
	2 The Dnipro / lo 3 Salad / health	ong river / in Ukrai y food / this café	ne
	4 I / bad singer /	my class	
	5 My brother / g	ood player / his te	am

WITH A TEACHER

4 Choose the correct words to complete the sentences.

- 1 I think history is *more / the most* interesting than science.
- **2** Travelling by plane is *faster / the fastest* than travelling by bus.
- **3** Oranges are *healthier* / *the healthiest* food in the cupboard.
- **4** Jonny bought *better / the best* smartphone in the shop.
- **5** A printer is *more / the most* expensive than a mouse.
- **6** The Torre de Cristal is *taller / the tallest* building in Spain.

UNIT 13

SHOULD / SHOULDN'T

Positive

I/You/He/She/It/We/They **should go** to bed earlier.

Negative

I/You/He/She/It/We/They shouldn't (should not) play tennis.

Questions

What **should** I/you/he/she/it/we/they **do**? **Should** I/you/he/she/it/we/they stop doing sports?

Short answer

Yes, I/you/he/she/it/we/they **should**. No, I/you/he/she/it/we/they **shouldn't**.

- We use should and shouldn't to give advice.
 I've got a headache. You should call the doctor.
 You shouldn't listen to loud music.
- We use should to say something is a good idea.
 My hand hurts. You should go to the doctor.
- We use **shouldn't** to say something is a **bad idea**. I feel sick. You **shouldn't eat** anything.

• After *should* and *shouldn't*, we use the infinitive of the verb without *to*.

My leg hurts. You should **rest** and you shouldn't **walk**. (**not** you should to rest ... you shouldn't to walk)

Practice

	actice
1	Complete the sentences with should or shouldn't.
	1 John's got a temperature. He go to school.
	2 I hurt my foot. The doctor says I play football for three weeks.
	3 My best friend didn't pass the exam. His teacher thinks he study harder.
	4 Did you say your back hurts? You go swimming. It's very good for you.
	5 My sister lost her smartphone yesterday. I think she talk to the police.
	6 To enter a race, you do exercise the day before the race.
2	Write complete sentences with <i>should</i> or <i>shouldn't</i> and the words in the box.
	do sport and exercise drink a lot of cola and lemonade

lf	you want to keep fit and healthy,
0	you should do sport and exercise.
1	
2	
3	
4	

eat a lot of sweets and chocolate

eat healthy food

watch a lot of TV

sleep well

3	Write complete questions with <i>should</i> . Then write short answers.				
	I / do the race? (✔) Should I do the race? Yes, you should.				
	my brother / buy a fast car? (X)				
	my friends / go to bed earlier? (✔)				
	we / have a party? (X)				
	I / stay at home? (X)				
4	Read the examples and write some advice with should or shouldn't.				
	I don't feel well. What should I do? You should go to bed and lie down.				
	It's my mum's birthday next week. What should I buy her?				
	2 I've got an exam tomorrow. Should I study all night?				

3 I want to visit another country. Where should I go?	ť
4 My brother wants to do a new sport. Which one should he do?	
5 I want to make some new friends. Should I join a club?	

UNIT 14

PREPOSITIONS

We can use **prepositions** to say where things are.

A river goes through the town.

Three bridges go across the river.

The post office is **next to** the train station.

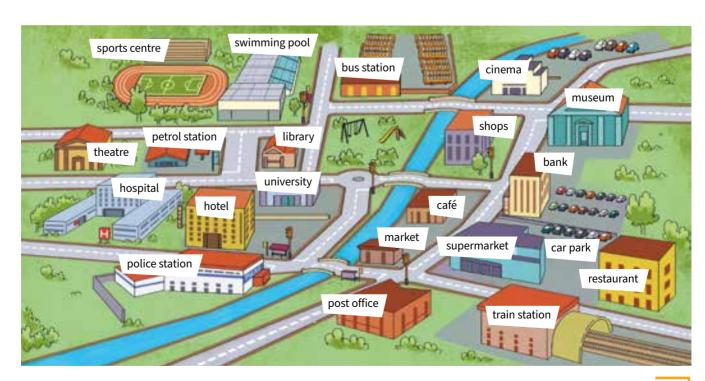
The train station is **beside** the post office.

The car park is **in front of** the supermarket.

The petrol station is **opposite** the library.

The restaurant is **near** the train station.

The hospital is **outside** the town.



WITH A TEACHER

Practice

- 1 Look at the map of the town. Choose the correct words to complete the sentences.
 - 1 The swimming pool is near / across the bus station.
 - 2 To get to the train station, walk across / through the bridge.
 - **3** The university is opposite / next to the library.
 - **4** The petrol station is beside / near the university.
 - **5** The cinema is *opposite / next to* the river.
 - **6** There's a car park in front of / through the supermarket.
- 2 Look at the map again and complete the sentences with the words in the box. Use each word once only.

across	near	next to	opposite
outside	throu	gh	
) A river go	oc throu	ah tho tow	.

- **0** A river goes through the town.
- 1 the town, there's a hospital.
- 2 Drive _____ the bridge and there's a cinema on your left.
- 3 There's a roundabout the middle bridge.
- **4** The park is _____ the police station.
- **5** The market is the hotel.
- **Read the questions and write true sentences** about your town.
 - **0** Where's your school? It's near my house, opposite the park.
 - 1 Is the hospital outside your town?
 - 2 What's your favourite shop? Where is it?
 - 3 Does a river go through your town?

- 4 How often do you walk across a bridge?
- 5 Is there a museum in your town? Where is it?

PAST CONTINUOUS

Positive	I/He/She/It was eating dinner. You/We/They were playing football.
Negative	I/He/She/It wasn't (was not) sleeping. You/We/They weren't (were not) helping.
Questions	What was I/he/she/it doing at 8 a.m.? What were you/we/they watching on TV? Was I/he/she/it playing computer games? Were you/we/they listening to music?
Short answers	Yes, I/he/she/it was. No, he/she/it wasn't. Yes, you/we/they were. No, you/we/they weren't.

We use the **past continuous** to talk about activities happening at a moment in the past. I was watching TV, my parents were working and my brother was playing football yesterday afternoon.



SEE GRAMMAR REFERENCE, UNIT 2, SPELLING:

-ING FORM, PAGE 136

1	Choose the correct words to complete
	the sentences.

- 1 At 6 p.m., I was doing / were doing my homework.
- 2 My dad was cooking / were cooking our dinner.
- 3 Yesterday afternoon, we wasn't playing / weren't playing tennis.
- 4 Yesterday afternoon, you wasn't wearing / weren't wearing your new cap.
- 5 My friends wasn't having / weren't having lunch at 1 p.m.
- 6 We was climbing / were climbing a tree on Saturday morning.
- 2 Complete the paragraph with the past continuous form of the verbs in the box.

cry	listen	ma	ı <mark>ke</mark> ı	not sleep	
not wa	itch	rain	read	sit	surf

This morning, my dad °was making breakfast.					
The baby was hungry and he	¹ My big				
sister was in her bedroom. Sh	sister was in her bedroom. She ² ; she				
³ a magazine. My mum	a magazine. My mum and my older				
brother ⁴ the internet. My little sister					
⁵ in her favourite chair	, but she ⁶				
TV. My younger brother ⁷ to loud music.					
There were clouds in the sky and it 8					
I decided to stay at home.					

3 Write complete questions in the past continuous. Then write short answers.

At 10 a.m. yesterday, **0** it / snow? (**X**) Was it snowing? No it wasn't. 1 your friends / ride their bikes? (✓) 2 you / shop with your friends? (✓) 3 your mum / work? (X)

4	I / have a shower? (X)
5	you and your friends / swim in the lake? (🗸)
	ut the words in order to make questions. hen write answers that are true for you.
0	yesterday at 11 a.m. / you / were / sleeping / ? Were you sleeping yesterday at 11 a.m.? No, I wasn't. I was studying at school.
1	were / doing / you / at 8 a.m. this morning / what /?
2	blue socks / you / were / wearing / yesterday / ?
3	after school yesterday / watching / a film / were / you and your friends / ?
4	raining / was / it / yesterday evening / ?
5	on Saturday morning / what / your friends / doing / were / ?

WITH A TEACHER

UNIT 16

PAST SIMPLE AND PAST CONTINUOUS

- SEE GRAMMAR REFERENCE, UNITS 5-7, PAST SIMPLE, PAGES 139-142
- SEE GRAMMAR REFERENCE, UNIT 15, PAST CONTINUOUS, PAGE 150
- We use the past continuous to describe
 activities happening at a particular moment in
 the past. Sometimes these activities happen
 at the same time. We don't use the past
 continuous to talk about the beginning or
 the end of an activity.
 John was looking at the elephants and his sister
- We use the past simple when one complete action follows another.
 I woke up and I went downstairs.

was buying an ice cream.

 We often use the past simple and past continuous together to say that one action interrupts another.

A elephant was eating some fruit when the boy fell.

when and while

We use *when* and *while* to connect two activities. When we use the **past simple** and **past continuous** together, we often use:

when before the past simple.
 The boy was looking at the elephants
 when he fell.
 Or

When the boy fell, he was looking at the elephants.

while before the past continuous.
 The boy fell while he was looking at the elephants.
 Or
 While the boy was looking at the elephants.

While the boy was looking at the elephants, he fell.

- 1 Choose the correct words to complete the sentences.
 - 1 When the teacher *came / was coming* into the classroom, we *played / were playing* cards.
 - 2 She didn't call / wasn't calling me when she heard / was hearing a strange noise.
 - **3** While I *got off / was getting off* the bus, it *started / was starting* to rain.
 - **4** John *arrived | was arriving* while my sister *made | was making* breakfast.
 - **5** My brother *climb | was climbing* a tree when he *fell | was falling*.
 - **6** I didn't meet / wasn't meeting my teacher while we shopped / were shopping.
- 2 Complete the sentences with when or while.
 1 I was giving food to my rabbit ______ you phoned me.
 2 We found some money ______ we were playing football outside.
 3 I wasn't doing anything _____ you turned on the light.
 4 ______ you sent me the message, I was doing an exam.
 5 My mum was watching the monkeys _____ someone stole her purse.
 6 ______ my friends were snowboarding, they saw a famous musician.
- 3 Complete the sentences with one verb in the past simple and one verb in the past continuous.

1	My teacher		(travel) by boat wh	en she
	(fe	el) sick.		
2	When the r	nusic	(start), I	(not
	talk) to my	friends.		
3	While I	(carı	ry) the plates, I	(fall)
4	We	(run) in	the park when we	
	(see) some	ducks.		

	5	while i	(do) my homework, my
		phone	(ring).
	6	We	(not visit) the British Museum
		while we	(stay) in London.
4	C	omplete th	e sentences so they are true
	fc	or you. Use	the past simple or the past
	C	ontinuous.	
	0	When I wo	ke up yesterday,
		it was raini	ing.
	1	When I got	to school, my friends
	2	The teache	er came into the classroom while
	3	When I arri	ved home, I
	4	While I was	s doing my homework,



FUTURE WITH GOING TO

• We form the *going to* future with *be* + *going to* + infinitive without to.

Positive	I'm (am) going to phone our friends. You/We/They're (are) going to invite all our family. He/She/It's (is) going to watch the animals.
Negative	I'm (am) not going to do any homework. You/We/They aren't (are not) going to buy pizza. He/She/It isn't (is not) going to win the prize.
Questions	Who am I going to see? What are you/we/they going to do later? Where is he/she/it going to go? Am I going to have fun? Are you/we/they going to phone me later? Is he/she/it going to tell Mum and Dad?
Short answers	Yes, I am. No, I'm not. Yes, you/we/they are. No, you/ we/they aren't. Yes, he/she/it is. No, he/she/it isn't.

• We use the *going to* future to talk about our future plans.

I'm going to watch the concert this evening. We aren't going to study next weekend.

• We usually make our future plans before we use the 'going to' future.

Where are you going to go next summer? Mum bought the tickets last week. We're going to visit Paris and Berlin.

WITH A TEACHER

We often use future time phrases like this evening, tomorrow morning, next summer, when I'm 18, etc. with the going to future. I'm going to travel when I'm 18.
 My dad isn't going to drive us to school tomorrow morning.

Practice

Write complete sentences with the <i>going to</i> future form of the verbs.
0 I / buy / new trainers.
I'm going to buy new trainers.
1 We / not ride / our bikes to school
tomorrow.
2 My friends / watch / the talent show on TV.
3 My mum / not play / tennis later.
4 My dad / make / pizza.
5 My cousins / not visit / us next weekend.

future form of the verbs in the box.

buy fly not go not serve stay

2 Complete the paragraph with the *going to*

1	travel	watch	work					
Ne	Next summer, I o'm going to fly to Canada							
wi	th my f	amily. We ¹	wit	h our friends.				
I 2		a football s	hirt for my	friend Jack				
be	cause l	ne likes spo	rt. We 3	a football				
m	atch wi	th him. I lo	ve travellin	ıg. When I'm				
18	5, I ⁴	to unive	ersity. I ⁵	around				
th	e world	. ⁶	in a shop i	n different				
со	untries	but I 7	food in	a restaurant.				
Th	at's ha	rd work!						

3	future form of the verbs in brackets.					
	future form of the verbs in brackets.					
	1	What	you a	nd your i	friends	
		(watch) on	TV after	school t	today?	
	2	What	you	(w	vear) tomorrow	?
	3	you	r mum	(work) next	
		Saturday?				
	4	Who	you ar	nd your f	amily	
		(see) at the	weekei	nd?		
	5	you	r friend	S	(travel) to	
		another co	untry ne	ext sumn	ner?	
	6	you		(study)	in another tow	n
		when you'r	e 18?			
4	W	/rite true an	swers t	o the qu	estions in Ex. 3	3.
	0	We're going	to ride	our bike:	S	
	1					
	2					
	3					
	4					
	5					

and the second second the second second

UNIT 18

MAKING SUGGESTIONS

• A **suggestion** is a plan or an idea that you want someone to think about.

Why don't we go to the concert?

Shall we meet outside the cinema?

Why not ask your mum to drive us?

Let's go to a restaurant later.

- After Why don't we ..., Shall we ..., Why not ...
 and Let's ..., we use an infinitive without to.
 Shall we make a cake? (not Shall we to make...)
 Why don't we buy some lemonade?
 (not Why don't we to buy...)
- Why don't we ..., Shall we ... and Why not ...
 are questions so we use a question mark (?).
 Shall we meet at 8 p.m.?
 Why not go by bus?

- Let's ... is a sentence so we use a full stop (.). Let's go to the football match.
- When someone makes a suggestion, we often use words and phrases like Cool!, Sounds good!, You're right!, Good one! and Excellent idea! to answer.

Let's go swimming. Cool!

Practice

- 1 Choose the correct words to complete the suggestions.
 - 1 Let's use / to use that computer over there.
 - 2 Shall we / We shall include some cartoons in the magazine?
 - 3 Let's / Why not ask our teacher to help.
 - 4 Why not / Shall we play hockey?
 - 5 Let's / Why not write down our ideas first?
 - 6 Why don't we / Why we don't put a notice on the website?
- Write suggestions using Shall ..., Why don't we / Why not ... or Let's ... and the words in the box.

have listen ride read take watch

- **0** Why not listen to music?
- the film on TV.
- 2 we pizza for dinner?
- **3** our bikes to school tomorrow?
- 4 _____ the book before we see the film.
- 5 _____ we ____ some photos in the museum?
- **Read the sentences, then write a suggestion** using Shall ..., Why don't we / Why not ... or Let's ...
 - 1 It's my birthday tomorrow.
 - 2 We haven't got any homework to do today.
 - **3** The school holidays start next week.
 - **4** I'm bored and it's raining.

- 5 I'm hungry and there isn't anything to eat.
- 6 We have to do something for the school magazine.

HAVE TO | DON'T HAVE TO

Positive	I/You/We/They have to get up early. He/She/It has to eat later.
Negative	I/You/We/They don't have to go climbing. He/She/It doesn't have to wear a uniform.
Questions	What do I/you/we/they have to do now? What time does he/she/it have to get up? Do I/you/we/they have to bring snacks? Does he/she/it have to wear nice clothes?
Short answers	Yes, I/you/we/they do. No, I/you/we/they don't. Yes, he/she/it does. No, he/she/it doesn't.

- We use have to to say something is necessary. I can't go out. I have to help my mum. We have to be at school at 8 a.m. for the school trip.
- We use don't have to to say something is not necessary.

It's Saturday. You don't have to get up early. (But you can if you want.)

My cousins don't have to wear a uniform at their school.

have to means you have no choice. You can't say 'no'!

don't have to means you can do something if you want.

WITH A TEACHER

- 1 Choose the correct words to complete the sentences.
 - 1 You have to get fit / has to get fit to enter
 - **2** My school is opposite my house. I *don't have to go | doesn't have to go* by bus.
 - **3** We have to leave / has to leave our phones at home.
 - **4** You have to wear / has to wear trainers for a nature walk.
 - 5 My dad don't have to wear / doesn't have to wear a suit at work.
 - 6 You don't have to make / doesn't have to make breakfast. I can do it.
- **2** Complete the sentences with the correct form of *have to* and the verbs in the box.

	do stay	not bring tidy	not buy	not help
	-	morning, I <u>ha</u>		-
				lot in the fridge
		ends are luck		
3	8 We	a vocab	ulary test ev	ery week
	at sch	ool.		
4	₽ My bro	other is ill. He	ein b	ed today.
5	You	anythir	ng on the sch	ool trip. I've
	got a l	ot of food an	d drink.	
		mplete ques ort answers.	tions with <i>h</i>	ave to. Then
(you/s	study hard at	your school	? (✔)
	•	ı have to stud	•	
	Yes I d			
1	•	num / work fi um? (x)	ive days a we	eek at the

	2	you / turn off your smartphone at school? (✔)
	3	your dad / travel for his work? (X)
	4	we / do Exercise 5? (X)
	5	your friends / make their beds? (✔)
1	oi aı	omplete the questions with the correct form f have to and the verbs in brackets. Then write nswers that are true for you. Do you have to go (go) to bed early
	U	on Saturday night? No I don't.
	1	What time you (get up) on a school day?
	2	you (speak) English in your English class?
	3	How much homework you and your classmates (do) every day?
	4	What you (do) if you miss a class?
	5	you (buy) a ticket before you get on a bus in your town?

UNIT 20

ADVERBS OF MANNER

 We use adverbs of manner to say how we do something.

You have to speak **quietly** here. My sister can play the piano **beautifully**.

We make many adverbs of manner by adding

 ly to the adjective (see Spelling below).

 My little brother is noisy. He does everything

 noisily.

I'm very careful. I always do my homework carefully.

There are some irregular adverbs.
 good → well, fast → fast, hard → hard

Spelling: adverbs of manner

Most adverbs add -ly to the adjective.	quick → quick ly
For adjectives ending in - <i>l</i> , we double the <i>l</i> and add - <i>y</i> in the adverb form.	beautifu l → beautifu lly
For adjectives ending in a consonant + -y, we remove the -y and add -ily.	ea sy → eas ily

Practice

1 Write the adverb form of the adjectives.

0	slow	slowly
1	careful	
2	good	
3	happy	
4	quiet	
5	wonderful	
6	heavy	
7	hard	
8	bad	
9	angry	
10	fast	
11	noisy	

2	Complete the sentences with the adverb form
	of the adjectives in the box. Use each word
	once only.

bad	careful	good	hard	loud
quick				

- **0** I can't hear you. The band is playing very loudly.
- 1 If you want to pass the exam, you have to study _____.
- 2 My brother won the race because he ran very .

3 Please don't ask me to draw a picture. I draw

- 4 Listen ! I'm going to repeat these
- instructions.
- **5** Let's have dinner at your house. Your dad cooks really _____.
- 3 Complete the questions with the adverb form of the adjectives in brackets. Then write answers that are true for you.
 - **0** Which famous musicians sing <u>beautifully</u> (beautiful)?

I think Taylor Swift sings beautifully.

- 1 How many languages can you speak ______(good)?
- 2 How often do you do your homework ______(slow) and _____ (careful)?
- 3 Do you eat _____(quick)?
- **4** How far is your school from your house? Can you walk there _____ (easy)?
- **5** Do you play in a sports team? Does it play _____(bad) or _____(good)?

LIST OF IRREGULAR VERBS

Infinitive	Past simple	Infinitive	Past simple
be	was, were	leave	left
become	became	lend	lent
begin	began	lie	lay
break	broke	lose	lost
bring	brought	make	made
build	built	mean	meant
burn	burned/burnt	meet	met
buy	bought	pay	paid
catch	caught	put	put
choose	chose	read	read
come	came	ride	rode
cost	cost	ring	rang
cut	cut	run	ran
do	did	say	said
draw	drew	see	saw
dream	dreamed/	sell	sold
	dreamt	send	sent
drink	drank	show	showed
drive	drove	shut	shut
eat	ate	sing	sang
fall	fell	sit	sat
feel	felt	sleep	slept
find	found	speak	spoke
fly	flew	spell	spelled/spelt
forget	forgot	spend	spent
get	got	stand	stood
give	gave	steal	stole
go	went	swim	swam
grow	grew	take	took
have	had	teach	taught
hear	heard	tell	told
hit	hit	think	thought
hold	held	throw	threw
hurt	hurt	understand	understood
keep	kept	wake	woke
know	knew	wear	wore
learn	learned/	win	won
	learnt	write	wrote

Acknowledgements

The authors would like to thank all the editors who worked on the project for their hard work.

The authors and publishers are grateful to the following for reviewing the material during the writing process:

Argentina: Diana Ogando; Italy: Clare Beddows; Mexico: Neil Crawford; Spain: Michael Epps, Estefanía Avilés; Turkey: Arzu Arslan

The authors and publishers acknowledge the following sources of copyright material and are grateful for the permissions granted. While every effort has been made, it has not always been possible to identify the sources of all the material used, or to trace all copyright holders. If any omissions are brought to our notice, we will be happy to include the appropriate acknowledgements on reprinting and in the next update to the digital edition, as applicable.

Key: U = Unit, LS = Life Skills, SU = Starter Unit, C = Culture, R = Review, EA = Extra Activites

Text

C1: IPC for the text about International Paralympic Committee (IPC), www.paralympic.org. Copyright © IPC. Reproduced with kind permission of International Paralympic Committee (IPC); U6: Daniel Seddiqui for the adapted text from 'Living the Map, 50 jobs in 50 States'. Copyright © www.livingthemap.com. Reproduced with permission; U10: Mr. Cory for the text about Mr. Cory's Cookies website, www.mrcoryscookies.com/about_us. Copyright © Mr. Cory. Reproduced with kind permission of Lisa Howard; Bella Tipping for the text about Bella Tipping. Copyright © Bella Tipping. Reproduced with permission of Bernadette Tipping; LS4: Mikaila Ulmer for the text about Mikaila Ulmer. Copyright © Mikaila Ulmer. Reproduced with kind permission of D'Andra Ulmer.

Photography

The following images are sourced from Getty Images.

SU: aldomurillo/iStock/Getty Images Plus; scanrail/iStock/Getty Images Plus; U1: SolStock/E+; Martin Ruegner/Photodisc; Matt Roberts/Getty Images Sport; Victor Fraile/Getty Images Sport; Jules Frazier/Photodisc; MileA/iStock/Getty Images Plus; bjeayes/iStock/ Getty Images Plus; Luhuanfeng/iStock/Getty Images Plus; WesAbrams/iStock/Getty Images Plus; U2: KatarzynaBialasiewicz/ iStock/Getty Images Plus: DeanDrobot/iStock/Getty Images Plus: Elvinagraph/iStock/Getty Images Plus; DeanDrobot/iStock/Getty Images Plus; Elvinagraph/iStock/Getty Images Plus; Sirinapa Wannapat/EyeEm; imagewerks; kupicoo/E+; Tadej Trstenjak/EyeEm; eclipse images/E+; Purestock; fizkes/iStock/Getty Images Plus; Tetra Images; Maskot; Sung Yoon Jo/iStock/Getty Images Plus; The Catcher Photography/Moment Open; Russell Monk/Stone; Image Source; nemchinowa/iStock/Getty Images Plus; AlexSava/E+; anna1311/ iStock/Getty Images Plus; Sveta615/iStock/Getty Images Plus; Maren Caruso/Photodisc; Wuka/E+; Photographer Nick Measures/ MomentLjupco/iStock/Getty Images Plus; kaanates/iStock/Getty Images Plus; chengyuzheng/iStock/Getty Images Plus; Qpicimages/ iStock/Getty Images Plus; nortongo/iStock/Getty Images Plus; rozmarina/iStock/Getty Images Plus; Science Photo Library; subjug/ iStock/Getty Images Plus; popovaphoto/iStock/Getty Images Plus; chictype/iStock/Getty Images Plus; Ute Grabowsky/Photothek; JGI/ Jamie Grill/Blend Images; Tetra Images; Maskot; zirconicusso/iStock/ Getty Images Plus; ozgurdonmaz/iStock/Getty Images Plus; 10255185_880/iStock/Getty Images Plus; Raphael Dias/Getty Images Sport; Jamie McDonald/Getty Images Sport; kimberrywood/ DigitalVision Vectors; U3: Francesco Prandoni\Archivio Francesco Prandoni\Mondadori Portfolio; Artyom Geodakyan/TASS; Photodisc/ Stockbyte; Jack Vartoogian/Archive Photos; Jim Chapin/AFP; PeopleImages/DigitalVision; albert mollon/Moment; Dave Simpson/ WireImage; Kevin Mazur/WireImage; Robert Daly/OJO Images; Marie-Reine Mattera/Photononstop; U4: Robert Daly/Caiaimage; Maurizio Borsari; Joe McBride/The Image Bank; Jutta Klee/The Image Ban; Images Bazaar; Echo/Juice Images; Pingebat/iStock/Getty Images Plus; Peathegee Inc/Blend Images; Gary Parravani/Total 911 Magazine/Future; AlenaPaulus/E+; PJPhoto69/iStock/Getty Images Plus; Mordolff/E+; calvindexter/DigitalVision Vectors; LS1:

PeopleImages/E+; Maskot; JGI/Jamie Grill/Blend Images; alexsl/ iStock/Getty Images Plus; R1: NosUA/iStock/Getty Images Plus; Stockbyte; Roger T. Schmidt/Photographer's Choice; Jules Frazier/ Photodisc; Roman Samokhin/iStock/Getty Images Plus; maxoidos/ iStock/Getty Images Plus: Stefanie Grewel/Cultura: BG017/Bauer-Griffin/GC Images; RubberBall Productions/Brand X Pictures; BpeFoto/Boldrini/ActionPlus/Corbis; WesAbrams/iStock/Getty Images Plus; U5: Lipnitzki/Roger Viollet; Gilles Petard/Redferns; Apic/ RETIRED/Hulton Archive; Bettmann; Sovfoto/Universal Images Group; John van Hasselt/Corbis Historical; Bettmann; Underwood Archives/ Archive Photos; Tom Dulat/Getty Images Sport; Dan Kitwood/Getty Images Entertainment; Tetra Images; johnkellerman/iStock/Getty Images Plus; Imagno/Hulton Fine Art Collection; Print Collector/Hulton Archive; Steven Errico/DigitalVision; U6: Petek ARICI/E+; Jetta Productions/Dana Neely; Mikael Vaisanen/Corbis; Dougal Waters/ DigitalVision; DreamPictures/Blend Images: Jetta Productions/Blend Images; Bob Thomas/The Image Bank; Klaus Vedfelt/Taxi; nimis69/ iStock/Getty Images Plus; Dougal Waters/DigitalVision; Jetta Productions/Blend Images: Artsiom/iStock/Getty Images Plus; Westend61: CliqueImages/The Image Bank: Indeed: sturti/E+: C2: Tagstock1/iStock/Getty Images Plus; Image Source/DigitalVision; Kiatanan Sugsompian/Moment; mikespics/iStock/Getty Images Plus; zTONY/iStock/Getty Images Plus; Tony Hutchings/Photographer's Choice; U7: gbh007/iStock/Getty Images Plus; Symphonie Ltd/Cultura; Hervé Bois/EyeEm; Steve Smith/Blend Images; bjdlzx/iStock/Getty Images Plus; Image Source; Stuart Black/robertharding; Johner Images; asiseeit/E+; Massimo Borchi/Atlantide Phototravel/ Photolibrary; Frederic J. Brown/AFP; Justin Tallis/AFP; Mark Leary/ Taxi; Bet_Noire/iStock/Getty Images Plus; adventtr/E+; fotog; mladn61/ E+; Tom Paiva Photography/Blend Images; Dan Callister/Newsmakers/ Hulton Archive; Greg Kelner/EyeEm; Nalinratana Phiyanalinmat/ EyeEm; Take A Pix Media/Blend Images; Charles Bowman/ Photolibrary; Tim Hall/Photodisc; calvindexter/DigitalVision Vectors; powerofforever/iStock/Getty Images Plus; silkwayrain/iStock/Getty Images Plus; Maremagnum/Photolibrary; sharply_done/E+; LifeJourneys/E+; tupungato/iStock Editorial/Getty Images Plus; U8: Hero Images; Stockbyte; Yastrebinsky/iStock/Getty Images Plus; Elenathewise/iStock/Getty Images Plus; Firmafotografen/iStock/Getty Images Plus; MiguelMalo/iStock/Getty Images Plus; rzelich/iStock/ Getty Images Plus; mactrunk/iStock/Getty Images Plus; Serg Velusceac/iStock/Getty Images Plus; Matthew Ward/Dorling Kindersley; Juha Lehto/EyeEm; drbimages/iStock/Getty Images Plus; Oleh_Slobodeniuk/E+; Image Source/Photodisc; Shestock/Blend Images; Andersen Ross/Blend Images; Juanmonino/iStock/Getty Images Plus; lubilub/iStock/Getty Images Plus; Emmanuel Faure/ DigitalVision; Michael Blau/EyeEm; Christian Nittinger/EyeEm; LS2: bubaone/DigitalVision Vectors: Fernando Trabanco Fotografía/ Moment; Evgenii_Bobrov/iStock/Getty Images Plus; JakeOlimb/ DigitalVision Vectors; didecs/iStock/Getty Images Plus; Michael Wildsmith/Photographer's Choice; George Doyle/Stockbyte; EugeneTomeev/iStock/Getty Images Plus: ML Harris/Photographer's Choice; drflet/E+; sirastock/iStock/Getty Images Plus; RyersonClark/ E+; Westend61; TadejZupancic/iStock/Getty Images Plu; Peter Muller/ The Image Bank: U9: Anastasia Archipova-Lineva/EveEm: Mika Mika/ Moment; Luca Carrotu/EyeEm; Radionphoto/iStock/Getty Images Plus; Photobalance/iStock/Getty Images Plus; Antagain/iStock/Getty Images Plus; subjug/iStock/Getty Images Plus; Christopher Murray/ EyeEm; Shana Novak/DigitalVision; Stockbyte; Dorling Kindersley; Michael Burrell/iStock/Getty Images Plus; Westend61; Plume Creative/ DigitalVision; Patrick Ryan/Stone; Robin Marchant/Getty Images Entertainment; Sajjad Hussain/AFP; Eye Ubiquitous/Universal Images Group; Skobrik/Moment; Pranee Chaiyadam/EyeEm; John Thurm/ EyeEm; Narin Chantham/EyeEm; jacus/iStock/Getty Images Plus; imagestock/E+; Richard Boll/Photographer's Choice; Yasser Chalid/ Moment; Juanmonino/E+; gbh007/iStock/Getty Images Plus; U10: Westend61; Adam Gault/OJO Images; DNY59/E+; KaraGrubis/iStock/ Getty Images Plus; Derek Croucher/Photographer's Choice; Ian Melding/EyeE; fotostorm/E+; PhotoAlto/Michele Constantini/PhotoAlto Agency RF Collections; Laurie Noble/The Image Bank; Image Source; Bloom; Productions/DigitalVision; Image Source/Photodisc; JackF/ iStock/Getty Images Plus; Kevin C Moore/Cultura; Paolo Paradiso/ iStock/Getty Images Plus; Mauro Rota/EyeEm; Glowimages; Tetra Images; Jon Boyes/Photographer's Choice RF; C3: Kim Steele/

Photodisc; Oxana Denezhkina/Moment Open; Juanmonino/iStock/ Getty Images Plus; Juanmonino/E+; clubfoto/iStock/Getty Images Plus; Matilde Gattoni/arabianEye; Indeed; U11: laperla_foto/iStock/ Getty Images Plus; rez-art/iStock/Getty Images Plus; Foodcollection RF: Daniel Gril: dlerick/iStock/Gettv Images Plus: Tetra Images: gbh007/iStock/Getty Images Plus; Westend61; Tetra Images; from_ my_point_of_view/iStock/Getty Images Plus; Lew Robertson/ Photolibrary; Hsu Shu Ting/EyeEm; karandaev/iStock/Getty Images Plus; kazoka30/iStock/Getty Images Plus; pagadesign/iStock/Getty Images Plus; Rob Lewine; Maica/E+; gawrav/E+; Torsakarin/iStock/ Getty Images Plus; Tigre M/EyeEm; dkaranouh/iStock/Getty Images Plus; p saranya/iStock/Getty Images Plus; danielvfung/iStock/Getty Images Plus; Natikka/iStock/Getty Images Plus; Ratchada Prakobdee/ EyeEm; Brian Stablyk/Photographer's Choice; Pinghung Chen/ EyeEm; simona flamigni/iStock/Getty Images Plus; Diego Lezama/ Lonely Planet Images; Education Images/Universal Images Group: Prakash Singh/AFP; batuhan toker/iStock/Getty Images Plus; goroken/ iStock/Getty Images Plus; iuliia_n/iStock/Getty Images Plus; Michal Fludra/NurPhoto; U12: minhee park/iStock/Getty Images Plus; vetkit/ iStock/Getty Images Plus: Popartic/iStock/Getty Images Plus: Image Source; Daniel Sambraus/EyeEm; amnachphoto/iStock/Getty Images Plus; Liam Bailey/Photographer's Choice; ET-ARTWORKS/iStock/ Getty Images Plus; hocus-focus/iStock Unrelease; luismmolina/E+; ipgfactory/iStock/Getty Images Plus; AleksVF/iStock/Getty Images Plus; Denisfilm/iStock/Getty Images Plus; Louisa Gouliamaki/AFP; PHOTOS.com/Getty Images Plus; Ann Ronan Pictures/Print Collector/ Hulton Archive; Science & Society Picture Library; Westend61; R3: filborg/iStock/Getty Images Plus; Ben-Schonewille/iStock/Getty Images Plus; U13: Fuse/Corbis; Ranta Images/iStock/Getty Images Plus; Tetra Images; Fgorgun/iStock/Getty Images Plus; Manuel-F-O/ iStock/Getty Images Plus; Daisy-Daisy/iStock/Getty Images Plus; GoodLifeStudio/iStock/Getty Images Plus; Peter Dazeley/ Photographer's Choice; Lucidio Studio Inc./Corbis; Scie alexsnce Photo Library; Echo/Juice Images; Pierre Verdy/AFP; Leon Neal/AFP; Jeff J Mitchell/Getty Images News; Yellow Dog Productions/The Image Bank; **U14**: Warwick Kent/Photolibrary; John Hamilton/EyeEm; AlbertPego/iStock Editorial/Getty Images Plus; C4: Jaume Bagés Ribera/EyeEm; claudiodivizia/iStock/Getty Images Plus; airn/iStock/ Getty Images Plus; BarrySeward/E+; Billy Currie Photography/Moment Open; zelikosantrac/iStock/Getty Images Plus; U15: Edwin Remsberg/ The Image Bank; VisitBritain/Lee Beel; Westend61; Melanie Hobson/ EyeEm; ColobusYeti/iStock/Getty Images Plus; Lucinda Lee/EyeEm; Walter Bibikow/Photolibrary; Martin Harvey/Corbis Documentary; kim McFadden/FOAP; RaptTV/Corbis Documentary; Yury Taranik/iStock/ Getty Images Plus; Killed Photo; Topical Press Agency/Hulton Archive; Matt84/E+; PeterHermesFurian/iStock/Getty Images Plus; flavijus/ iStock/Getty Images Plus; Peter Muller/Cultura; stephanie phillips/ iStock/Getty Images Plus; U16: Arnaud Lesne/EyeEm; Dan Kitwood/ Getty Images News; Alfred Schauhuber/imageBROKER; Szabo Ervin-Edward/EyeEm; Pal Teravagimov Photography/Moment; Riccardo Cioli/EveEm: Vicki Jauron, Babylon and Beyond Photography/Moment; Thomas Kitchin & Victoria Hurst/First Light; David C Stephens/Moment; Alexander W Helin/Moment; EddieHernandezPhotography/iStock/Getty Images Plus; hfrankWI/ iStock/Getty Images Plus; Geraldine Wilkins/Los Angeles Times; Markus Altmann/Corbis; Vincenzo Pinto/AFP; William Thomas Cain/ Getty Images News; LS4: Rosemary Calvert/Photographer's Choice RF; Peter Richardson/robertharding; Kwok Kwong Chao/EyeEm; Mike Windle/Getty Images Entertainment; BSIP/Universal Images Group; YinYang/iStock/Getty Images Plus; R4: YinYang/iStock/Getty Images Plus; U17: pbombaert/Moment; Chris Ryan/Stone; Chonlachai Panprommas/EyeEm; Peter Beavis/Stone; agrobacter/iStock/Getty Images Plus; colematt/iStock/Getty Images Plus; Cimmerian/E+; imaginima/iStock/Getty Images Plus; Yellow Dog Productions/The Image Bank; petdcat/iStock/Getty Images Plus; KatarzynaBialasiewicz/iStock/Getty Images Plus; Westend61; Juanmonino/iStock/Getty Images Plus; Dave J Hogan/Getty Images Entertainment; Tori Seubert/EyeEm; U18: Moodboard Stock Photography Ltd./Canopy; PeopleImages/E+; Azenith Umipig/EyeEm; Fuse/Corbis; Colin Anderson/Blend Images; Carol Yepes/Moment; Westend61; Sally Anscombe/Moment; Colin Anderson/Blend Images; MakiEni's photo/Moment; Mark Edward Atkinson/Blend Images; C5: stephanie phillips/iStock/Getty Images Plus; Indeed; Cultura RM

Exclusive/Zero Creatives; Barcroft Media, Sven Hagolani/Corbis; U19: Alistair Berg/DigitalVision; Monty Rakusen/Cultura; ymgerman/iStock Editorial/Getty Images Plus; PeopleImages/E+; Nne-Christine Poujoulat/AFP; Hero Images; Richard T. Nowitz/Corbis Documentary; kali9/E+: Michael Blann/Photodisc: Caiaimage/Robert Daly: Elliott Kaufman/Corbis; Anthony Weller/Corbis Documentary; Inti St Clair/ DigitalVision; Diana Healey/The Image Bank; Rob Lewine/Image Source; Uwe Krejci/DigitalVision; Dougal Waters/DigitalVision; H. Armstrong Roberts/ClassicStock/Archive Photos; U20: Pauline St. Denis; Ranta Images/iStock/Getty Images Plus; Betsie Van der Meer/ Stone; Hero Images; LS5: KidStock/Blend Images; Jose Luis Pelaez/ Photodisc; diego cervo/iStock/Getty Images Plus; EA: niolox/iStock/ Getty Images Plus; Kateryna Kyslyak/EyeEm; mukesh-kumar/iStock/ Getty Images Plus; Ryzhkov/iStock/Getty Images Plus; RichLegg/ iStock/Getty Images Plus; artlensfoto/iStock/Getty Images Plus; MichaelWende/iStock/Getty Images Plus.

The following photographs have been sourced from other library/sources.

SU: Tatiana Popova/Shutterstock; BlueOrange Studio/Shutterstock; CandyBox Images/Shutterstock; Jacek Chabraszewski/Shutterstock; Odua Images/Shutterstock; Ii jianbing/Shutterstock; Nejc Vesel/Shutterstock; picturepartners/Shutterstock; U1: Dinodia Photos/Alamy Stock Photo; Eduardo Rivero/Shutterstock; U2: Courtesy of International Paralympic Committee (IPC); U6: © Daniel Seddiqui/livingthemap.com; U9: Chris Howes/Wild Places Photography/Alamy Stock Photo; U10: Courtesy of Peter Ross; © Bella Tipping; LS4: Courtesy of Mikaila Ulmer; U18: Friday Barnes, Girl Detective © 2016 by R.A. Spratt and illustrated by Phil Gosier. Reprinted by permission of Roaring Brook Press, a division of Holtzbrinck Publishing Holdings Limited Partnership. All Rights Reserved; Courtesy of Penguin Random House LLC; U19: Mark Bassett/Alamy Stock Photo; Roger Bamber/Alamy Stock Photo.

Front cover photography by Hero Images.

Commissioned photography by Gareth Boden and Sergio Gosálvez.

Illustration

Lisa Beta (Illustrationweb) (Listening 1); Nigel Dobbyn, Dusan Lakicevic (Beehive illustration) (Speaking 2); Amerigo Pinelli (Advocate Art).

Audio

All audios are sourced from Getty Images.

Centric/SoundExpress; Toy Invention/SoundExpress; Robert Muhammad/SoundExpress; SJ Pettersson/SoundExpress; Mykola Odnorog/SoundExpress; aleksander shvarev/SoundExpress; Wordsmith/SoundExpress; Richard Neumann/SoundExpress.

URLS

The publisher has made every effort to ensure that the URLs for external websites referred to in this book are correct and active at the time of printing. However, the publisher takes no responsibility for the websites and can make no guarantees that sites will remain live or that their content is or will remain appropriate.

The publishers are grateful to the following contributors: cover design and design concept: restless; typesetting: emc design Ltd; audio recordings: produced by Leon Chambers and recorded at The SoundHouse Studios, London; Life Skills and Culture sections: Nina Lauder; Grammar reference section: Ellen Darling, Steve Marsland and Rebecca Raynes; project management: Louise Davoren

PREPARE 6 STUDENT'S BOOK

- Enjoy interactive, personalised lessons with themes and resources relevant to the New Ukrainian School concept
- Create confident English users with our enhanced vocabulary and grammar syllabus
- Inspire learners to expand their horizons and knowledge exploring Prepare's Life Skills and Culture sections
- Support and extend learning through the new collection of online resources

Аудіосупровід до підручника Ви знайдете за посиланням: publishing.linguist.ua/prepare6-sb-audio



Відеосупровід до підручника Ви знайдете за посиланням: publishing.linguist.ua/prepare6-sb-video





publishing.linguist.ua

Where your world grows

This book is part of a learning experience that could only come from Cambridge. It's shaped by unique insights from our extensive research reach their full potential.

Find out more at cambridge.org/english



